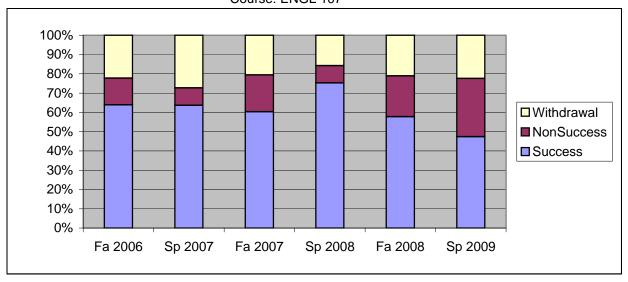
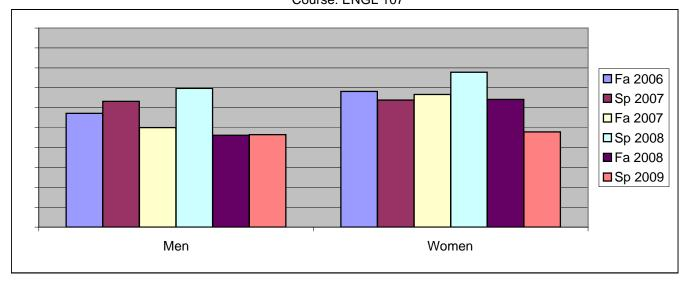
Chabot Success, Non-Success, and Withdrawal Rates By Semester Course: ENGL 107



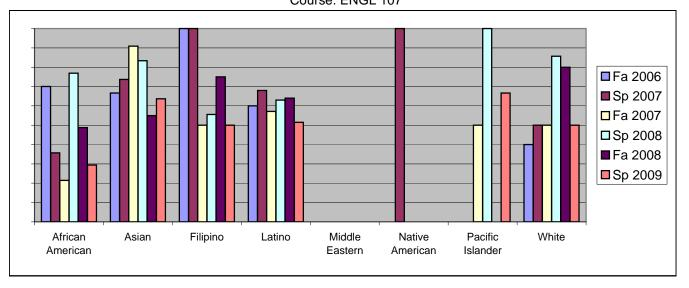
	Fa 2006	Sp 2007	Fa 2007	Sp 2008	Fa 2008	Sp 2009
Success	64%	64%	60%	75%	58%	47%
Non-Success	14%	9%	19%	9%	21%	30%
Withdrawal	22%	27%	21%	16%	21%	22%
Total Percent	100%	100%	100%	100%	100%	100%
Total Enrolled	36	77	68	89	109	76

Chabot Success Rates By Gender and Semester Course: ENGL 107



	Fa 2006	Sp 2007	Fa 2007	Sp 2008	Fa 2008	Sp 2009
Men		-		-		
Success	57%	63%	50%	70%	46%	46%
Non-Success	14%	0%	37%	6%	26%	32%
Withdrawal	29%	37%	13%	24%	28%	21%
Total Percent	100%	100%	100%	100%	100%	100%
Total Enrolled	14	19	30	33	39	28
Women						
Success	68%	64%	67%	78%	64%	48%
Non-Success	14%	12%	6%	11%	19%	30%
Withdrawal	18%	24%	28%	11%	16%	22%
Total Percent	100%	100%	100%	100%	100%	100%
Total Enrolled	22	58	36	54	67	46

Chabot Success Rates By Ethnicity and Semester Course: ENGL 107



		Fa 2006	Sp 2007	Fa 2007	Sp 2008	Fa 2008	Sp 2009
African A	merican						
	Success	70%	36%	21%	77%	49%	29%
	Non-Success	10%	7%	21%	8%	20%	35%
	Withdrawal	20%	57%	57%	15%	32%	35%
	Total Percent	100%	100%	100%	100%	100%	100%
	Total Enrolled	10	14	14	13	41	17
Asian							
	Success	67%	74%	91%	83%	55%	64%
	Non-Success	22%	5%	5%	4%	35%	9%
	Withdrawal	11%	21%	5%	13%	10%	27%
	Total Percent	100%	100%	100%	100%	100%	100%
	Total Enrolled	9	19	22	24	20	11
Filipino							
	Success	100%	100%	50%	56%	75%	50%
	Non-Success	0%	0%	50%	0%	0%	0%
	Withdrawal	0%	0%	0%	44%	25%	50%
	Total Percent	100%	100%	100%	100%	100%	100%
	Total Enrolled	4	8	2	9	8	2
Latino							
	Success	60%	68%	57%	63%	64%	52%
	Non-Success	0%	12%	29%	19%	24%	39%
	Withdrawal	40%	20%	14%	19%	12%	9%
	Total Percent	100%	100%	100%	100%	100%	100%
	Total Enrolled	5	25	14	27	25	33
Middle E	astern						
	Success	0%	0%	0%	0%	0%	0%
	Non-Success	0%	0%	0%	0%	0%	0%
	Withdrawal	0%	0%	0%	0%	0%	0%
	Total Percent	0%	0%	0%	0%	0%	0%
	Total Enrolled	0	0	0	0	0	0
Native A	merican						
	Success	0%	100%				
	Non-Success	100%	0%			0%	
	Withdrawal	0%	0%	0%	0%	0%	0%

	Total Percent	100%	100%	0%	0%	0%	0%	
	Total Enrolled	1	1	0	0	0	0	
Pacific Is	slander							
	Success	0%	0%	50%	100%	0%	67%	
	Non-Success	0%	0%	50%	0%	0%	33%	
	Withdrawal	0%	0%	0%	0%	0%	0%	
	Total Percent	0%	0%	100%	100%	0%	100%	
	Total Enrolled	0	0	2	3	0	3	
White								
	Success	40%	50%	50%	86%	80%	50%	
	Non-Success	20%	25%	30%	14%	10%	0%	
	Withdrawal	40%	25%	20%	0%	10%	50%	
	Total Percent	100%	100%	100%	100%	100%	100%	
	rotal Percent	10076	10070	10070	10070	10070	10070	