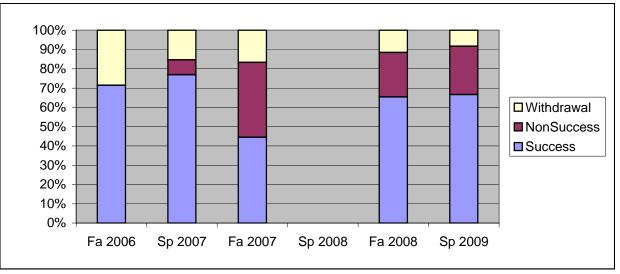
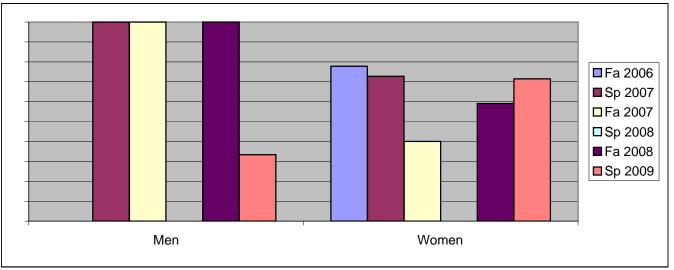
Chabot Success, Non-Success, and Withdrawal Rates By Semester Course: ENGL 32



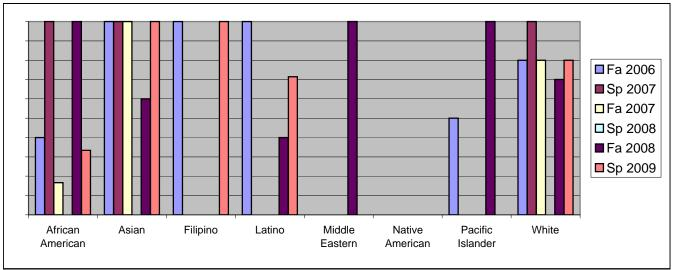
	Fa 2006	Sp 2007	Fa 2007	Sp 2008	Fa 2008	Sp 2009
Success	71%	77%	44%	0%	65%	67%
Non-Success	0%	8%	39%	0%	23%	25%
Withdrawal	29%	15%	17%	0%	12%	8%
Total Percent	100%	100%	100%	0%	100%	100%
Total Enrolled	21	13	18	0	26	24

Chabot Success Rates By Gender and Semester Course: ENGL 32



	Fa 2006	Sp 2007	Fa 2007	Sp 2008	Fa 2008	Sp 2009
Men		-		-		-
Success	0%	100%	100%	0%	100%	33%
Non-Success	0%	0%	0%	0%	0%	33%
Withdrawal	100%	0%	0%	0%	0%	33%
Total Percent	100%	100%	100%	0%	100%	100%
Total Enrolled	2	2	2	0	4	3
Women						
Success	78%	73%	40%	0%	59%	71%
Non-Success	0%	9%	40%	0%	27%	24%
Withdrawal	22%	18%	20%	0%	14%	5%
Total Percent	100%	100%	100%	0%	100%	100%
Total Enrolled	18	11	15	0	22	21

Chabot Success Rates By Ethnicity and Semester Course: ENGL 32



		Fa 2006	Sp 2007	Fa 2007	Sp 2008	Fa 2008	Sp 2009	
African American								
	Success	40%					33%	
	Non-Success	0%					67%	
	Withdrawal	60%					0%	
	Total Percent	100%					100%	
	Total Enrolled	5	4	6	0	1	3	
Asian								
	Success	100%	100%	100%	0%	60%	100%	
	Non-Success	0%					0%	
	Withdrawal	0%	0%	0%	0%	20%	0%	
	Total Percent	100%	100%	100%	0%	100%	100%	
	Total Enrolled	3	1	1	0	5	2	
Filipino								
	Success	100%	0%	0%	0%	0%	100%	
	Non-Success	0%	0%	100%	0%	0%	0%	
	Withdrawal	0%	100%	0%	0%	0%	0%	
	Total Percent	100%	100%	100%	0%	0%	100%	
	Total Enrolled	2	1	1	0	0	3	
Latino								
	Success	100%	0%	0%	0%	40%	71%	
	Non-Success	0%	0%	50%	0%	20%	14%	
	Withdrawal	0%	100%	50%	0%	40%	14%	
	Total Percent	100%	100%	100%	0%	100%	100%	
	Total Enrolled	1	1	2	0	5	7	
Middle Eastern								
	Success	0%	0%	0%	0%	100%	0%	
	Non-Success	0%	0%	0%	0%	0%	0%	
	Withdrawal	0%	0%	0%	0%	0%	0%	
	Total Percent	0%	0%	0%	0%	100%	0%	
	Total Enrolled	0	0	0	0	1	0	
Native American								
	Success	0%	0%	0%	0%	0%	0%	
	Non-Success	0%	0%	0%	0%	0%	0%	
	Withdrawal	0%	0%	0%	0%	0%	0%	

	Total Percent	0%	0%	0%	0%	0%	0%
	Total Enrolled	0	0	0	0	0	0
Pacific Is	slander						
	Success	50%	0%	0%	0%	100%	0%
	Non-Success	0%	0%	100%	0%	0%	0%
	Withdrawal	50%	0%	0%	0%	0%	0%
	Total Percent	100%	0%	100%	0%	100%	0%
	Total Enrolled	2	0	1	0	1	0
White							
	Success	80%	100%	80%	0%	70%	80%
	Non-Success	0%	0%	0%	0%	30%	20%
	Withdrawal	20%	0%	20%	0%	0%	0%
	Total Percent	100%	100%	100%	0%	100%	100%
	Total Enrolled	5	1	5	0	10	5