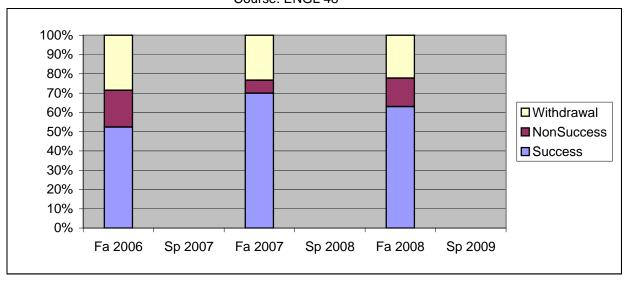
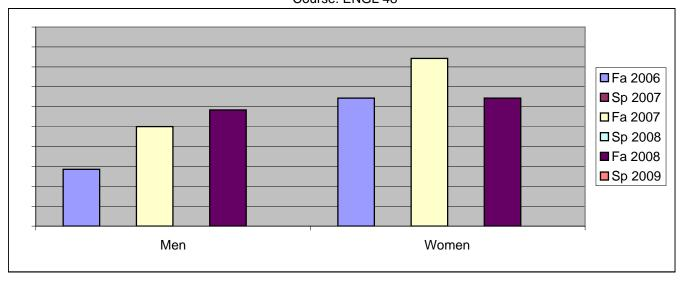
Chabot Success, Non-Success, and Withdrawal Rates By Semester Course: ENGL 48



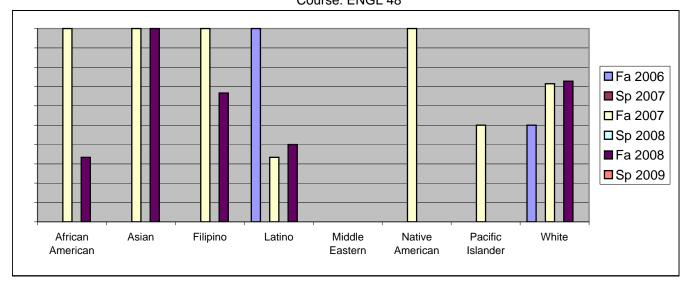
	Fa 2006	Sp 2007	Fa 2007	Sp 2008	Fa 2008	Sp 2009
Success	52%	0%	70%	0%	63%	0%
Non-Success	19%	0%	7%	0%	15%	0%
Withdrawal	29%	0%	23%	0%	22%	0%
Total Percent	100%	0%	100%	0%	100%	0%
Total Enrolled	21	0	30	0	27	0

Chabot Success Rates By Gender and Semester Course: ENGL 48



	Fa 2006	Sp 2007	Fa 2007	Sp 2008	Fa 2008	Sp 2009
Men		-		-		-
Success	29%	0%	50%	0%	58%	0%
Non-Success	43%	0%	20%	0%	17%	0%
Withdrawal	29%	0%	30%	0%	25%	0%
Total Percent	100%	0%	100%	0%	100%	0%
Total Enrolled	7	0	10	0	12	0
Women						
Success	64%	0%	84%	0%	64%	0%
Non-Success	7%	0%	0%	0%	14%	0%
Withdrawal	29%	0%	16%	0%	21%	0%
Total Percent	100%	0%	100%	0%	100%	0%
Total Enrolled	14	0	19	0	14	0

Chabot Success Rates By Ethnicity and Semester Course: ENGL 48



		Fa 2006	Sp 2007	Fa 2007	Sp 2008	Fa 2008	Sp 2009
African A	American						
	Success	0%					
	Non-Success	0%					
	Withdrawal	0%					
	Total Percent	0%					
	Total Enrolled	0	0	2	0	3	0
Asian							
	Success	0%					
	Non-Success	0%					
	Withdrawal	0%					
	Total Percent	0%					0%
	Total Enrolled	0	0	4	0	3	0
Filipino							
	Success	0%					
	Non-Success	0%				0%	0%
	Withdrawal	100%	0%	0%	0%	33%	0%
	Total Percent	100%	0%	100%	0%	100%	0%
	Total Enrolled	1	0	1	0	3	0
Latino							
	Success	100%	0%	33%	0%	40%	0%
	Non-Success	0%	0%	0%	0%	20%	0%
	Withdrawal	0%	0%	67%	0%	40%	0%
	Total Percent	100%	0%	100%	0%	100%	0%
	Total Enrolled	4	0	3	0	5	0
Middle E	astern						
	Success	0%	0%	0%	0%	0%	0%
	Non-Success	0%	0%	0%	0%	0%	0%
	Withdrawal	0%	0%	0%	0%	0%	0%
	Total Percent	0%	0%	0%	0%	0%	0%
	Total Enrolled	0	0	0	0	0	0
Native A	merican						
	Success	0%	0%	100%	0%	0%	0%
	Non-Success	0%	0%	0%	0%	0%	0%
	Withdrawal	0%	0%	0%	0%	0%	0%

	Total Percent	0%	0%	100%	0%	0%	0%	
	Total Enrolled	0	0	1	0	0	0	
Pacific Is	slander							
	Success	0%	0%	50%	0%	0%	0%	
	Non-Success	50%	0%	50%	0%	0%	0%	
	Withdrawal	50%	0%	0%	0%	0%	0%	
	Total Percent	100%	0%	100%	0%	0%	0%	
	Total Enrolled	2	0	2	0	0	0	
White								
	Success	50%	0%	71%	0%	73%	0%	
	Non-Success	30%	0%	7%	0%	9%	0%	
	Withdrawal	20%	0%	21%	0%	18%	0%	
	Total Percent	100%	0%	100%	0%	100%	0%	