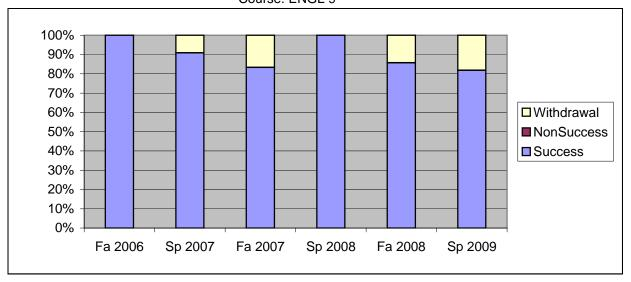
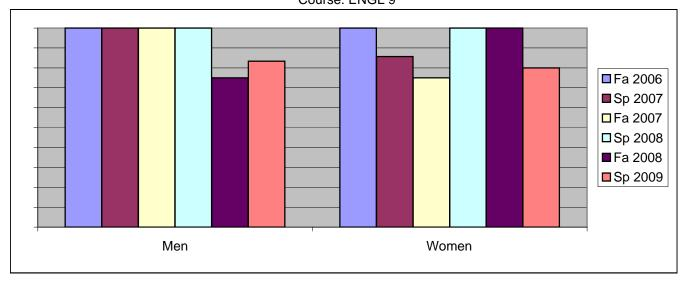
Chabot Success, Non-Success, and Withdrawal Rates By Semester Course: ENGL 9



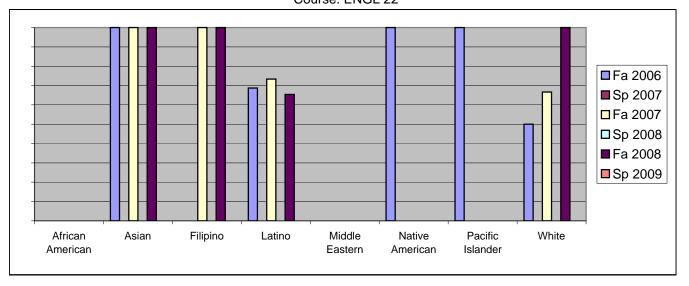
	Fa 2006	Sp 2007	Fa 2007	Sp 2008	Fa 2008	Sp 2009
Success	100%	91%	83%	100%	86%	82%
Non-Success	0%	0%	0%	0%	0%	0%
Withdrawal	0%	9%	17%	0%	14%	18%
Total Percent	100%	100%	100%	100%	100%	100%
Total Enrolled	12	11	6	7	7	11

Chabot Success Rates By Gender and Semester Course: ENGL 9



	Fa 2006	Sp 2007	Fa 2007	Sp 2008	Fa 2008	Sp 2009
Men						
Success	100%	100%	100%	100%	75%	83%
Non-Success	0%	0%	0%	0%	0%	0%
Withdrawal	0%	0%	0%	0%	25%	17%
Total Percent	100%	100%	100%	100%	100%	100%
Total Enrolled	5	4	2	5	4	6
Women						
Success	100%	86%	75%	100%	100%	80%
Non-Success	0%	0%	0%	0%	0%	0%
Withdrawal	0%	14%	25%	0%	0%	20%
Total Percent	100%	100%	100%	100%	100%	100%
Total Enrolled	7	7	4	2	3	5

Chabot Success Rates By Ethnicity and Semester Course: ENGL 22



		Fa 2006	Sp 2007	Fa 2007	Sp 2008	Fa 2008	Sp 2009		
African American									
	Success	0%	0%	0%	0%	0%	0%		
	Non-Success	0%	0%	0%	0%	0%	0%		
	Withdrawal	100%	0%	0%	0%	0%	0%		
	Total Percent	100%	0%	0%	0%	0%	0%		
	Total Enrolled	1	0	0	0	0	0		
Asian									
	Success	100%	0%	100%	0%	100%	0%		
	Non-Success	0%	0%	0%	0%	0%	0%		
	Withdrawal	0%	0%	0%	0%	0%	0%		
	Total Percent	100%	0%	100%	0%	100%	0%		
	Total Enrolled	1	0	1	0	2	0		
Filipino									
	Success	0%	0%	100%	0%	100%	0%		
	Non-Success	0%	0%	0%	0%	0%	0%		
	Withdrawal	0%	0%	0%	0%	0%	0%		
	Total Percent	0%	0%	100%	0%	100%	0%		
	Total Enrolled	0	0	1	0	1	0		
Latino									
	Success	69%	0%	73%	0%	65%	0%		
	Non-Success	19%	0%	0%	0%	12%	0%		
	Withdrawal	13%	0%	27%	0%	23%	0%		
	Total Percent	100%	0%	100%	0%	100%	0%		
	Total Enrolled	16	0	15	0	26	0		
Middle E	astern								
	Success	0%	0%		0%				
	Non-Success	0%	0%		0%				
	Withdrawal	0%	0%	0%	0%	0%	0%		
	Total Percent	0%	0%	0%	0%	0%	0%		
	Total Enrolled	0	0	0	0	0	0		
Native A									
	Success	100%	0%		0%				
	Non-Success	0%	0%		0%				
	Withdrawal	0%	0%	0%	0%	0%	0%		

	Total Percent	100%	0%	0%	0%	0%	0%
	Total Enrolled	2	0	0	0	0	0
Pacific Is	slander						
	Success	100%	0%	0%	0%	0%	0%
	Non-Success	0%	0%	0%	0%	0%	0%
	Withdrawal	0%	0%	100%	0%	0%	0%
	Total Percent	100%	0%	100%	0%	0%	0%
	Total Enrolled	1	0	1	0	0	0
White							
	Success	50%	0%	67%	0%	100%	0%
	Non-Success	50%	0%	0%	0%	0%	0%
	Withdrawal	0%	0%	33%	0%	0%	0%
	Total Percent	100%	0%	100%	0%	100%	0%
	Total Enrolled	2	0	6	0	3	0