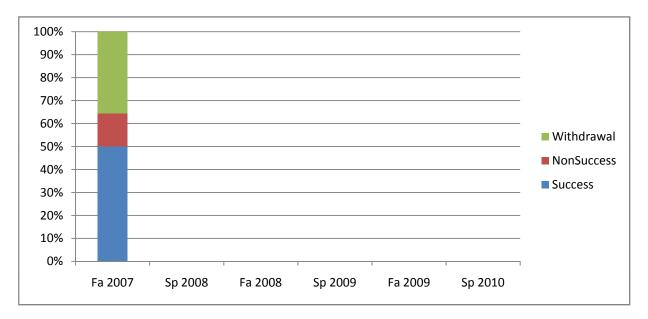
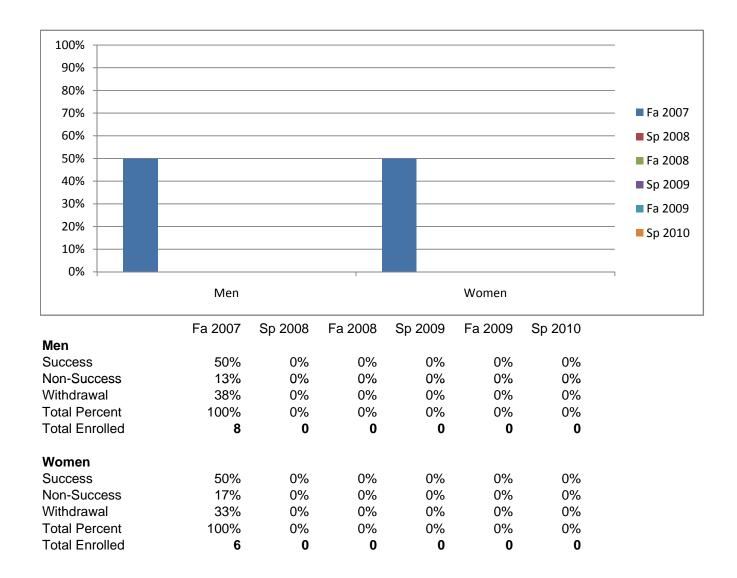
Chabot Success, Non-Success, and Withdrawal Rates By Semester Course: ENGL 4910

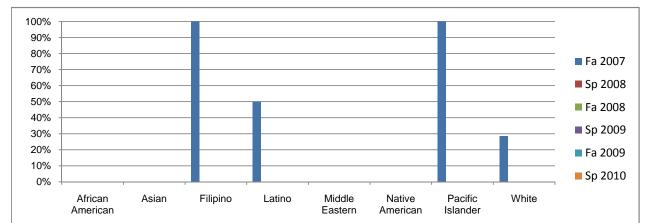


	Fa 2007	Sp 2008	Fa 2008	Sp 2009	Fa 2009	Sp 2010
Success	50%	0%	0%	0%	0%	0%
Non-Success	14%	0%	0%	0%	0%	0%
Withdrawal	36%	0%	0%	0%	0%	0%
Total Percent	100%	0%	0%	0%	0%	0%
Total Enrolled	14	0	0	0	0	0

## Chabot Success Rates By Gender and Semester Course: ENGL 4910



Chabot Success Rates By Ethnicity and Semester Course: ENGL 4910



		Fa 2007	Sp 2008	Fa 2008	Sp 2009	Fa 2009	Sp 2010
African A							
	Success	0%	0%	0%	0%	0%	0%
	Non-Success	0%	0%	0%	0%	0%	0%
	Withdrawal	0%	0%	0%	0%	0%	0%
	Total Percent	0%	0%	0%	0%	0%	0%
	Total Enrolled	0	0	0	0	0	0
Asian							
	Success	0%	0%	0%	0%	0%	0%
	Non-Success	0%	0%	0%	0%	0%	0%
	Withdrawal	100%	0%	0%	0%	0%	0%
	Total Percent	100%	0%	0%	0%	0%	0%
	Total Enrolled	1	0	0	0	0	0
Filipino							
•	Success	100%	0%	0%	0%	0%	0%
	Non-Success	0%	0%	0%	0%	0%	0%
	Withdrawal	0%	0%	0%	0%	0%	0%
	Total Percent	100%	0%	0%	0%	0%	0%
	Total Enrolled	1	0	0	0	0	0
Latino			•	•	•	·	•
	Success	50%	0%	0%	0%	0%	0%
	Non-Success	50%	0%	0%	0%	0%	0%
	Withdrawal	0%	0%	0%	0%	0%	0%
	Total Percent	100%	0%	0%	0%	0%	0%
	Total Enrolled	2	0,18	0,10	0,18	0,18	0
Middle Ea		2	Ū	Ū	Ū	Ū	Ű
	Success	0%	0%	0%	0%	0%	0%
	Non-Success	0%	0%	0%	0%	0%	0%
	Withdrawal	0%	0%	0%	0%	0%	0%
	Total Percent	0%	0%	0%	0%	0%	0%
	Total Enrolled	0%	0%	0%	0%	0%	0%
Native Am		U	U	U	U	U	U
Native Arr		0%	0%	0%	0%	0%	0%
	Success						
	Non-Success	0%	0%	0%	0%	0%	0%
	Withdrawal	0%	0%	0%	0%	0%	0%
	Total Percent	0%	0%	0%	0%	0%	0%
	Total Enrolled	0	0	0	0	0	0
Pacific Isl		1000/	00/	00/	00/	00/	00/
	Success	100%	0%	0%	0%	0%	0%
	Non-Success	0%	0%	0%	0%	0%	0%
	Withdrawal	0%	0%	0%	0%	0%	0%
	Total Percent	100%	0%	0%	0%	0%	0%
	Total Enrolled	2	0	0	0	0	0
Nhite							
	Success	29%	0%	0%	0%	0%	0%
	Non-Success	14%	0%	0%	0%	0%	0%
	Withdrawal	57%	0%	0%	0%	0%	0%
	Total Percent	100%	0%	0%	0%	0%	0%
	Total Enrolled	7	0	0	0	0	0