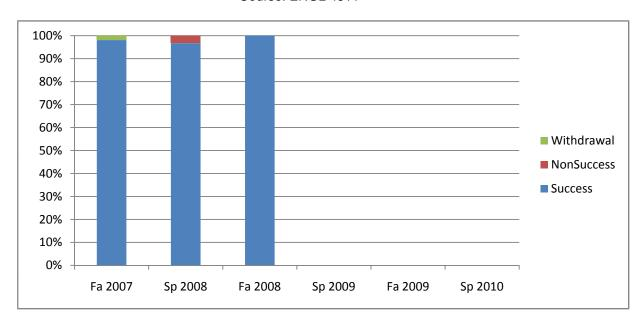
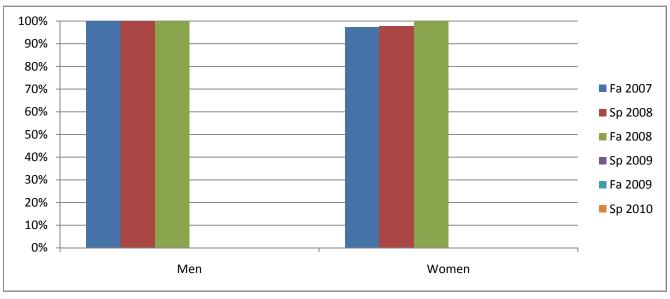
Chabot Success, Non-Success, and Withdrawal Rates By Semester Course: ENGL 4911



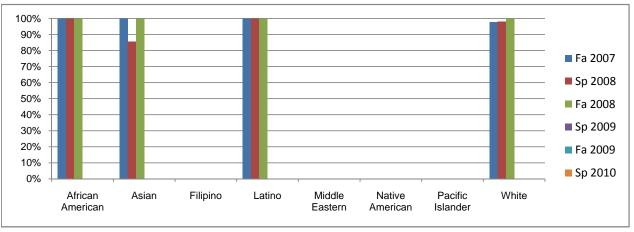
	Fa 2007	Sp 2008	Fa 2008	Sp 2009	Fa 2009	Sp 2010
Success	98%	97%	100%	0%	0%	0%
Non-Success	0%	3%	0%	0%	0%	0%
Withdrawal	2%	0%	0%	0%	0%	0%
Total Percent	100%	100%	100%	0%	0%	0%
Total Enrolled	52	62	60	0	0	0

## Chabot Success Rates By Gender and Semester Course: ENGL 4911



	Fa 2007	Sp 2008	Fa 2008	Sp 2009	Fa 2009	Sp 2010
Men						
Success	100%	100%	100%	0%	0%	0%
Non-Success	0%	0%	0%	0%	0%	0%
Withdrawal	0%	0%	0%	0%	0%	0%
Total Percent	100%	100%	100%	0%	0%	0%
Total Enrolled	13	15	12	0	0	0
Women						
Success	97%	98%	100%	0%	0%	0%
Non-Success	0%	2%	0%	0%	0%	0%
Withdrawal	3%	0%	0%	0%	0%	0%
Total Percent	100%	100%	100%	0%	0%	0%
Total Enrolled	38	44	45	0	0	0

## Chabot Success Rates By Ethnicity and Semester Course: ENGL 4911



		Fa 2007	Sp 2008	Fa 2008	Sp 2009	Fa 2009	Sp 2010
African An							
	Success	100%	100%	100%	0%	0%	0%
	Non-Success	0%	0%	0%	0%	0%	0%
	Withdrawal	0%	0%	0%	0%	0%	0%
	Total Percent	100%	100%	100%	0%	0%	0%
	Total Enrolled	1	1	1	0	0	0
Asian							
	Success	100%	86%	100%	0%	0%	0%
	Non-Success	0%	14%	0%	0%	0%	0%
	Withdrawal	0%	0%	0%	0%	0%	0%
	Total Percent	100%	100%	100%	0%	0%	0%
	Total Enrolled	3	7	6	0	0	0
Filipino							
	Success	0%	0%	0%	0%	0%	0%
	Non-Success	0%	0%	0%	0%	0%	0%
	Withdrawal	0%	0%	0%	0%	0%	0%
	Total Percent	0%	0%	0%	0%	0%	0%
	Total Enrolled	0	0	0	0	0	0
Latino							
	Success	100%	100%	100%	0%	0%	0%
	Non-Success	0%	0%	0%	0%	0%	0%
	Withdrawal	0%	0%	0%	0%	0%	0%
	Total Percent	100%	100%	100%	0%	0%	0%
	Total Enrolled	2	2	2	0	0	0
Middle Eas						-	-
	Success	0%	0%	0%	0%	0%	0%
	Non-Success	0%	0%	0%	0%	0%	0%
	Withdrawal	0%	0%	0%	0%	0%	0%
	Total Percent	0%	0%	0%	0%	0%	0%
	Total Enrolled	0	0	0	0	0	0
Native Am		·	•	•		•	•
	Success	0%	0%	0%	0%	0%	0%
	Non-Success	0%	0%	0%	0%	0%	0%
	Withdrawal	0%	0%	0%	0%	0%	0%
	Total Percent	0%	0%	0%	0%	0%	0%
	Total Enrolled	0	0	0	0	0	0
Pacific Isla		v	Ū	Ū	Ū	Ū	v
raciiic isia	Success	0%	0%	0%	0%	0%	0%
	Non-Success	0%	0%	0%	0%	0%	0%
	Withdrawal	0%	0%	0%	0%	0%	0%
	Total Percent	0%	0%	0%	0%	0%	0%
	Total Fercent Total Enrolled	0% <b>0</b>	0% <b>0</b>	0% <b>0</b>	0% <b>0</b>	0%	0% <b>0</b>
White	i Ulai ElliUlleu	U	U	U	U	U	U
AAUIIG	Success	98%	98%	100%	0%	0%	0%
	Non-Success	0%	2%	0%	0%	0%	0%
	Withdrawal	2%	0%	0%	0%	0%	0%
	Total Percent	100%	100%	100%	0%	0%	0%
	Total Enrolled	45	48	47	0	0	0