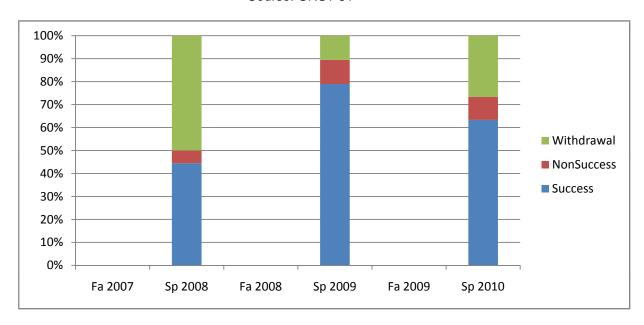
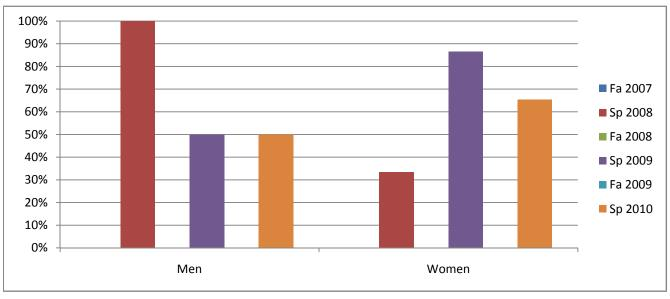
Chabot Success, Non-Success, and Withdrawal Rates By Semester Course: GNST 31



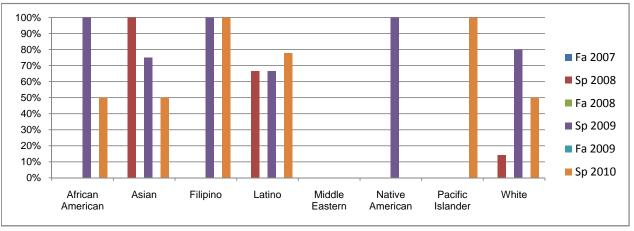
	Fa 2007	Sp 2008	Fa 2008	Sp 2009	Fa 2009	Sp 2010
Success	0%	44%	0%	79%	0%	63%
Non-Success	0%	6%	0%	11%	0%	10%
Withdrawal	0%	50%	0%	11%	0%	27%
Total Percent	0%	100%	0%	100%	0%	100%
Total Enrolled	0	18	0	19	0	30

Chabot Success Rates By Gender and Semester Course: GNST 31



	Fa 2007	Sp 2008	Fa 2008	Sp 2009	Fa 2009	Sp 2010
Men						
Success	0%	100%	0%	50%	0%	50%
Non-Success	0%	0%	0%	25%	0%	0%
Withdrawal	0%	0%	0%	25%	0%	50%
Total Percent	0%	100%	0%	100%	0%	100%
Total Enrolled	0	2	0	4	0	4
Women						
Success	0%	33%	0%	87%	0%	65%
Non-Success	0%	7%	0%	7%	0%	12%
Withdrawal	0%	60%	0%	7%	0%	23%
Total Percent	0%	100%	0%	100%	0%	100%
Total Enrolled	0	15	0	15	0	26

Chabot Success Rates By Ethnicity and Semester Course: GNST 31



		Fa 2007	Sp 2008	Fa 2008	Sp 2009	Fa 2009	Sp 2010
African A		201	201	00/	4000/	201	=00/
	Success	0%	0%	0%	100%	0%	50%
	Non-Success	0%	0%	0%	0%	0%	0%
	Withdrawal	0%	100%	0%	0%	0%	50%
	Total Percent	0%	100%	0%	100%	0%	100%
	Total Enrolled	0	1	0	3	0	4
Asian							
	Success	0%	100%	0%	75%	0%	50%
	Non-Success	0%	0%	0%	25%	0%	17%
	Withdrawal	0%	0%	0%	0%	0%	33%
	Total Percent	0%	100%	0%	100%	0%	100%
	Total Enrolled	0	1	0	4	0	6
Filipino							
	Success	0%	0%	0%	100%	0%	100%
	Non-Success	0%	0%	0%	0%	0%	0%
	Withdrawal	0%	0%	0%	0%	0%	0%
	Total Percent	0%	0%	0%	100%	0%	100%
	Total Enrolled	0	0	0	1	0	3
Latino							
	Success	0%	67%	0%	67%	0%	78%
	Non-Success	0%	0%	0%	0%	0%	0%
	Withdrawal	0%	33%	0%	33%	0%	22%
	Total Percent	0%	100%	0%	100%	0%	100%
	Total Enrolled	0	3	0	3	0	9
Middle Ea	stern						
	Success	0%	0%	0%	0%	0%	0%
	Non-Success	0%	0%	0%	0%	0%	0%
	Withdrawal	0%	0%	0%	0%	0%	0%
	Total Percent	0%	0%	0%	0%	0%	0%
	Total Enrolled	0	0	0	0	0	0
Native An	nerican						
	Success	0%	0%	0%	100%	0%	0%
	Non-Success	0%	0%	0%	0%	0%	0%
	Withdrawal	0%	0%	0%	0%	0%	0%
	Total Percent	0%	0%	0%	100%	0%	0%
	Total Enrolled	0	0	0	1	0	0
Pacific Isl		ŭ	ŭ	ŭ	•	•	•
1 401110 101	Success	0%	0%	0%	0%	0%	100%
	Non-Success	0%	0%	0%	0%	0%	0%
	Withdrawal	0%	100%	0%	100%	0%	0%
	Total Percent	0%	100%	0%	100%	0%	100%
	Total Enrolled	0	2	0	100 %	0	100%
White	Total Efficied	v	_	Ū	•	Ū	•
**!!!!@	Success	0%	14%	0%	80%	0%	50%
	Non-Success	0%	14%	0%	20%	0%	50% 50%
	Withdrawal	0%	71%	0% 0%	20% 0%	0% 0%	50% 0%
	Total Percent	0%	100%	0% 0%	100%	0% 0%	100%
	Total Enrolled	0	7	0	5	0	4