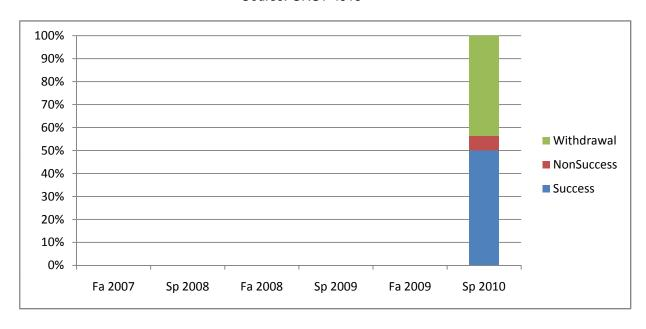
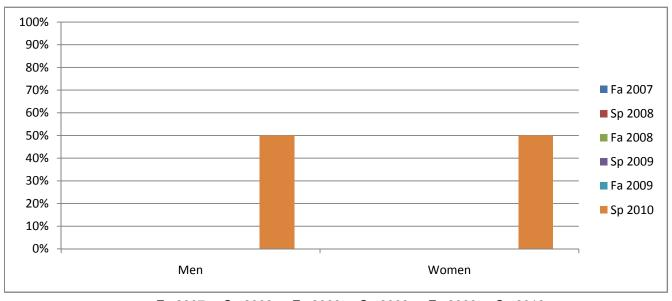
Chabot Success, Non-Success, and Withdrawal Rates By Semester Course: GNST 4913



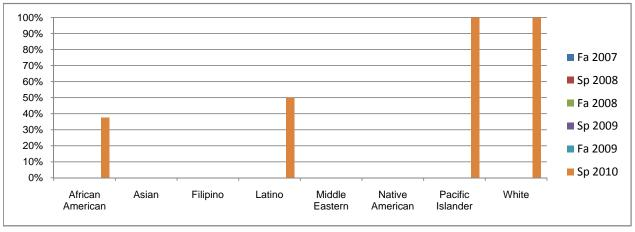
Non-Success Withdrawal	0% 0%	0% 0%	0% 0%	0% 0%	0% 0%	6% 44%
Withdrawal	0%	0%	0%	0%	0%	44%
Total Percent Total Enrolled	0%	0%	0%	0%	0%	100% 16
rotal Enrolled	0	U	U	U	U	710

Chabot Success Rates By Gender and Semester Course: GNST 4913



	Fa 2007	Sp 2008	Fa 2008	Sp 2009	Fa 2009	Sp 2010
Men						
Success	0%	0%	0%	0%	0%	50%
Non-Success	0%	0%	0%	0%	0%	0%
Withdrawal	0%	0%	0%	0%	0%	50%
Total Percent	0%	0%	0%	0%	0%	100%
Total Enrolled	0	0	0	0	0	2
Women						
Success	0%	0%	0%	0%	0%	50%
Non-Success	0%	0%	0%	0%	0%	7%
Withdrawal	0%	0%	0%	0%	0%	43%
Total Percent	0%	0%	0%	0%	0%	100%
Total Enrolled	0	0	0	0	0	14

Chabot Success Rates By Ethnicity and Semester Course: GNST 4913



		Fa 2007	Sp 2008	Fa 2008	Sp 2009	Fa 2009	Sp 2010
African Ame							
	Success	0%	0%	0%	0%	0%	38%
	Non-Success	0%	0%	0%	0%	0%	0%
	Withdrawal	0%	0%	0%	0%	0%	63%
	Total Percent	0%	0%	0%	0%	0%	100%
	Total Enrolled	0	0	0	0	0	8
Asian							
	Success	0%	0%	0%	0%	0%	0%
	Non-Success	0%	0%	0%	0%	0%	0%
	Withdrawal	0%	0%	0%	0%	0%	0%
	Total Percent	0%	0%	0%	0%	0%	0%
	Total Enrolled	0	0	0	0	0	0
Filipino							
	Success	0%	0%	0%	0%	0%	0%
	Non-Success	0%	0%	0%	0%	0%	0%
	Withdrawal	0%	0%	0%	0%	0%	0%
	Total Percent	0%	0%	0%	0%	0%	0%
	Total Enrolled	0	0	0	0	0	0
Latino							
	Success	0%	0%	0%	0%	0%	50%
	Non-Success	0%	0%	0%	0%	0%	25%
	Withdrawal	0%	0%	0%	0%	0%	25%
	Total Percent	0%	0%	0%	0%	0%	100%
	Total Enrolled	0	0	0	0	0	4
Middle Easte		•	•	•	•	•	•
	Success	0%	0%	0%	0%	0%	0%
	Non-Success	0%	0%	0%	0%	0%	0%
	Withdrawal	0%	0%	0%	0%	0%	0%
	Total Percent	0%	0%	0%	0%	0%	0%
	Total Enrolled	0	0	0	0	0	0
Native Ameri		· ·	Ū	Ū	Ū	Ū	Ū
tative Amer	Success	0%	0%	0%	0%	0%	0%
	Non-Success	0%	0%	0%	0%	0%	0%
	Withdrawal	0%	0%	0%	0%	0%	100%
	Total Percent	0%	0%	0%	0%	0%	100%
	Total Enrolled	0	0 %	0 %	0 %	0 %	100 %
Pacific Island		U	U	U	U	U	ı
racilic islani	Success	0%	0%	0%	0%	0%	100%
		0%	0%		0%	0%	
	Non-Success			0%			0%
	Withdrawal	0%	0%	0%	0%	0%	0%
	Total Percent	0%	0%	0%	0%	0%	100%
	Total Enrolled	0	0	0	0	0	1
White	•		•••	•••	•••	•••	4005
	Success	0%	0%	0%	0%	0%	100%
	Non-Success	0%	0%	0%	0%	0%	0%
	Withdrawal	0%	0%	0%	0%	0%	0%
	Total Percent	0%	0%	0%	0%	0%	100%
	Total Enrolled	0	0	0	0	0	1