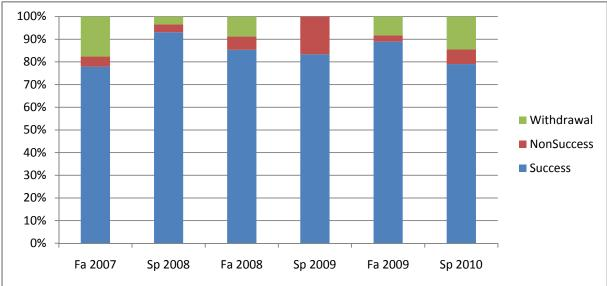
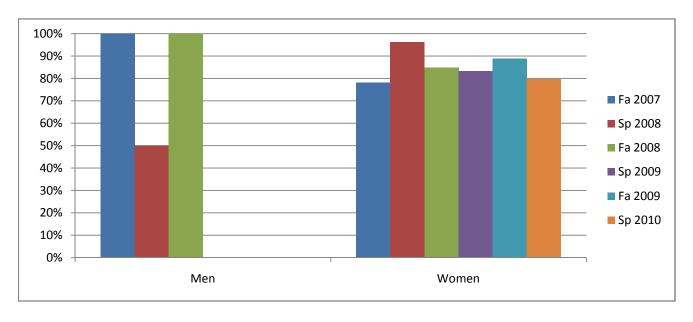
Chabot Success, Non-Success, and Withdrawal Rates By Semester Course: GNST 9901



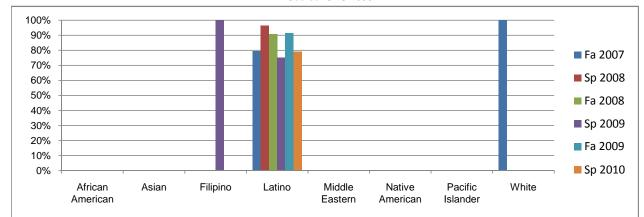
	Fa 2007	Sp 2008	Fa 2008	Sp 2009	Fa 2009	Sp 2010
Success	78%	93%	85%	83%	89%	79%
Non-Success	4%	3%	6%	17%	3%	6%
Withdrawal	18%	3%	9%	0%	8%	15%
Total Percent	100%	100%	100%	100%	100%	100%
Total Enrolled	68	29	34	6	36	62

Chabot Success Rates By Gender and Semester Course: GNST 9901



	Fa 2007	Sp 2008	Fa 2008	Sp 2009	Fa 2009	Sp 2010
Men						
Success	100%	50%	100%	0%	0%	0%
Non-Success	0%	50%	0%	0%	0%	0%
Withdrawal	0%	0%	0%	0%	0%	0%
Total Percent	100%	100%	100%	0%	0%	0%
Total Enrolled	1	2	1	0	0	0
Women						
Success	78%	96%	85%	83%	89%	80%
Non-Success	5%	0%	6%	17%	3%	7%
Withdrawal	17%	4%	9%	0%	8%	14%
Total Percent	100%	100%	100%	100%	100%	100%
Total Enrolled	64	26	33	6	36	59

Chabot Success Rates By Ethnicity and Semester Course: GNST 9901



		Fa 2007	Sp 2008	Fa 2008	Sp 2009	Fa 2009	Sp 2010
African A	merican						
	Success	0%	0%	0%	0%	0%	0%
	Non-Success	0%	100%	0%	0%	0%	0%
	Withdrawal	0%	0%	0%	0%	0%	0%
	Total Percent	0%	100%	0%	0%	0%	0%
	Total Enrolled	0	1	0	0	0	0
Asian							
	Success	0%	0%	0%	0%	0%	0%
	Non-Success	0%	0%	0%	0%	0%	0%
	Withdrawal	100%	0%	100%	0%	100%	0%
	Total Percent	100%	0%	100%	0%	100%	0%
	Total Enrolled	2	0	1	0	1	0
Filipino							
•	Success	0%	0%	0%	100%	0%	0%
	Non-Success	0%	0%	0%	0%	0%	0%
	Withdrawal	0%	0%	0%	0%	0%	0%
	Total Percent	0%	0%	0%	100%	0%	0%
	Total Enrolled	0	0	0	1	0	0
Latino		·	·	•		·	•
	Success	79%	96%	91%	75%	91%	79%
	Non-Success	5%	0%	6%	25%	3%	6%
	Withdrawal	16%	4%	3%	0%	6%	15%
	Total Percent	100%	100%	100%	100%	100%	100%
	Total Enrolled	63	28	32	4	34	62
Middle Ea			20	02	-	04	02
	Success	0%	0%	0%	0%	0%	0%
	Non-Success	0%	0%	0%	0%	0%	0%
	Withdrawal	0%	0%	0%	0%	0%	0%
	Total Percent	0%	0%	0%	0%	0%	0%
	Total Enrolled	0/8	0 /8	0 /8	0 /8	0 /8	0 /8
Native Am		U	U	U	U	U	U
Nalive All	Success	0%	0%	0%	0%	0%	0%
	Non-Success	0%	0%	0%	0%	0%	0%
	Withdrawal	0%	0%	0%	0%	0%	0%
	Total Percent	0%	0%	0%	0%	0%	0%
	Total Enrolled	0	0	0	0	0	0
Pacific Isl		00/	00/	00/	00/	00/	00/
	Success	0% 0%	0%	0%	0%	0%	0%
	Non-Success		0%	0%	0%	0%	0%
	Withdrawal	0%	0%	0%	0%	0%	0%
	Total Percent	0%	0%	0%	0%	0%	0%
	Total Enrolled	0	0	0	0	0	0
White	2						
	Success	100%	0%	0%	0%	0%	0%
	Non-Success	0%	0%	0%	0%	0%	0%
	Withdrawal	0%	0%	0%	0%	0%	0%
	Total Percent	100%	0%	0%	0%	0%	0%
	Total Enrolled	2	0	0	0	0	0