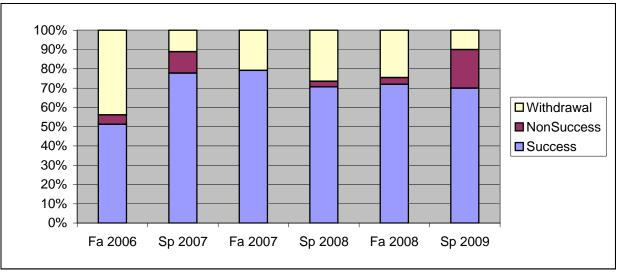
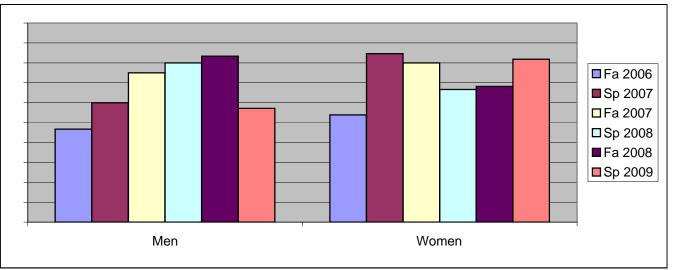
Chabot Success, Non-Success, and Withdrawal Rates By Semester Course: SPCH 30



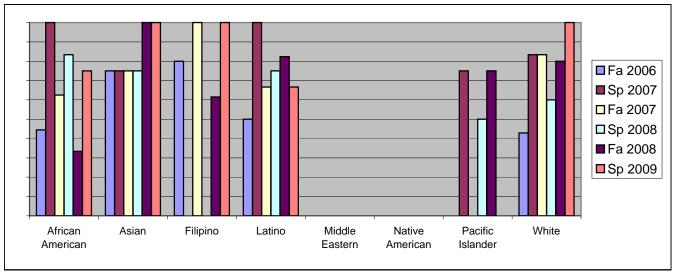
	Fa 2006	Sp 2007	Fa 2007	Sp 2008	Fa 2008	Sp 2009
Success	51%	78%	79%	71%	72%	70%
Non-Success	5%	11%	0%	3%	4%	20%
Withdrawal	44%	11%	21%	26%	25%	10%
Total Percent	100%	100%	100%	100%	100%	100%
Total Enrolled	41	18	48	34	57	20

Chabot Success Rates By Gender and Semester Course: SPCH 30



	Fa 2006	Sp 2007	Fa 2007	Sp 2008	Fa 2008	Sp 2009
Men						
Success	47%	60%	75%	80%	83%	57%
Non-Success	13%	20%	0%	0%	0%	29%
Withdrawal	40%	20%	25%	20%	17%	14%
Total Percent	100%	100%	100%	100%	100%	100%
Total Enrolled	15	5	12	10	12	7
Women						
Success	54%	85%	80%	67%	68%	82%
Non-Success	0%	8%	0%	4%	5%	9%
Withdrawal	46%	8%	20%	29%	27%	9%
Total Percent	100%	100%	100%	100%	100%	100%
Total Enrolled	26	13	35	24	44	11

Chabot Success Rates By Ethnicity and Semester Course: SPCH 30



		Fa 2006	Sp 2007	Fa 2007	Sp 2008	Fa 2008	Sp 2009
African A							
	Success	44%	100%				
	Non-Success	0%	0%				
	Withdrawal	56%	0%	38%	0%	67%	
	Total Percent	100%	100%	100%	100%	100%	100%
	Total Enrolled	9	1	8	6	6	4
Asian							
	Success	75%	75%	75%	75%	100%	100%
	Non-Success	0%	25%	0%	0%	0%	0%
	Withdrawal	25%	0%	25%	25%	0%	0%
	Total Percent	100%	100%	100%	100%	100%	100%
	Total Enrolled	4	4	8	8	2	2
Filipino							
-	Success	80%	0%	100%	0%	62%	100%
	Non-Success	0%	0%	0%	0%	15%	0%
	Withdrawal	20%	0%	0%	100%	23%	0%
	Total Percent	100%	0%	100%	100%	100%	100%
	Total Enrolled	5	0	5		13	
Latino							
	Success	50%	100%	67%	75%	82%	67%
	Non-Success	0%	0%	0%	0%	0%	0%
	Withdrawal	50%	0%	33%	25%	18%	33%
	Total Percent	100%	100%	100%	100%	100%	100%
	Total Enrolled	6	2		8	17	
Middle Ea							
	Success	0%	0%	0%	0%	0%	0%
	Non-Success	0%	0%	0%	0%	0%	0%
	Withdrawal	0%	0%				
	Total Percent	0%	0%				
	Total Enrolled	0	0	0		0	
Native Ar		-	-	-	-	-	-
	Success	0%	0%	0%	0%	0%	0%
	Non-Success	0%	0%	0%			
	Withdrawal	100%	0%	0%	0%	0%	0%
			070	070	070	070	0,0

	Total Percent	100%	0%	0%	0%	0%	0%
	Total Enrolled	2	0	0	0	0	0
Pacific Is	slander						
	Success	0%	75%	0%	50%	75%	0%
	Non-Success	100%	25%	0%	0%	0%	0%
	Withdrawal	0%	0%	0%	50%	25%	0%
	Total Percent	100%	100%	0%	100%	100%	0%
	Total Enrolled	1	4	0	2	4	0
White							
White	Success	43%	83%	83%	60%	80%	100%
White	Success Non-Success	43% 14%	83% 0%	83% 0%	60% 0%	80% 0%	100% 0%
White							
White	Non-Success	14%	0%	0%	0%	0%	0%