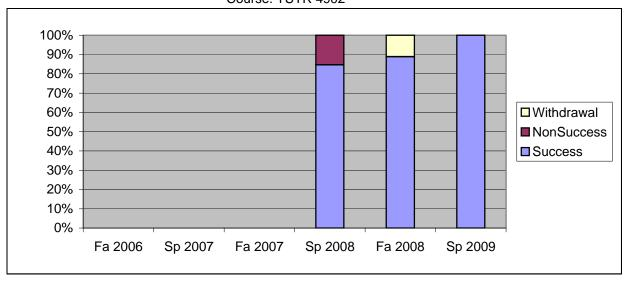
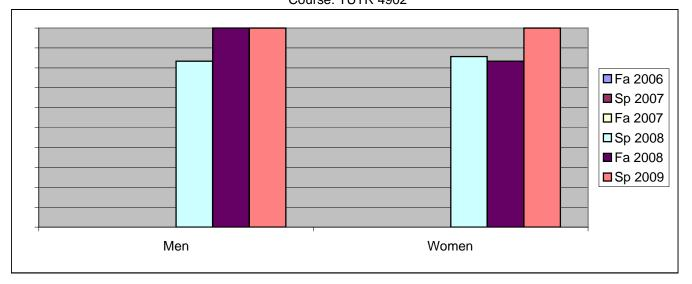
Chabot Success, Non-Success, and Withdrawal Rates By Semester Course: TUTR 4902



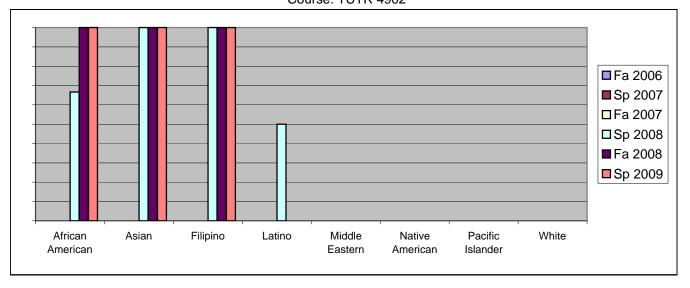
	Fa 2006	Sp 2007	Fa 2007	Sp 2008	Fa 2008	Sp 2009
Success	0%	0%	0%	85%	89%	100%
Non-Success	0%	0%	0%	15%	0%	0%
Withdrawal	0%	0%	0%	0%	11%	0%
Total Percent	0%	0%	0%	100%	100%	100%
Total Enrolled	0	0	0	13	9	10

Chabot Success Rates By Gender and Semester Course: TUTR 4902



	Fa 2006	Sp 2007	Fa 2007	Sp 2008	Fa 2008	Sp 2009
Men		•		·		•
Success	0%	0%	0%	83%	100%	100%
Non-Success	0%	0%	0%	17%	0%	0%
Withdrawal	0%	0%	0%	0%	0%	0%
Total Percent	0%	0%	0%	100%	100%	100%
Total Enrolled	0	0	0	6	3	4
Women						
Success	0%	0%	0%	86%	83%	100%
Non-Success	0%	0%	0%	14%	0%	0%
Withdrawal	0%	0%	0%	0%	17%	0%
Total Percent	0%	0%	0%	100%	100%	100%
Total Enrolled	0	0	0	7	6	6

Chabot Success Rates By Ethnicity and Semester Course: TUTR 4902



		Fa 2006	Sp 2007	Fa 2007	Sp 2008	Fa 2008	Sp 2009
African A	merican						
	Success	0%	0%				
	Non-Success	0%	0%				
	Withdrawal	0%	0%	0%	0%	0%	0%
	Total Percent	0%	0%	0%	100%	100%	100%
	Total Enrolled	0	0	0	3	4	5
Asian							
	Success	0%	0%				
	Non-Success	0%	0%	0%	0%	0%	0%
	Withdrawal	0%	0%	0%	0%	0%	0%
	Total Percent	0%	0%	0%	100%	100%	100%
	Total Enrolled	0	0	0	7	2	3
Filipino							
	Success	0%	0%	0%	100%	100%	100%
	Non-Success	0%	0%	0%	0%	0%	0%
	Withdrawal	0%	0%	0%	0%	0%	0%
	Total Percent	0%	0%	0%	100%	100%	100%
	Total Enrolled	0	0	0	1	2	2
Latino							
	Success	0%	0%	0%	50%	0%	0%
	Non-Success	0%	0%	0%	50%	0%	0%
	Withdrawal	0%	0%	0%	0%	0%	0%
	Total Percent	0%	0%	0%	100%	0%	0%
	Total Enrolled	0	0	0	2	0	0
Middle Ea	astern						
	Success	0%	0%	0%	0%	0%	0%
	Non-Success	0%	0%	0%	0%	0%	0%
	Withdrawal	0%	0%	0%	0%	0%	0%
	Total Percent	0%	0%	0%	0%	0%	0%
	Total Enrolled	0	0	0	0	0	0
Native Ar	merican						
	Success	0%	0%	0%	0%	0%	0%
	Non-Success	0%	0%	0%	0%	0%	0%
	Withdrawal	0%	0%	0%	0%	0%	0%

	Total Percent	0%	0%	0%	0%	0%	0%
	Total Enrolled	0	0	0	0	0	0
Pacific Is	slander						
	Success	0%	0%	0%	0%	0%	0%
	Non-Success	0%	0%	0%	0%	0%	0%
	Withdrawal	0%	0%	0%	0%	100%	0%
	Total Percent	0%	0%	0%	0%	100%	0%
	Total Enrolled	0	0	0	0	1	0
White	Total Enrolled	0	0	0	0	1	0
White	Total Enrolled Success	0 0%	0 0%	0	0 0%	1 0%	0
White	_		-		_	1 0% 0%	-
White	Success	0%	0%	0%	0%	- , ,	0%
White	Success Non-Success	0% 0%	0% 0%	0% 0%	0% 0%	0%	0% 0%