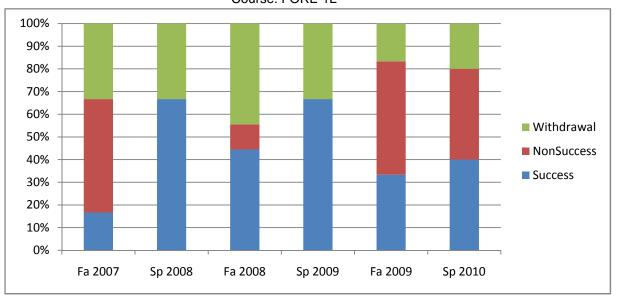
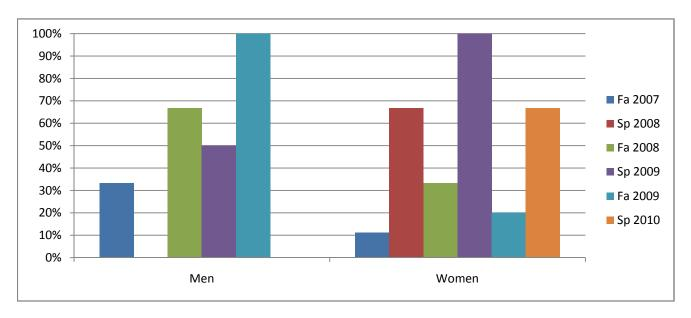
Chabot Success, Non-Success, and Withdrawal Rates By Semester Course: FORE 1L



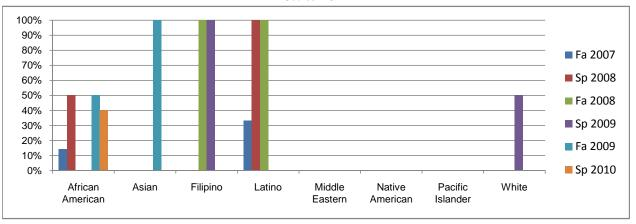
	Fa 2007	Sp 2008	Fa 2008	Sp 2009	Fa 2009	Sp 2010
Success	17%	67%	44%	67%	33%	40%
Non-Success	50%	0%	11%	0%	50%	40%
Withdrawal	33%	33%	44%	33%	17%	20%
Total Percent	100%	100%	100%	100%	100%	100%
Total Enrolled	12	3	9	3	6	5

Chabot Success Rates By Gender and Semester Course: FORE 1L



	Fa 2007	Sp 2008	Fa 2008	Sp 2009	Fa 2009	Sp 2010
Men						
Success	33%	0%	67%	50%	100%	0%
Non-Success	67%	0%	0%	0%	0%	100%
Withdrawal	0%	0%	33%	50%	0%	0%
Total Percent	100%	0%	100%	100%	100%	100%
Total Enrolled	3	0	3	2	1	2
Women						
Success	11%	67%	33%	100%	20%	67%
Non-Success	44%	0%	17%	0%	60%	0%
Withdrawal	44%	33%	50%	0%	20%	33%
Total Percent	100%	100%	100%	100%	100%	100%
Total Enrolled	9	3	6	1	5	3

Chabot Success Rates By Ethnicity and Semester Course: FORE 1L



		Fa 2007	Sp 2008	Fa 2008	Sp 2009	Fa 2009	Sp 2010
African Aı	merican						
	Success	14%	50%	0%	0%	50%	40%
	Non-Success	43%	0%	0%	0%	0%	40%
	Withdrawal	43%	50%	100%	0%	50%	20%
	Total Percent	100%	100%	100%	0%	100%	100%
	Total Enrolled	7	2	1	0	2	5
Asian							
	Success	0%	0%	0%	0%	100%	0%
	Non-Success	0%	0%	0%	0%	0%	0%
	Withdrawal	0%	0%	0%	0%	0%	0%
	Total Percent	0%	0%	0%	0%	100%	0%
	Total Enrolled	0	0	0	0	1	0
Filipino							
-	Success	0%	0%	100%	100%	0%	0%
	Non-Success	0%	0%	0%	0%	0%	0%
	Withdrawal	0%	0%	0%	0%	0%	0%
	Total Percent	0%	0%	100%	100%	0%	0%
	Total Enrolled	0	0	2	1	0	0
Latino						-	
	Success	33%	100%	100%	0%	0%	0%
	Non-Success	67%	0%	0%	0%	100%	0%
	Withdrawal	0%	0%	0%	0%	0%	0%
	Total Percent	100%	100%	100%	0%	100%	0%
	Total Enrolled	3	1	1	0	3	0
Middle Ea		•	•	•	•	•	•
	Success	0%	0%	0%	0%	0%	0%
	Non-Success	0%	0%	0%	0%	0%	0%
	Withdrawal	0%	0%	0%	0%	0%	0%
	Total Percent	0%	0%	0%	0%	0%	0%
	Total Enrolled	0	0	0	0	0	0
Native Am		·	·	•	·	Ū	·
Nutive All	Success	0%	0%	0%	0%	0%	0%
	Non-Success	0%	0%	0%	0%	0%	0%
	Withdrawal	0%	0%	0%	0%	0%	0%
	Total Percent	0%	0%	0%	0%	0%	0%
	Total Enrolled	0 /8	0	0	0	0	0
Pacific Isl		U	U	U	U	U	U
i acinc isi	Success	0%	0%	0%	0%	0%	0%
	Non-Success	0%	0% 0%	0% 0%	0% 0%	0% 0%	0%
	Withdrawal	0%	0%	100%	0%	0%	0%
	Total Percent		0% 0%				
		0%		100%	0%	0%	0%
\A/I-:4-	Total Enrolled	0	0	1	0	0	0
White	Cuasas	00/	001	00/	E00/	001	00/
	Success	0%	0%	0%	50%	0%	0%
	Non-Success	50%	0%	50%	0%	0%	0%
	Withdrawal	50%	0%	50%	50%	0%	0%
	Total Percent	100%	0%	100%	100%	0%	0%
	Total Enrolled	2	0	2	2	0	0