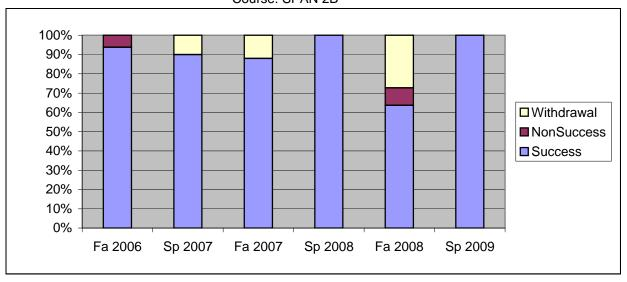
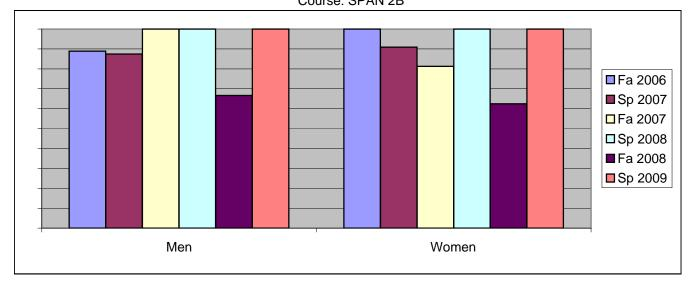
Chabot Success, Non-Success, and Withdrawal Rates By Semester Course: SPAN 2B



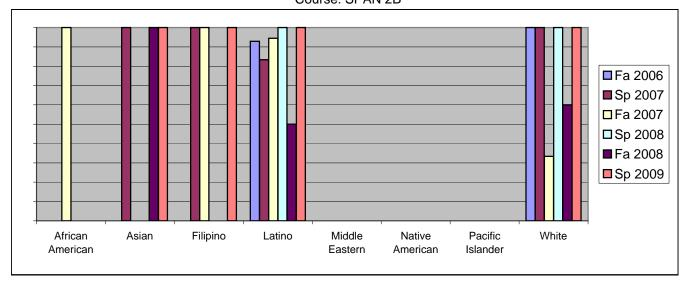
	Fa 2006	Sp 2007	Fa 2007	Sp 2008	Fa 2008	Sp 2009
Success	94%	90%	88%	100%	64%	100%
Non-Success	6%	0%	0%	0%	9%	0%
Withdrawal	0%	10%	12%	0%	27%	0%
Total Percent	100%	100%	100%	100%	100%	100%
Total Enrolled	16	20	25	14	11	17

Chabot Success Rates By Gender and Semester Course: SPAN 2B



	Fa 2006	Sp 2007	Fa 2007	Sp 2008	Fa 2008	Sp 2009
Men						
Success	89%	88%	100%	100%	67%	100%
Non-Success	11%	0%	0%	0%	0%	0%
Withdrawal	0%	13%	0%	0%	33%	0%
Total Percent	100%	100%	100%	100%	100%	100%
Total Enrolled	9	8	8	8	3	4
Women						
Success	100%	91%	81%	100%	63%	100%
Non-Success	0%	0%	0%	0%	13%	0%
Withdrawal	0%	9%	19%	0%	25%	0%
Total Percent	100%	100%	100%	100%	100%	100%
Total Enrolled	6	11	16	6	8	13

Chabot Success Rates By Ethnicity and Semester Course: SPAN 2B



		Fa 2006	Sp 2007	Fa 2007	Sp 2008	Fa 2008	Sp 2009
African A	merican						
	Success	0%	0%		0%		
	Non-Success	0%	0%		0%		
	Withdrawal	0%	0%		0%		
	Total Percent	0%	0%		0%		0%
	Total Enrolled	0	0	1	0	0	0
Asian							
	Success	0%	100%				
	Non-Success	0%	0%		0%		
	Withdrawal	0%	0%		0%		
	Total Percent	0%	100%	0%	0%	100%	100%
	Total Enrolled	0	1	0	0	1	1
Filipino							
	Success	0%	100%		0%		
	Non-Success	0%	0%		0%		0%
	Withdrawal	0%	0%	0%	0%	0%	0%
	Total Percent	0%	100%	100%	0%	0%	100%
	Total Enrolled	0	2	1	0	0	1
Latino							
	Success	93%	83%	94%	100%	50%	100%
	Non-Success	7%	0%	0%	0%		0%
	Withdrawal	0%	17%	6%	0%	25%	0%
	Total Percent	100%	100%	100%	100%	100%	100%
	Total Enrolled	14	12	18	11	4	11
Middle Eastern							
	Success	0%	0%	0%	0%	0%	0%
	Non-Success	0%	0%	0%	0%	0%	0%
	Withdrawal	0%	0%	0%	0%	0%	0%
	Total Percent	0%	0%	0%	0%	0%	0%
	Total Enrolled	0	0	0	0	0	0
Native American							
	Success	0%	0%	0%	0%	0%	0%
	Non-Success	0%	0%	0%	0%	0%	0%
	Withdrawal	0%	0%	0%	0%	0%	0%

	Total Percent	0%	0%	0%	0%	0%	0%
	Total Enrolled	0	0	0	0	0	0
Pacific Is	slander						
	Success	0%	0%	0%	0%	0%	0%
	Non-Success	0%	0%	0%	0%	0%	0%
	Withdrawal	0%	0%	0%	0%	0%	0%
	Total Percent	0%	0%	0%	0%	0%	0%
	Total Enrolled	0	0	0	0	0	0
White							
	Success	100%	100%	33%	100%	60%	100%
	Non-Success	0%	0%	0%	0%	0%	0%
	Withdrawal	0%	0%	67%	0%	40%	0%
	Total Percent	100%	100%	100%	100%	100%	100%
	Total Enrolled	1	4	3	2	5	3