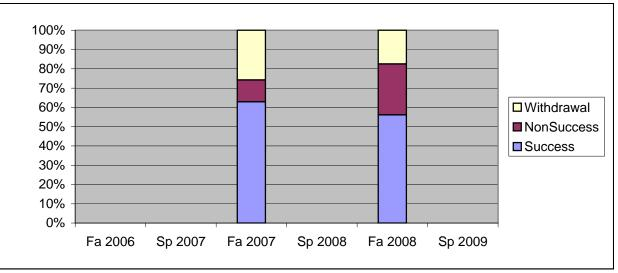
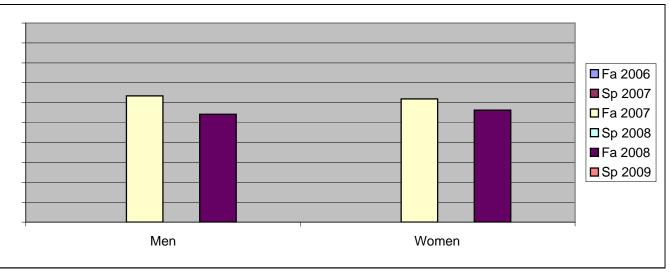
Chabot Success, Non-Success, and Withdrawal Rates By Semester Course: ARTH 4



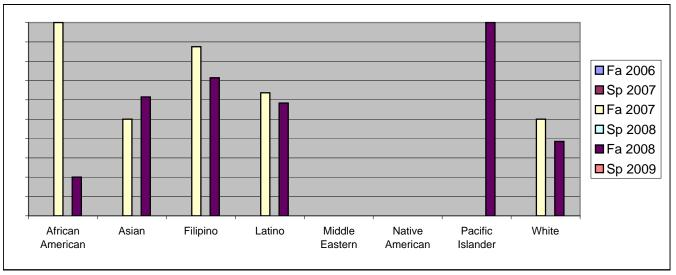
	Fa 2006	Sp 2007	Fa 2007	Sp 2008	Fa 2008	Sp 2009
Success	0%	0%	63%	0%	56%	0%
Non-Success	0%	0%	11%	0%	26%	0%
Withdrawal	0%	0%	26%	0%	18%	0%
Total Percent	0%	0%	100%	0%	100%	0%
Total Enrolled	0	0	62	0	57	0

Chabot Success Rates By Gender and Semester Course: ARTH 4



	Fa 2006	Sp 2007	Fa 2007	Sp 2008	Fa 2008	Sp 2009
Men						
Success	0%	0%	63%	0%	54%	0%
Non-Success	0%	0%	15%	0%	33%	0%
Withdrawal	0%	0%	22%	0%	13%	0%
Total Percent	0%	0%	100%	0%	100%	0%
Total Enrolled	0	0	41	0	24	0
Women						
Success	0%	0%	62%	0%	56%	0%
Non-Success	0%	0%	5%	0%	22%	0%
Withdrawal	0%	0%	33%	0%	22%	0%
Total Percent	0%	0%	100%	0%	100%	0%
Total Enrolled	0	0	21	0	32	0

Chabot Success Rates By Ethnicity and Semester Course: ARTH 4



		Fa 2006	Sp 2007	Fa 2007	Sp 2008	Fa 2008	Sp 2009
African A	American						
	Success	0%			0%		
	Non-Success	0%					
	Withdrawal	0%	0%	0%	0%	20%	0%
	Total Percent	0%	0%				
	Total Enrolled	0	0	2	0	5	0
Asian							
	Success	0%			0%		
	Non-Success	0%	0%	13%	0%	15%	0%
	Withdrawal	0%			0%		
	Total Percent	0%	0%	100%	0%	100%	0%
	Total Enrolled	0	0	16	0	13	0
Filipino							
	Success	0%			0%		
	Non-Success	0%			0%		
	Withdrawal	0%	0%		0%	0%	0%
	Total Percent	0%	0%	100%	0%	100%	0%
	Total Enrolled	0	0	8	0	7	0
Latino							
	Success	0%	0%	64%	0%	58%	0%
	Non-Success	0%			0%		
	Withdrawal	0%			0%		
	Total Percent	0%	0%		0%		
	Total Enrolled	0	0	11	0	12	0
Middle E	astern						
	Success	0%			0%		
	Non-Success	0%			0%		
	Withdrawal	0%			0%	0%	
	Total Percent	0%	0%	100%	0%	0%	0%
	Total Enrolled	0	0	1	0	0	0
Native A	merican						
	Success	0%			0%		
	Non-Success	0%			0%		
	Withdrawal	0%	0%	0%	0%	0%	0%

	Total Percent	0%	0%	0%	0%	0%	0%
	Total Enrolled	0	0	0	0	0	0
Pacific Is	slander						
	Success	0%	0%	0%	0%	100%	0%
	Non-Success	0%	0%	100%	0%	0%	0%
	Withdrawal	0%	0%	0%	0%	0%	0%
	Total Percent	0%	0%	100%	0%	100%	0%
	Total Enrolled	0	0	1	0	2	0
White							
	Success	0%	0%	50%	0%	38%	0%
	Non-Success	0%	0%	6%	0%	38%	0%
	Withdrawal	0%	0%	44%	0%	23%	0%
	Total Percent	0%	0%	100%	0%	100%	0%
	Total Enrolled	0	0	16	0	13	0