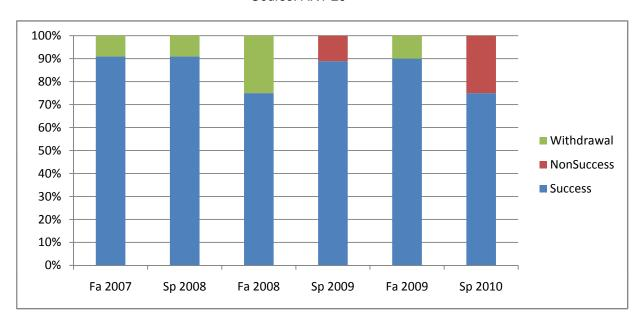
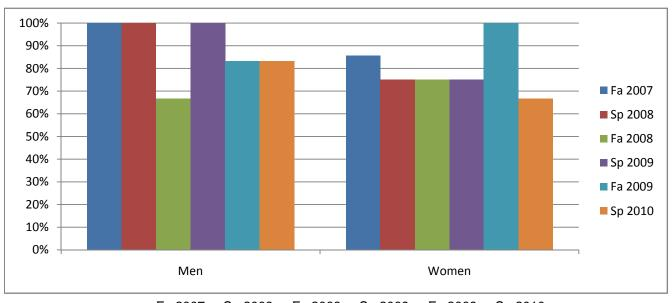
Chabot Success, Non-Success, and Withdrawal Rates By Semester Course: ART 20



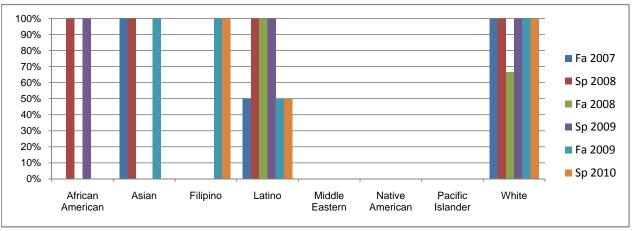
	Fa 2007	Sp 2008	Fa 2008	Sp 2009	Fa 2009	Sp 2010
Success	91%	91%	75%	89%	90%	75%
Non-Success	0%	0%	0%	11%	0%	25%
Withdrawal	9%	9%	25%	0%	10%	0%
Total Percent	100%	100%	100%	100%	100%	100%
Total Enrolled	11	11	8	9	10	12

Chabot Success Rates By Gender and Semester Course: ART 20



	Fa 2007	Sp 2008	Fa 2008	Sp 2009	Fa 2009	Sp 2010
Men						
Success	100%	100%	67%	100%	83%	83%
Non-Success	0%	0%	0%	0%	0%	17%
Withdrawal	0%	0%	33%	0%	17%	0%
Total Percent	100%	100%	100%	100%	100%	100%
Total Enrolled	2	5	3	5	6	6
Women						
Success	86%	75%	75%	75%	100%	67%
Non-Success	0%	0%	0%	25%	0%	33%
Withdrawal	14%	25%	25%	0%	0%	0%
Total Percent	100%	100%	100%	100%	100%	100%
Total Enrolled	7	4	4	4	4	6

Chabot Success Rates By Ethnicity and Semester Course: ART 20



		Fa 2007	Sp 2008	Fa 2008	Sp 2009	Fa 2009	Sp 2010
African Americ							
5	Success	0%	100%	0%	100%	0%	0%
1	lon-Success	0%	0%	0%	0%	0%	0%
V	Vithdrawal	0%	0%	0%	0%	0%	0%
Т	otal Percent	0%	100%	0%	100%	0%	0%
Т	otal Enrolled	0	1	0	1	0	C
Asian							
5	Success	100%	100%	0%	0%	100%	0%
١	lon-Success	0%	0%	0%	0%	0%	0%
V	Vithdrawal	0%	0%	0%	0%	0%	0%
Т	otal Percent	100%	100%	0%	0%	100%	0%
Т	otal Enrolled	1	2	0	0	1	C
ilipino							
5	Success	0%	0%	0%	0%	100%	100%
١	lon-Success	0%	0%	0%	0%	0%	0%
V	Vithdrawal	0%	0%	0%	0%	0%	0%
Т	otal Percent	0%	0%	0%	0%	100%	100%
Т	otal Enrolled	0	0	0	0	1	1
.atino							
5	Success	50%	100%	100%	100%	50%	50%
N	lon-Success	0%	0%	0%	0%	0%	50%
V	Vithdrawal	50%	0%	0%	0%	50%	0%
Т	otal Percent	100%	100%	100%	100%	100%	100%
Т	otal Enrolled	2	2	2	3	2	6
/liddle Easteri	1						
5	Success	0%	0%	0%	0%	0%	0%
١	lon-Success	0%	0%	0%	0%	0%	0%
V	Vithdrawal	0%	0%	0%	0%	0%	0%
Ī	otal Percent	0%	0%	0%	0%	0%	0%
Ī	otal Enrolled	0	0	0	0	0	(
lative Americ	an	•	-	-	-	-	•
	Success	0%	0%	0%	0%	0%	0%
	lon-Success	0%	0%	0%	0%	0%	0%
	Vithdrawal	0%	0%	0%	0%	0%	0%
	otal Percent	0%	0%	0%	0%	0%	0%
	otal Enrolled	0	0	0	0	0	C
acific Islande		ŭ	ŭ	ŭ	ŭ	ŭ	Ì
	Success	0%	0%	0%	0%	0%	0%
	lon-Success	0%	0%	0%	0%	0%	0%
	Vithdrawal	0%	0%	0%	0%	0%	0%
-	otal Percent	0%	0%	0%	0%	0%	0%
-	otal Enrolled	0 %	0 %	0 %	0 %	0 %	0 /
Vhite '	otal Efficied	U	ŭ	0	· ·	Ū	,
	Success	100%	100%	67%	100%	100%	100%
	lon-Success	0%	0%	0%	0%	0%	0%
	Vithdrawal	0%	0% 0%	33%	0%	0%	0%
	otal Percent	100%	100%	33% 100%	100%	100%	100%
ı	otal Enrolled	6	2	6	2	3	3