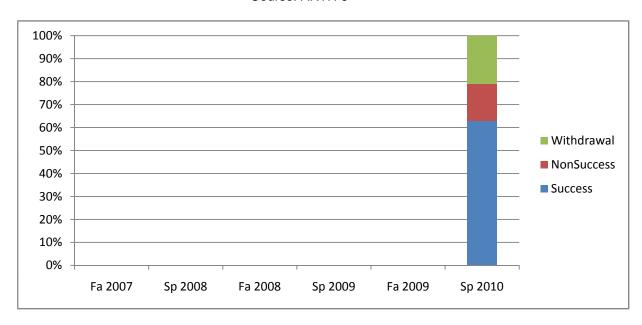
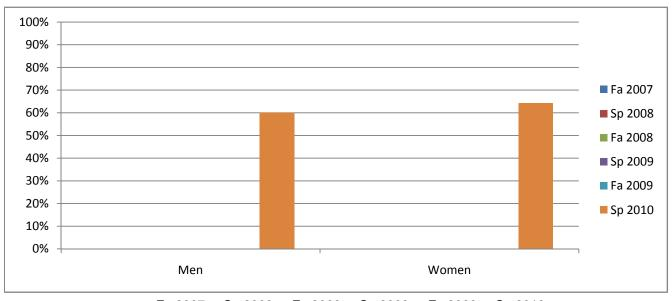
Chabot Success, Non-Success, and Withdrawal Rates By Semester Course: ARTH 6



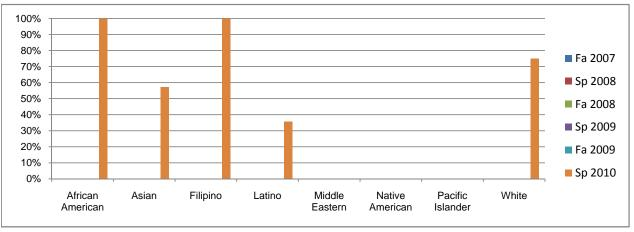
	Fa 2007	Sp 2008	Fa 2008	Sp 2009	Fa 2009	Sp 2010
Success	0%	0%	0%	0%	0%	63%
Non-Success	0%	0%	0%	0%	0%	16%
Withdrawal	0%	0%	0%	0%	0%	21%
Total Percent	0%	0%	0%	0%	0%	100%
Total Enrolled	0	0	0	0	0	43

Chabot Success Rates By Gender and Semester Course: ARTH 6



	Fa 2007	Sp 2008	Fa 2008	Sp 2009	Fa 2009	Sp 2010
Men						
Success	0%	0%	0%	0%	0%	60%
Non-Success	0%	0%	0%	0%	0%	27%
Withdrawal	0%	0%	0%	0%	0%	13%
Total Percent	0%	0%	0%	0%	0%	100%
Total Enrolled	0	0	0	0	0	15
Women						
Success	0%	0%	0%	0%	0%	64%
Non-Success	0%	0%	0%	0%	0%	11%
Withdrawal	0%	0%	0%	0%	0%	25%
Total Percent	0%	0%	0%	0%	0%	100%
Total Enrolled	0	0	0	0	0	28

Chabot Success Rates By Ethnicity and Semester Course: ARTH 6



		Fa 2007	Sp 2008	Fa 2008	Sp 2009	Fa 2009	Sp 2010
African Ame							
	Success	0%	0%	0%	0%	0%	100%
	Non-Success	0%	0%	0%	0%	0%	0%
	Withdrawal	0%	0%	0%	0%	0%	0%
	Total Percent	0%	0%	0%	0%	0%	100%
	Total Enrolled	0	0	0	0	0	2
Asian							
	Success	0%	0%	0%	0%	0%	57%
	Non-Success	0%	0%	0%	0%	0%	14%
	Withdrawal	0%	0%	0%	0%	0%	29%
	Total Percent	0%	0%	0%	0%	0%	100%
	Total Enrolled	0	0	0	0	0	7
Filipino							
-	Success	0%	0%	0%	0%	0%	100%
	Non-Success	0%	0%	0%	0%	0%	0%
	Withdrawal	0%	0%	0%	0%	0%	0%
	Total Percent	0%	0%	0%	0%	0%	100%
	Total Enrolled	0	0	0	0	0	2
Latino							
	Success	0%	0%	0%	0%	0%	36%
	Non-Success	0%	0%	0%	0%	0%	21%
	Withdrawal	0%	0%	0%	0%	0%	43%
	Total Percent	0%	0%	0%	0%	0%	100%
	Total Enrolled	0	0	0	0	0	14
Middle East		ŭ	ŭ	ŭ	ŭ	· ·	• • •
	Success	0%	0%	0%	0%	0%	0%
	Non-Success	0%	0%	0%	0%	0%	0%
	Withdrawal	0%	0%	0%	0%	0%	0%
	Total Percent	0%	0%	0%	0%	0%	0%
	Total Enrolled	0	0	0	0	0	0
Native Ame		•	•	·	·	·	•
Native Ame	Success	0%	0%	0%	0%	0%	0%
	Non-Success	0%	0%	0%	0%	0%	0%
	Withdrawal	0%	0%	0%	0%	0%	0%
	Total Percent	0%	0%	0%	0%	0%	0%
	Total Fercent Total Enrolled	0 % 0	0 %	0 %	0 %	0 %	0 %
Pacific Islan		U	U	U	U	U	U
Pacific Islan	Success	0%	0%	0%	0%	0%	0%
		0%	0%		0%	0%	0%
	Non-Success		- , -	0%			
	Withdrawal	0%	0%	0%	0%	0%	0%
	Total Percent	0%	0%	0%	0%	0%	0%
1871.24	Total Enrolled	0	0	0	0	0	0
White	0	20:	221	221	221	221	
	Success	0%	0%	0%	0%	0%	75%
	Non-Success	0%	0%	0%	0%	0%	17%
	Withdrawal	0%	0%	0%	0%	0%	8%
	Total Percent	0%	0%	0%	0%	0%	100%
	Total Enrolled	0	0	0	0	0	12