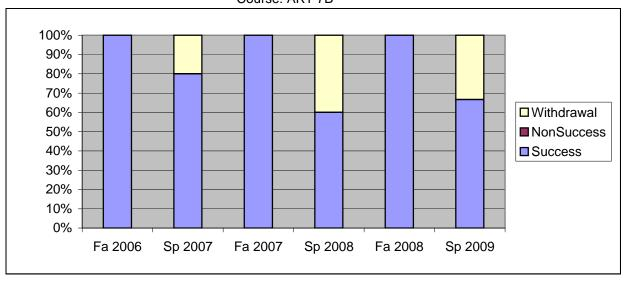
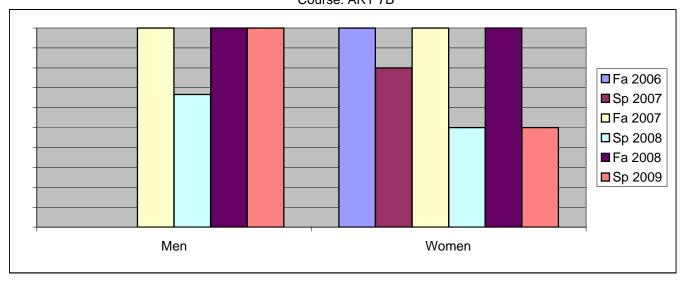
Chabot Success, Non-Success, and Withdrawal Rates By Semester Course: ART 7B



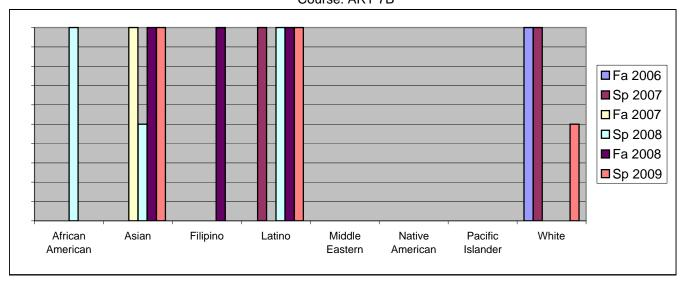
	Fa 2006	Sp 2007	Fa 2007	Sp 2008	Fa 2008	Sp 2009
Success	100%	80%	100%	60%	100%	67%
Non-Success	0%	0%	0%	0%	0%	0%
Withdrawal	0%	20%	0%	40%	0%	33%
Total Percent	100%	100%	100%	100%	100%	100%
Total Enrolled	2	5	2	5	6	6

Chabot Success Rates By Gender and Semester Course: ART 7B



	Fa 2006	Sp 2007	Fa 2007	Sp 2008	Fa 2008	Sp 2009
Men		•		·		•
Success	0%	0%	100%	67%	100%	100%
Non-Success	0%	0%	0%	0%	0%	0%
Withdrawal	0%	0%	0%	33%	0%	0%
Total Percent	0%	0%	100%	100%	100%	100%
Total Enrolled	0	0	1	3	4	1
Women						
Success	100%	80%	100%	50%	100%	50%
Non-Success	0%	0%	0%	0%	0%	0%
Withdrawal	0%	20%	0%	50%	0%	50%
Total Percent	100%	100%	100%	100%	100%	100%
Total Enrolled	2	5	1	2	2	4

Chabot Success Rates By Ethnicity and Semester Course: ART 7B



		Fa 2006	Sp 2007	Fa 2007	Sp 2008	Fa 2008	Sp 2009	
African American								
	Success	0%	0%					
	Non-Success	0%	0%					
	Withdrawal	0%	0%	0%	0%	0%	0%	
	Total Percent	0%	0%	0%	100%	0%	0%	
	Total Enrolled	0	0	0	1	0	0	
Asian								
	Success	0%	0%					
	Non-Success	0%	0%					
	Withdrawal	0%	100%					
	Total Percent	0%	100%	100%	100%	100%	100%	
	Total Enrolled	0	1	2	2	2	2	
Filipino								
	Success	0%	0%	0%	0%	100%	0%	
	Non-Success	0%	0%	0%	0%	0%	0%	
	Withdrawal	0%	0%	0%	0%	0%	0%	
	Total Percent	0%	0%	0%	0%	100%	0%	
	Total Enrolled	0	0	0	0	3	0	
Latino								
	Success	0%	100%	0%	100%	100%	100%	
	Non-Success	0%	0%	0%	0%	0%	0%	
	Withdrawal	0%	0%	0%	0%	0%		
	Total Percent	0%	100%	0%	100%	100%	100%	
	Total Enrolled	0	1	0	1	1	1	
Middle E	astern							
	Success	0%	0%	0%	0%	0%	0%	
	Non-Success	0%	0%	0%	0%	0%	0%	
	Withdrawal	0%	0%	0%	0%	0%	0%	
	Total Percent	0%	0%	0%	0%	0%	0%	
	Total Enrolled	0	0	0	0	0	0	
Native American								
	Success	0%						
	Non-Success	0%	0%					
	Withdrawal	0%	0%	0%	0%	0%	0%	

	Total Percent	0%	0%	0%	0%	0%	0%
	Total Enrolled	0	0	0	0	0	0
Pacific Is	slander						
	Success	0%	0%	0%	0%	0%	0%
	Non-Success	0%	0%	0%	0%	0%	0%
	Withdrawal	0%	0%	0%	0%	0%	0%
	Total Percent	0%	0%	0%	0%	0%	0%
	Total Enrolled	0	0	0	0	0	0
White							
	Success	100%	100%	0%	0%	0%	50%
	Non-Success	0%	0%	0%	0%	0%	0%
	Withdrawal	0%	0%	0%	100%	0%	50%
	Total Percent	100%	100%	0%	100%	0%	100%
	Total Enrolled	2	3	0	1	0	2