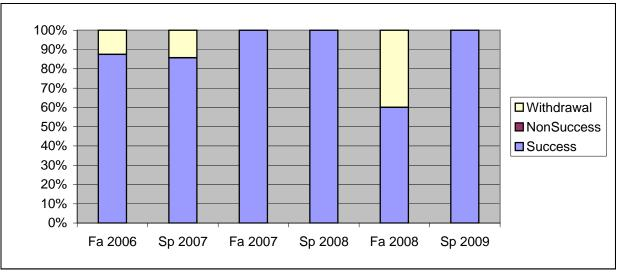
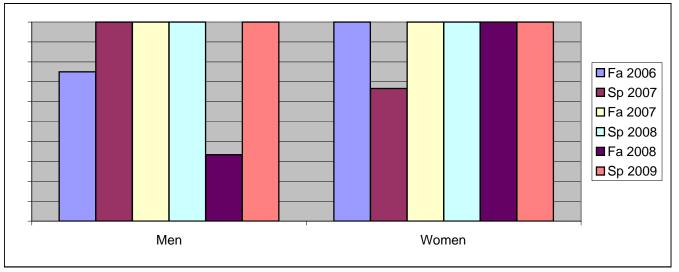
Chabot Success, Non-Success, and Withdrawal Rates By Semester Course: ART 18



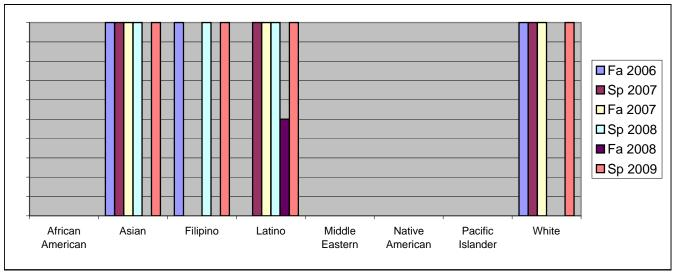
	Fa 2006	Sp 2007	Fa 2007	Sp 2008	Fa 2008	Sp 2009
Success	88%	86%	100%	100%	60%	100%
Non-Success	0%	0%	0%	0%	0%	0%
Withdrawal	13%	14%	0%	0%	40%	0%
Total Percent	100%	100%	100%	100%	100%	100%
Total Enrolled	8	7	7	7	5	10

Chabot Success Rates By Gender and Semester Course: ART 18



	Fa 2006	Sp 2007	Fa 2007	Sp 2008	Fa 2008	Sp 2009
Men						
Success	75%	100%	100%	100%	33%	100%
Non-Success	0%	0%	0%	0%	0%	0%
Withdrawal	25%	0%	0%	0%	67%	0%
Total Percent	100%	100%	100%	100%	100%	100%
Total Enrolled	4	4	1	1	3	5
Women						
Success	100%	67%	100%	100%	100%	100%
Non-Success	0%	0%	0%	0%	0%	0%
Withdrawal	0%	33%	0%	0%	0%	0%
Total Percent	100%	100%	100%	100%	100%	100%
Total Enrolled	4	3	6	6	2	4

Chabot Success Rates By Ethnicity and Semester Course: ART 18



		Fa 2006	Sp 2007	Fa 2007	Sp 2008	Fa 2008	Sp 2009	
African American								
	Success	0%	0%			0%	0%	
	Non-Success	0%	0%	0%	0%	0%	0%	
	Withdrawal	0%	0%	0%	0%	0%	0%	
	Total Percent	0%	0%	0%	0%	0%	0%	
	Total Enrolled	0	0	0	0	0	0	
Asian								
	Success	100%	100%					
	Non-Success	0%	0%					
	Withdrawal	0%	0%	0%	0%	0%	0%	
	Total Percent	100%	100%	100%	100%	0%	100%	
	Total Enrolled	1	2	1	2	0	2	
Filipino								
	Success	100%	0%					
	Non-Success	0%	0%					
	Withdrawal	0%	0%	0%	0%	0%	0%	
	Total Percent	100%	0%	0%	100%	0%	100%	
	Total Enrolled	1	0	0	1	0	1	
Latino								
	Success	0%	100%					
	Non-Success	0%	0%				0%	
	Withdrawal	0%	0%					
	Total Percent	0%	100%	100%			100%	
	Total Enrolled	0	1	4	3	2	3	
Middle E	astern							
	Success	0%	0%					
	Non-Success	0%	0%					
	Withdrawal	0%	0%					
	Total Percent	0%	0%				0%	
	Total Enrolled	0	0	0	0	0	0	
Native A	merican							
	Success	0%	0%					
	Non-Success	0%	0%					
	Withdrawal	0%	0%	0%	0%	0%	0%	

	Total Percent	0%	0%	0%	0%	0%	0%
	Total Enrolled	0	0	0	0	0	0
Pacific Is	slander						
	Success	0%	0%	0%	0%	0%	0%
	Non-Success	0%	0%	0%	0%	0%	0%
	Withdrawal	100%	0%	0%	0%	0%	0%
	Total Percent	100%	0%	0%	0%	0%	0%
	Total Enrolled	1	0	0	0	0	0
White							
	Success	100%	100%	100%	0%	0%	100%
	Non-Success	0%	0%	0%	0%	0%	0%
	Withdrawal	0%	0%	0%	0%	0%	0%
	Total Percent	100%	100%	100%	0%	0%	100%
	Total Enrolled	4	1	2	0	0	3