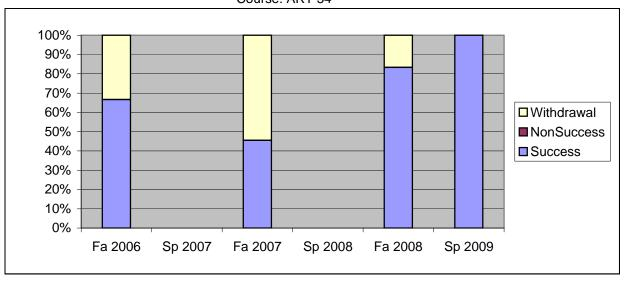
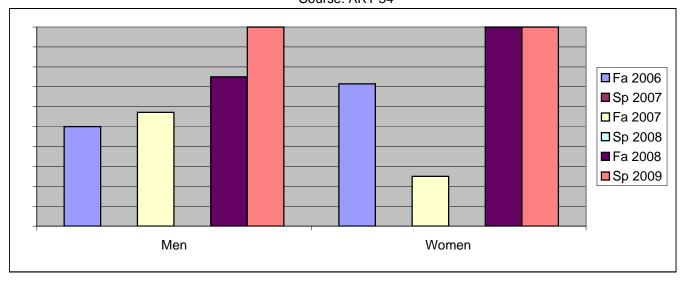
Chabot Success, Non-Success, and Withdrawal Rates By Semester Course: ART 54



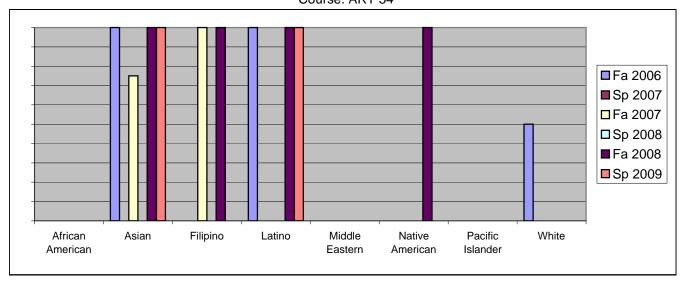
	Fa 2006	Sp 2007	Fa 2007	Sp 2008	Fa 2008	Sp 2009
Success	67%	0%	45%	0%	83%	100%
Non-Success	0%	0%	0%	0%	0%	0%
Withdrawal	33%	0%	55%	0%	17%	0%
Total Percent	100%	0%	100%	0%	100%	100%
Total Enrolled	9	0	11	0	6	4

Chabot Success Rates By Gender and Semester Course: ART 54



	Fa 2006	Sp 2007	Fa 2007	Sp 2008	Fa 2008	Sp 2009
Men		•		·		·
Success	50%	0%	57%	0%	75%	100%
Non-Success	0%	0%	0%	0%	0%	0%
Withdrawal	50%	0%	43%	0%	25%	0%
Total Percent	100%	0%	100%	0%	100%	100%
Total Enrolled	2	0	7	0	4	3
Women						
Success	71%	0%	25%	0%	100%	100%
Non-Success	0%	0%	0%	0%	0%	0%
Withdrawal	29%	0%	75%	0%	0%	0%
Total Percent	100%	0%	100%	0%	100%	100%
Total Enrolled	7	0	4	0	2	1

Chabot Success Rates By Ethnicity and Semester Course: ART 54



		Fa 2006	Sp 2007	Fa 2007	Sp 2008	Fa 2008	Sp 2009
African A	merican						
	Success	0%	0%	0%	0%	0%	0%
	Non-Success	0%	0%	0%	0%	0%	0%
	Withdrawal	0%	0%	100%	0%	0%	0%
	Total Percent	0%	0%	100%	0%	0%	0%
	Total Enrolled	0	0	1	0	0	0
Asian							
	Success	100%	0%	75%	0%	100%	100%
	Non-Success	0%	0%	0%	0%	0%	0%
	Withdrawal	0%	0%	25%	0%	0%	0%
	Total Percent	100%	0%	100%	0%	100%	100%
	Total Enrolled	1	0	4	0	2	1
Filipino							
	Success	0%	0%	100%	0%	100%	0%
	Non-Success	0%	0%	0%	0%	0%	0%
	Withdrawal	100%	0%	0%	0%	0%	0%
	Total Percent	100%	0%	100%	0%	100%	0%
	Total Enrolled	1	0	2	0	1	0
Latino							
	Success	100%	0%	0%	0%	100%	100%
	Non-Success	0%	0%	0%	0%	0%	0%
	Withdrawal	0%	0%	100%	0%	0%	0%
	Total Percent	100%	0%	100%	0%	100%	100%
	Total Enrolled	2	0	2	0	1	1
Middle E	astern						
	Success	0%	0%	0%	0%	0%	0%
	Non-Success	0%	0%	0%	0%	0%	0%
	Withdrawal	0%	0%	0%	0%	0%	0%
	Total Percent	0%	0%	0%	0%	0%	0%
	Total Enrolled	0	0	0	0	0	0
Native A	merican						
	Success	0%	0%	0%	0%	100%	0%
	Non-Success	0%	0%	0%	0%	0%	0%
	Withdrawal	0%	0%	0%	0%	0%	0%

	Total Percent	0%	0%	0%	0%	100%	0%
	Total Enrolled	0	0	0	0	1	0
Pacific Is	slander						
	Success	0%	0%	0%	0%	0%	0%
	Non-Success	0%	0%	0%	0%	0%	0%
	Withdrawal	0%	0%	0%	0%	0%	0%
	Total Percent	0%	0%	0%	0%	0%	0%
	Total Enrolled	0	0	0	0	0	0
White	Total Enrolled	0	0	0	0	0	0
White	Total Enrolled Success	0 50%	0 0%	0 0%	0 0%	0 0%	0
White			-	-	-	-	-
White	Success	50%	0%	0%	0%	0%	0%
White	Success Non-Success	50% 0%	0% 0%	0% 0%	0% 0%	0% 0%	0% 0%