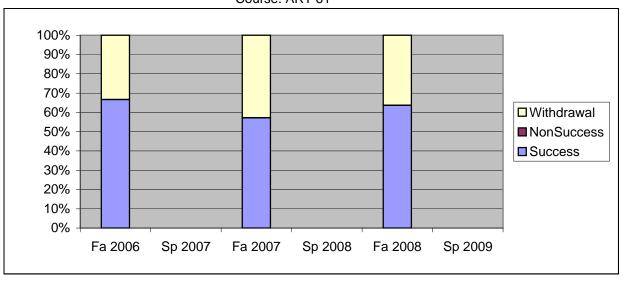
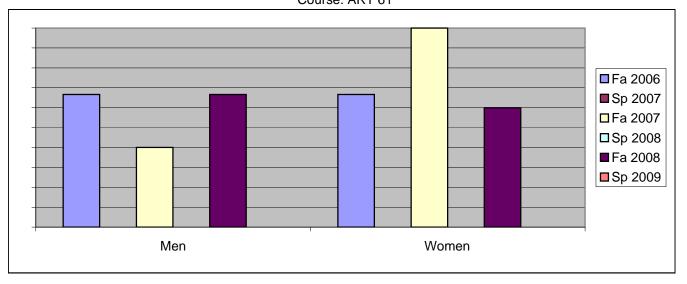
Chabot Success, Non-Success, and Withdrawal Rates By Semester Course: ART 61



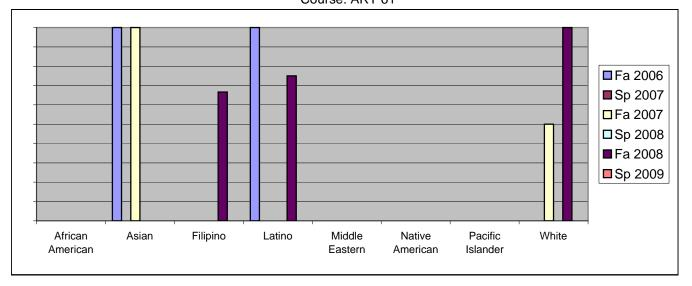
	Fa 2006	Sp 2007	Fa 2007	Sp 2008	Fa 2008	Sp 2009
Success	67%	0%	57%	0%	64%	0%
Non-Success	0%	0%	0%	0%	0%	0%
Withdrawal	33%	0%	43%	0%	36%	0%
Total Percent	100%	0%	100%	0%	100%	0%
Total Enrolled	9	0	7	0	11	0

Chabot Success Rates By Gender and Semester Course: ART 61



	Fa 2006	Sp 2007	Fa 2007	Sp 2008	Fa 2008	Sp 2009
Men		•		•		•
Success	67%	0%	40%	0%	67%	0%
Non-Success	0%	0%	0%	0%	0%	0%
Withdrawal	33%	0%	60%	0%	33%	0%
Total Percent	100%	0%	100%	0%	100%	0%
Total Enrolled	3	0	5	0	6	0
Women						
Success	67%	0%	100%	0%	60%	0%
Non-Success	0%	0%	0%	0%	0%	0%
Withdrawal	33%	0%	0%	0%	40%	0%
Total Percent	100%	0%	100%	0%	100%	0%
Total Enrolled	6	0	2	0	5	0

Chabot Success Rates By Ethnicity and Semester Course: ART 61



		Fa 2006	Sp 2007	Fa 2007	Sp 2008	Fa 2008	Sp 2009
African A	merican						
	Success	0%			0%		
	Non-Success	0%			0%		
	Withdrawal	0%	0%	0%	0%	0%	0%
	Total Percent	0%					0%
	Total Enrolled	0	0	0	0	0	0
Asian							
	Success	100%			0%		
	Non-Success	0%	0%		0%		
	Withdrawal	0%	0%	0%	0%	100%	0%
	Total Percent	100%	0%	100%	0%	100%	0%
	Total Enrolled	3	0	1	0	2	0
Filipino							
	Success	0%	0%	0%	0%	67%	0%
	Non-Success	0%	0%	0%	0%	0%	0%
	Withdrawal	0%	0%	100%	0%	33%	0%
	Total Percent	0%	0%	100%	0%	100%	0%
	Total Enrolled	0	0	1	0	3	0
Latino							
	Success	100%	0%	0%	0%	75%	0%
	Non-Success	0%	0%	0%	0%	0%	0%
	Withdrawal	0%	0%	0%	0%	25%	0%
	Total Percent	100%	0%	0%	0%	100%	0%
	Total Enrolled	2	0	0	0	4	0
Middle E	astern						
	Success	0%	0%	0%	0%	0%	0%
	Non-Success	0%	0%	0%	0%	0%	0%
	Withdrawal	0%	0%	0%	0%	0%	0%
	Total Percent	0%	0%	0%	0%	0%	0%
	Total Enrolled	0	0	0	0	0	0
Native Ar	merican						
	Success	0%	0%	0%	0%	0%	0%
	Non-Success	0%	0%	0%	0%	0%	0%
	Withdrawal	0%	0%	0%	0%	0%	0%

	Total Percent	0%	0%	0%	0%	0%	0%
	Total Enrolled	0	0	0	0	0	0
Pacific Is	lander						
	Success	0%	0%	0%	0%	0%	0%
	Non-Success	0%	0%	0%	0%	0%	0%
	Withdrawal	0%	0%	0%	0%	0%	0%
	Total Percent	0%	0%	0%	0%	0%	0%
	Total Enrolled	0	0	0	0	0	0
White							
wnite							
wnite	Success	0%	0%	50%	0%	100%	0%
white	Success Non-Success	0% 0%	0% 0%	50% 0%	0% 0%	100% 0%	0% 0%
wnite							
wnite	Non-Success	0%	0%	0%	0%	0%	0%