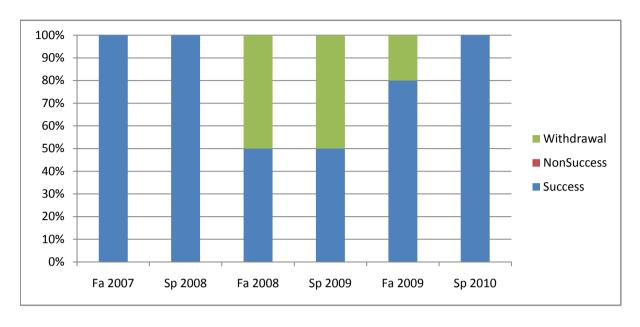
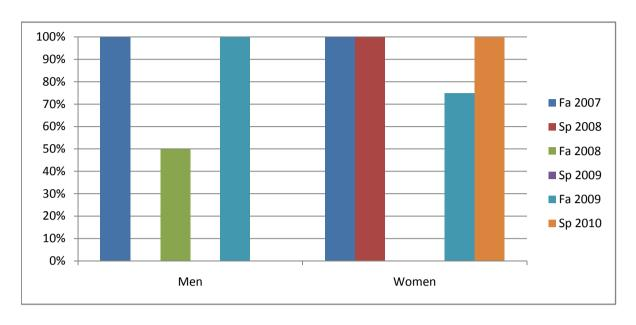
Chabot Success, Non-Success, and Withdrawal Rates By Semester Course: ART 12D



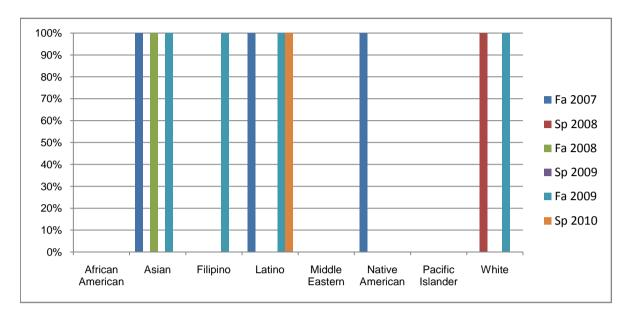
	Fa 2007	Sp 2008	Fa 2008	Sp 2009	Fa 2009	Sp 2010
Success	100%	100%	50%	50%	80%	100%
Non-Success	0%	0%	0%	0%	0%	0%
Withdrawal	0%	0%	50%	50%	20%	0%
Total Percent	100%	100%	100%	100%	100%	100%
Total Enrolled	4	2	2	2	5	1

Chabot Success Rates By Gender and Semester Course: ART 12D



	Fa 2007	Sp 2008	Fa 2008	Sp 2009	Fa 2009	Sp 2010
Men		•		•		•
Success	100%	0%	50%	0%	100%	0%
Non-Success	0%	0%	0%	0%	0%	0%
Withdrawal	0%	0%	50%	100%	0%	0%
Total Percent	100%	0%	100%	100%	100%	0%
Total Enrolled	1	0	2	1	1	0
Women						
Success	100%	100%	0%	0%	75%	100%
Non-Success	0%	0%	0%	0%	0%	0%
Withdrawal	0%	0%	0%	0%	25%	0%
Total Percent	100%	100%	0%	0%	100%	100%
Total Enrolled	3	2	0	0	4	1

Chabot Success Rates By Ethnicity and Semester Course: ART 12D



		Fa 2007	Sp 2008	Fa 2008	Sp 2009	Fa 2009	Sp 2010
African American							
	Success	0%	0%	0%	0%	0%	0%
	Non-Success	0%	0%	0%	0%	0%	0%
	Withdrawal	0%	0%	0%	0%	0%	0%
	Total Percent	0%	0%	0%	0%	0%	0%
	Total Enrolled	0	0	0	0	0	0
Asian							
	Success	100%	0%	100%	0%	100%	0%
	Non-Success	0%	0%	0%	0%	0%	0%
	Withdrawal	0%	0%	0%	0%	0%	0%
	Total Percent	100%	0%	100%	0%	100%	0%
	Total Enrolled	2	0	1	0	1	0
Filipino							
	Success	0%	0%	0%	0%	100%	0%
	Non-Success	0%	0%	0%	0%	0%	0%
	Withdrawal	0%	0%	0%	0%	0%	0%
	Total Percent	0%	0%	0%	0%		0%
	Total Enrolled	0	0	0	0	1	0
Latino							
	Success	100%	0%	0%	0%		100%
	Non-Success	0%	0%	0%	0%		0%
	Withdrawal	0%	0%	0%	0%		0%
	Total Percent	100%	0%	0%	0%		100%
	Total Enrolled	1	0	0	0	1	1
Middle Eastern							
	Success	0%	0%	0%	0%		
	Non-Success	0%	0%	0%	0%		0%
	Withdrawal	0%	0%	0%	0%	0%	0%

	Total Percent	0%	0%	0%	0%	0%	0%
	Total Enrolled	0	0	0	0	0	0
Native Ar	merican						
	Success	100%	0%	0%	0%	0%	0%
	Non-Success	0%	0%	0%	0%	0%	0%
	Withdrawal	0%	0%	0%	0%	0%	0%
	Total Percent	100%	0%	0%	0%	0%	0%
	Total Enrolled	1	0	0	0	0	0
Pacific Is	lander						
	Success	0%	0%	0%	0%	0%	0%
	Non-Success	0%	0%	0%	0%	0%	0%
	Withdrawal	0%	0%	0%	0%	0%	0%
	Total Percent	0%	0%	0%	0%	0%	0%
	Total Enrolled	0	0	0	0	0	0
White							
	Success	0%	100%	0%	0%	100%	0%
	Non-Success	0%	0%	0%	0%	0%	0%
	Withdrawal	0%	0%	100%	100%	0%	0%
	Total Percent	0%	100%	100%	100%	100%	0%
	Total Enrolled	0	1	1	1	1	0