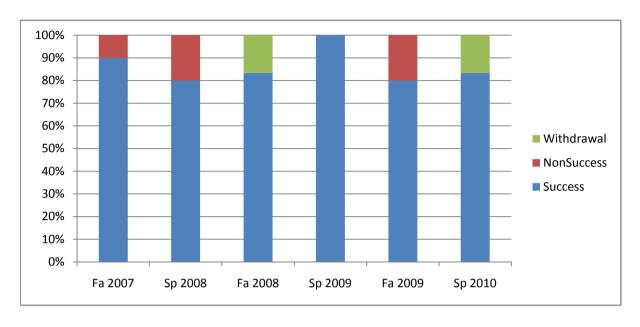
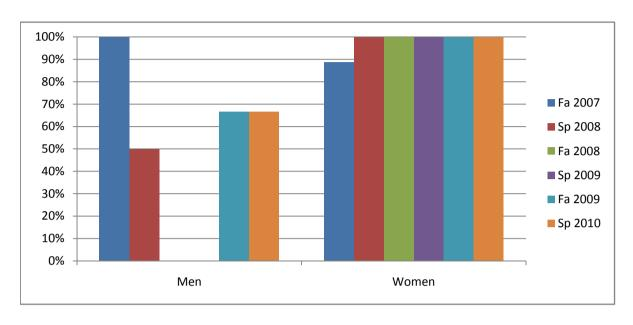
Chabot Success, Non-Success, and Withdrawal Rates By Semester Course: ART 16C



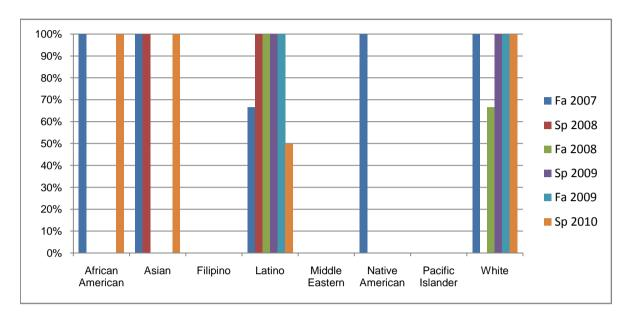
	Fa 2007	Sp 2008	Fa 2008	Sp 2009	Fa 2009	Sp 2010
Success	90%	80%	83%	100%	80%	83%
Non-Success	10%	20%	0%	0%	20%	0%
Withdrawal	0%	0%	17%	0%	0%	17%
Total Percent	100%	100%	100%	100%	100%	100%
Total Enrolled	10	5	6	4	5	6

Chabot Success Rates By Gender and Semester Course: ART 16C



	Fa 2007	Sp 2008	Fa 2008	Sp 2009	Fa 2009	Sp 2010
Men		•		•		•
Success	100%	50%	0%	0%	67%	67%
Non-Success	0%	50%	0%	0%	33%	0%
Withdrawal	0%	0%	100%	0%	0%	33%
Total Percent	100%	100%	100%	0%	100%	100%
Total Enrolled	1	2	1	0	3	3
Women						
Success	89%	100%	100%	100%	100%	100%
Non-Success	11%	0%	0%	0%	0%	0%
Withdrawal	0%	0%	0%	0%	0%	0%
Total Percent	100%	100%	100%	100%	100%	100%
Total Enrolled	9	3	5	4	1	3

Chabot Success Rates By Ethnicity and Semester Course: ART 16C



		Fa 2007	Sp 2008	Fa 2008	Sp 2009	Fa 2009	Sp 2010
African American							
	Success	100%	0%	0%	0%	0%	100%
	Non-Success	0%	0%	0%	0%	0%	0%
	Withdrawal	0%	0%	0%	0%	0%	0%
	Total Percent	100%	0%	0%	0%	0%	100%
	Total Enrolled	1	0	0	0	0	1
Asian							
	Success	100%	100%	0%	0%	0%	100%
	Non-Success	0%	0%	0%	0%	100%	0%
	Withdrawal	0%	0%	0%	0%	0%	0%
	Total Percent	100%	100%	0%	0%	100%	100%
	Total Enrolled	1	1	0	0	1	2
Filipino							
	Success	0%	0%	0%	0%	0%	0%
	Non-Success	0%	0%	0%	0%	0%	0%
	Withdrawal	0%	0%	0%	0%	0%	0%
	Total Percent	0%	0%	0%	0%	0%	0%
	Total Enrolled	0	0	0	0	0	0
Latino							
	Success	67%	100%	100%	100%	100%	50%
	Non-Success	33%	0%	0%	0%	0%	0%
	Withdrawal	0%	0%	0%	0%	0%	50%
	Total Percent	100%	100%	100%	100%	100%	100%
	Total Enrolled	3	3	1	1	2	2
Middle Eastern							
	Success	0%	0%	0%	0%	0%	0%
	Non-Success	0%	0%	0%	0%	0%	0%
	Withdrawal	0%	0%	0%	0%	0%	0%

	Total Percent	0%	0%	0%	0%	0%	0%
	Total Enrolled	0	0	0	0	0	0
Native Ar	nerican						
	Success	100%	0%	0%	0%	0%	0%
	Non-Success	0%	0%	0%	0%	0%	0%
	Withdrawal	0%	0%	0%	0%	0%	0%
	Total Percent	100%	0%	0%	0%	0%	0%
	Total Enrolled	1	0	0	0	0	0
Pacific Is	lander						
	Success	0%	0%	0%	0%	0%	0%
	Non-Success	0%	0%	0%	0%	0%	0%
	Withdrawal	0%	0%	0%	0%	0%	0%
	Total Percent	0%	0%	0%	0%	0%	0%
	Total Enrolled	0	0	0	0	0	0
White							
	Success	100%	0%	67%	100%	100%	100%
	Non-Success	0%	100%	0%	0%	0%	0%
	Withdrawal	0%	0%	33%	0%	0%	0%
	Total Percent	100%	100%	100%	100%	100%	100%
	Total Enrolled	1	1	3	2	1	1