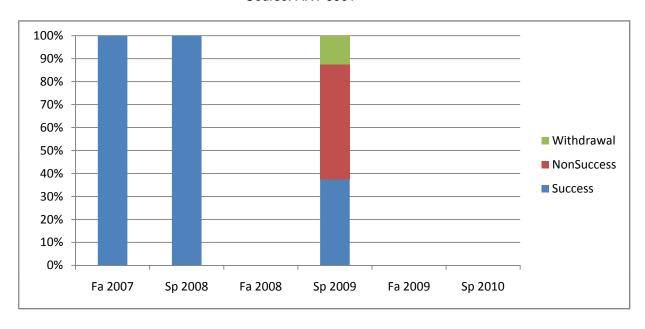
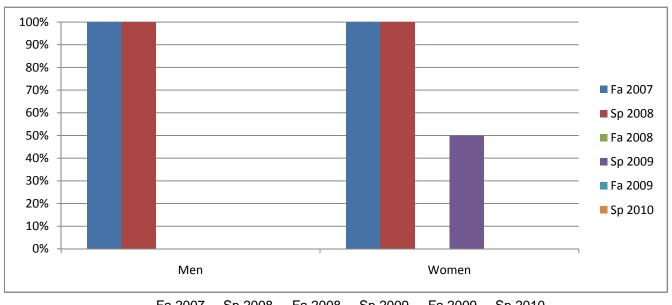
Chabot Success, Non-Success, and Withdrawal Rates By Semester Course: ART 9901



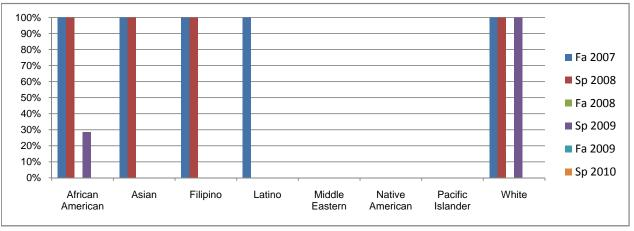
	Fa 2007	Sp 2008	Fa 2008	Sp 2009	Fa 2009	Sp 2010
Success	100%	100%	0%	38%	0%	0%
Non-Success	0%	0%	0%	50%	0%	0%
Withdrawal	0%	0%	0%	13%	0%	0%
Total Percent	100%	100%	0%	100%	0%	0%
Total Enrolled	13	14	0	8	0	0

Chabot Success Rates By Gender and Semester Course: ART 9901



	Fa 2007	Sp 2008	Fa 2008	Sp 2009	Fa 2009	Sp 2010
Men						
Success	100%	100%	0%	0%	0%	0%
Non-Success	0%	0%	0%	100%	0%	0%
Withdrawal	0%	0%	0%	0%	0%	0%
Total Percent	100%	100%	0%	100%	0%	0%
Total Enrolled	3	4	0	2	0	0
Women						
Success	100%	100%	0%	50%	0%	0%
Non-Success	0%	0%	0%	33%	0%	0%
Withdrawal	0%	0%	0%	17%	0%	0%
Total Percent	100%	100%	0%	100%	0%	0%
Total Enrolled	9	8	0	6	0	0

Chabot Success Rates By Ethnicity and Semester Course: ART 9901



		Fa 2007	Sp 2008	Fa 2008	Sp 2009	Fa 2009	Sp 2010
African Ar							
	Success	100%	100%	0%	29%	0%	0%
	Non-Success	0%	0%	0%	57%	0%	0%
	Withdrawal	0%	0%	0%	14%	0%	0%
	Total Percent	100%	100%	0%	100%	0%	0%
	Total Enrolled	1	1	0	7	0	0
Asian							
	Success	100%	100%	0%	0%	0%	0%
	Non-Success	0%	0%	0%	0%	0%	0%
	Withdrawal	0%	0%	0%	0%	0%	0%
	Total Percent	100%	100%	0%	0%	0%	0%
	Total Enrolled	2	2	0	0	0	0
Filipino							
•	Success	100%	100%	0%	0%	0%	0%
	Non-Success	0%	0%	0%	0%	0%	0%
	Withdrawal	0%	0%	0%	0%	0%	0%
	Total Percent	100%	100%	0%	0%	0%	0%
	Total Enrolled	1	1	0	0	0	0
Latino		•	•	•	•	•	•
	Success	100%	0%	0%	0%	0%	0%
	Non-Success	0%	0%	0%	0%	0%	0%
	Withdrawal	0%	0%	0%	0%	0%	0%
	Total Percent	100%	0%	0%	0%	0%	0%
	Total Enrolled	1	0	0	0	0	0
Middle Ea		•	Ū	Ū	Ū	Ū	U
madic La	Success	0%	0%	0%	0%	0%	0%
	Non-Success	0%	0%	0%	0%	0%	0%
	Withdrawal	0%	0%	0%	0%	0%	0%
	Total Percent	0%	0%	0%	0%	0%	0%
	Total Fercent Total Enrolled	0 %	0%	0 %	0%	0 %	0 %
Native Am		U	U	U	U	U	U
Native Am	Success	0%	0%	0%	0%	0%	0%
	Non-Success	0% 0%	0% 0%	0% 0%	0% 0%	0% 0%	0%
	Withdrawal						0%
	Total Percent	0%	0%	0%	0%	0%	0%
D	Total Enrolled	0	0	0	0	0	0
Pacific Isla		00/	00/	00/	00/	00/	00/
	Success	0%	0%	0%	0%	0%	0%
	Non-Success	0%	0%	0%	0%	0%	0%
	Withdrawal	0%	0%	0%	0%	0%	0%
	Total Percent	0%	0%	0%	0%	0%	0%
	Total Enrolled	0	0	0	0	0	0
White							
	Success	100%	100%	0%	100%	0%	0%
	Non-Success	0%	0%	0%	0%	0%	0%
	Withdrawal	0%	0%	0%	0%	0%	0%
	Total Percent	100%	100%	0%	100%	0%	0%
	Total Enrolled	8	10	0	1	0	0