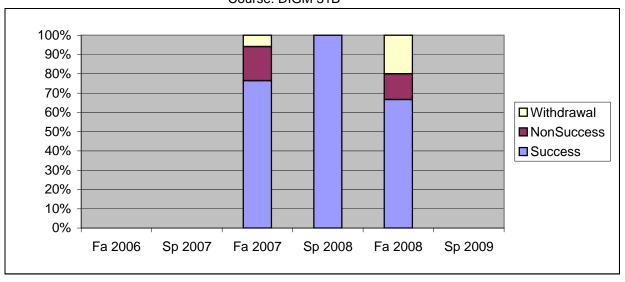
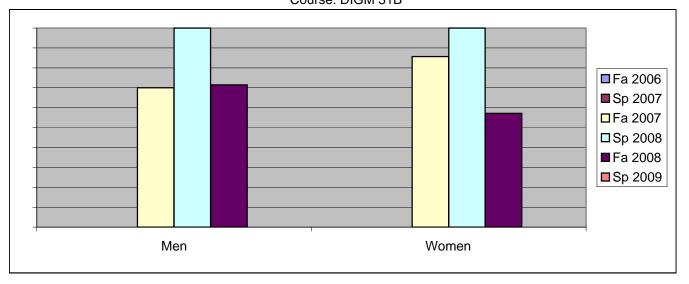
Chabot Success, Non-Success, and Withdrawal Rates By Semester Course: DIGM 31B



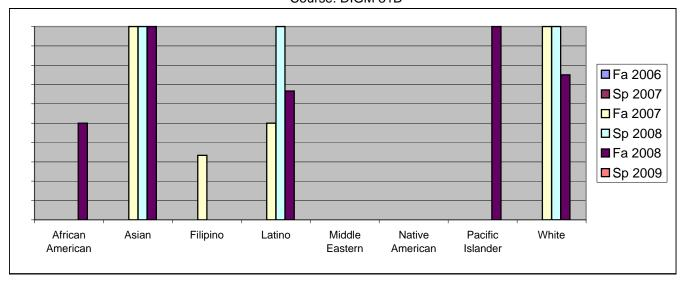
	Fa 2006	Sp 2007	Fa 2007	Sp 2008	Fa 2008	Sp 2009
Success	0%	0%	76%	100%	67%	0%
Non-Success	0%	0%	18%	0%	13%	0%
Withdrawal	0%	0%	6%	0%	20%	0%
Total Percent	0%	0%	100%	100%	100%	0%
Total Enrolled	0	0	17	11	15	0

Chabot Success Rates By Gender and Semester Course: DIGM 31B



	Fa 2006	Sp 2007	Fa 2007	Sp 2008	Fa 2008	Sp 2009
Men		•		·		•
Success	0%	0%	70%	100%	71%	0%
Non-Success	0%	0%	20%	0%	14%	0%
Withdrawal	0%	0%	10%	0%	14%	0%
Total Percent	0%	0%	100%	100%	100%	0%
Total Enrolled	0	0	10	5	7	0
Women						
Success	0%	0%	86%	100%	57%	0%
Non-Success	0%	0%	14%	0%	14%	0%
Withdrawal	0%	0%	0%	0%	29%	0%
Total Percent	0%	0%	100%	100%	100%	0%
Total Enrolled	0	0	7	6	7	0

Chabot Success Rates By Ethnicity and Semester Course: DIGM 31B



		Fa 2006	Sp 2007	Fa 2007	Sp 2008	Fa 2008	Sp 2009
African A	merican						
	Success	0%	0%	0%	0%	50%	0%
	Non-Success	0%	0%	0%	0%	0%	0%
	Withdrawal	0%	0%	0%	0%	50%	0%
	Total Percent	0%	0%	0%	0%	100%	0%
	Total Enrolled	0	0	0	0	2	0
Asian							
	Success	0%	0%	100%	100%	100%	0%
	Non-Success	0%	0%	0%	0%	0%	0%
	Withdrawal	0%	0%	0%	0%	0%	0%
	Total Percent	0%	0%	100%	100%	100%	0%
	Total Enrolled	0	0	9	2	3	0
Filipino							
	Success	0%	0%	33%	0%	0%	0%
	Non-Success	0%	0%	67%	0%	0%	0%
	Withdrawal	0%	0%	0%	0%	100%	0%
	Total Percent	0%	0%	100%	0%	100%	0%
	Total Enrolled	0	0	3	0	2	0
Latino							
	Success	0%	0%	50%	100%	67%	0%
	Non-Success	0%	0%	0%	0%	33%	0%
	Withdrawal	0%	0%	50%	0%	0%	0%
	Total Percent	0%	0%	100%	100%	100%	0%
	Total Enrolled	0	0	2	2	3	0
Middle Eastern							
	Success	0%	0%	0%	0%	0%	0%
	Non-Success	0%	0%	0%	0%	0%	0%
	Withdrawal	0%	0%	0%	0%	0%	0%

	Total Percent	0%	0%	0%	0%	0%	0%
	Total Enrolled	0	0	0	0	0	0
Native American							
	Success	0%	0%	0%	0%	0%	0%
	Non-Success	0%	0%	0%	0%	0%	0%
	Withdrawal	0%	0%	0%	0%	0%	0%
	Total Percent	0%	0%	0%	0%	0%	0%
	Total Enrolled	0	0	0	0	0	0
Pacific Is	slander						
	Success	0%	0%	0%	0%	100%	0%
	Non-Success	0%	0%	0%	0%	0%	0%
	Withdrawal	0%	0%	0%	0%	0%	0%
	Total Percent	0%	0%	0%	0%	100%	0%
	Total Enrolled	0	0	0	0	1	0
White							
	Success	0%	0%	100%	100%	75%	0%
	Non-Success	0%	0%	0%	0%	25%	0%
	Withdrawal	0%	0%	0%	0%	0%	0%
	Total Percent	0%	0%	100%	100%	100%	0%
	Total Enrolled	0	0	1	6	4	0