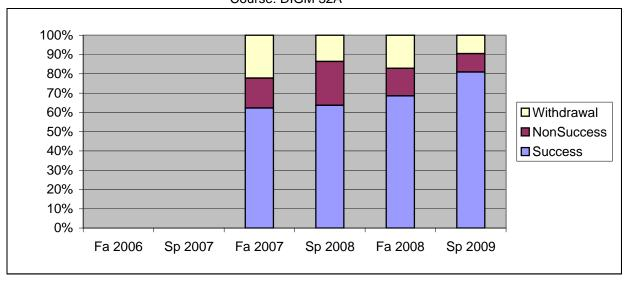
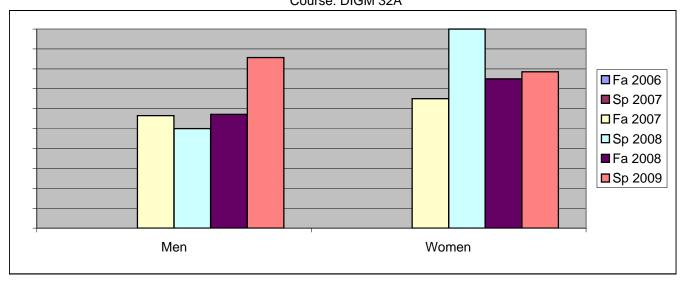
Chabot Success, Non-Success, and Withdrawal Rates By Semester Course: DIGM 32A



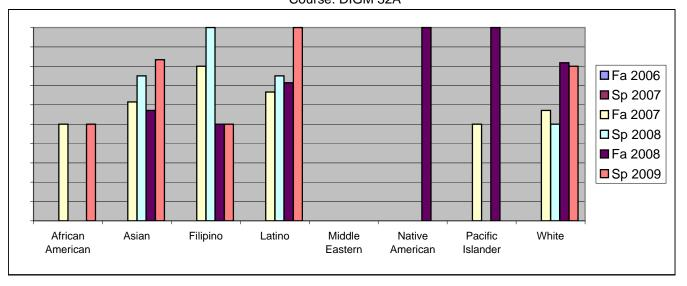
	Fa 2006	Sp 2007	Fa 2007	Sp 2008	Fa 2008	Sp 2009
Success	0%	0%	62%	64%	69%	81%
Non-Success	0%	0%	16%	23%	14%	10%
Withdrawal	0%	0%	22%	14%	17%	10%
Total Percent	0%	0%	100%	100%	100%	100%
Total Enrolled	0	0	45	22	35	21

Chabot Success Rates By Gender and Semester Course: DIGM 32A



	Fa 2006	Sp 2007	Fa 2007	Sp 2008	Fa 2008	Sp 2009
Men		•		·		•
Success	0%	0%	57%	50%	57%	86%
Non-Success	0%	0%	22%	31%	21%	14%
Withdrawal	0%	0%	22%	19%	21%	0%
Total Percent	0%	0%	100%	100%	100%	100%
Total Enrolled	0	0	23	16	14	7
Women						
Success	0%	0%	65%	100%	75%	79%
Non-Success	0%	0%	10%	0%	10%	7%
Withdrawal	0%	0%	25%	0%	15%	14%
Total Percent	0%	0%	100%	100%	100%	100%
Total Enrolled	0	0	20	6	20	14

Chabot Success Rates By Ethnicity and Semester Course: DIGM 32A



		Fa 2006	Sp 2007	Fa 2007	Sp 2008	Fa 2008	Sp 2009
African A	merican						
	Success	0%	0%	50%	0%	0%	50%
	Non-Success	0%	0%	0%	67%	0%	0%
	Withdrawal	0%	0%	50%	33%		50%
	Total Percent	0%	0%	100%	100%	100%	100%
	Total Enrolled	0	0	2	3	1	2
Asian							
	Success	0%	0%	62%	75%	57%	83%
	Non-Success	0%	0%	15%	0%	14%	0%
	Withdrawal	0%	0%	23%	25%	29%	17%
	Total Percent	0%	0%	100%	100%	100%	100%
	Total Enrolled	0	0	13	4	7	6
Filipino							
	Success	0%	0%	80%	100%	50%	50%
	Non-Success	0%	0%	20%	0%	50%	50%
	Withdrawal	0%	0%	0%	0%	0%	0%
	Total Percent	0%	0%	100%	100%	100%	100%
	Total Enrolled	0	0	5	3	2	2
Latino							
	Success	0%	0%	67%	75%	71%	100%
	Non-Success	0%	0%	17%	25%	0%	0%
	Withdrawal	0%	0%	17%	0%	29%	0%
	Total Percent	0%	0%	100%	100%	100%	100%
	Total Enrolled	0	0	6	8	7	3
Middle E	astern						
	Success	0%	0%	0%	0%	0%	0%
	Non-Success	0%	0%	0%	0%	0%	0%
	Withdrawal	0%	0%	0%	0%	0%	0%
	Total Percent	0%	0%	0%	0%	0%	0%
	Total Enrolled	0	0	0	0	0	0
Native Ar	merican						
	Success	0%	0%		0%		
	Non-Success	0%	0%		0%		
	Withdrawal	0%	0%	0%	0%	0%	0%

	Total Percent	0%	0%	0%	0%	100%	0%
	Total Enrolled	0	0	0	0	1	0
Pacific Is	slander						
	Success	0%	0%	50%	0%	100%	0%
	Non-Success	0%	0%	0%	0%	0%	0%
	Withdrawal	0%	0%	50%	100%	0%	0%
	Total Percent	0%	0%	100%	100%	100%	0%
	Total Enrolled	0	0	2	1	2	0
White							
	Success	0%	0%	57%	50%	82%	80%
	Non-Success	0%	0%	21%	50%	9%	20%
	Withdrawal	0%	0%	21%	0%	9%	0%
	Total Percent	0%	0%	100%	100%	100%	100%