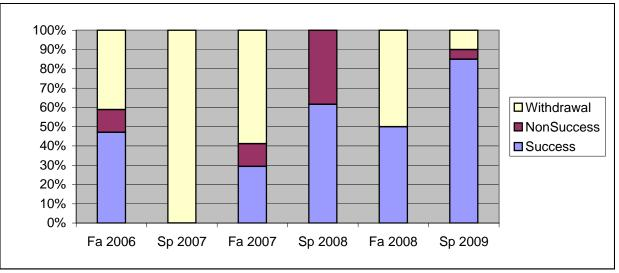
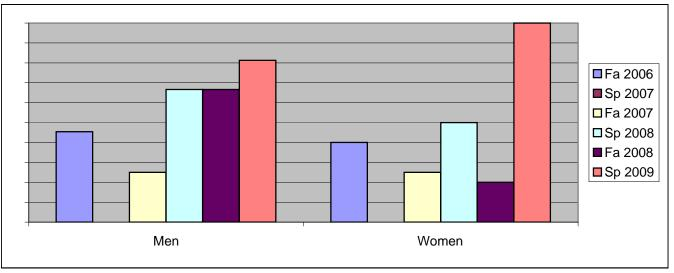
Chabot Success, Non-Success, and Withdrawal Rates By Semester Course: DIGM 36A



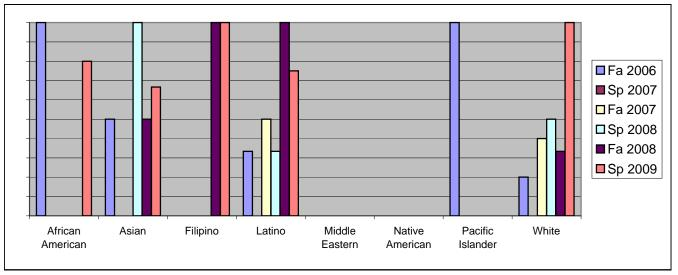
	Fa 2006	Sp 2007	Fa 2007	Sp 2008	Fa 2008	Sp 2009
Success	47%	0%	29%	62%	50%	85%
Non-Success	12%	0%	12%	38%	0%	5%
Withdrawal	41%	100%	59%	0%	50%	10%
Total Percent	100%	100%	100%	100%	100%	100%
Total Enrolled	17	2	17	13	14	20

Chabot Success Rates By Gender and Semester Course: DIGM 36A



	Fa 2006	Sp 2007	Fa 2007	Sp 2008	Fa 2008	Sp 2009
Men						
Success	45%	0%	25%	67%	67%	81%
Non-Success	18%	0%	17%	33%	0%	6%
Withdrawal	36%	100%	58%	0%	33%	13%
Total Percent	100%	100%	100%	100%	100%	100%
Total Enrolled	11	2	12	9	9	16
Women						
Success	40%	0%	25%	50%	20%	100%
Non-Success	0%	0%	0%	50%	0%	0%
Withdrawal	60%	0%	75%	0%	80%	0%
Total Percent	100%	0%	100%	100%	100%	100%
Total Enrolled	5	0	4	4	5	4

Chabot Success Rates By Ethnicity and Semester Course: DIGM 36A



		Fa 2006	Sp 2007	Fa 2007	Sp 2008	Fa 2008	Sp 2009	
African American								
	Success	100%	0%	0%	0%	0%	80%	
	Non-Success	0%	0%	0%	0%	0%	20%	
	Withdrawal	0%	0%	100%	0%	100%	0%	
	Total Percent	100%	0%	100%	0%	100%	100%	
	Total Enrolled	3	0	2	0	2	5	
Asian								
	Success	50%	0%	0%	100%	50%	67%	
	Non-Success	0%	0%	0%	0%	0%	0%	
	Withdrawal	50%	0%	100%	0%	50%	33%	
	Total Percent	100%	0%	100%	100%	100%	100%	
	Total Enrolled	2	0	3	4	4	3	
Filipino								
	Success	0%	0%	0%	0%	100%	100%	
	Non-Success	0%	0%	0%	100%	0%	0%	
	Withdrawal	0%	100%	100%	0%	0%	0%	
	Total Percent	0%	100%	100%	100%	100%	100%	
	Total Enrolled	0	1	1	1	1	2	
Latino								
	Success	33%	0%	50%	33%	100%	75%	
	Non-Success	67%	0%	25%	67%	0%	0%	
	Withdrawal	0%	0%	25%	0%	0%	25%	
	Total Percent	100%	0%	100%	100%	100%	100%	
	Total Enrolled	3	0	4	3	1	4	
Middle Eastern								
	Success	0%	0%	0%	0%	0%	0%	
	Non-Success	0%	0%	0%	0%	0%	0%	
	Withdrawal	0%	0%	0%	0%	0%	0%	
	Total Percent	0%	0%	0%	0%	0%	0%	
	Total Enrolled	0	0	0	0	0	0	
Native American								
	Success	0%	0%	0%	0%	0%	0%	
	Non-Success	0%	0%	0%	0%	0%	0%	
	Withdrawal	0%	0%	0%	0%	0%	0%	

	Total Percent	0%	0%	0%	0%	0%	0%
	Total Enrolled	0	0	0	0	0	0
Pacific Is	slander						
	Success	100%	0%	0%	0%	0%	0%
	Non-Success	0%	0%	0%	0%	0%	0%
	Withdrawal	0%	0%	0%	0%	0%	0%
	Total Percent	100%	0%	0%	0%	0%	0%
	Total Enrolled	1	0	0	0	0	0
White							
	Success	20%	0%	40%	50%	33%	100%
	Non-Success	0%	0%	20%	50%	0%	0%
	Withdrawal	80%	0%	40%	0%	67%	0%
	Total Percent	100%	0%	100%	100%	100%	100%
	Total Enrolled	5	0	5	2	3	4