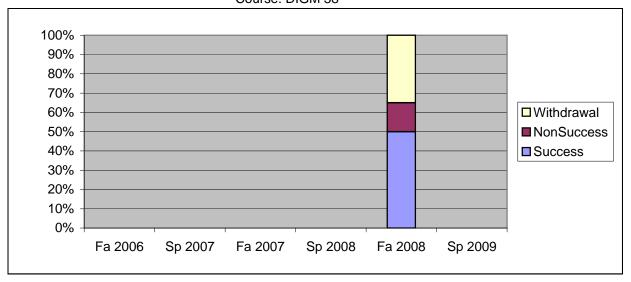
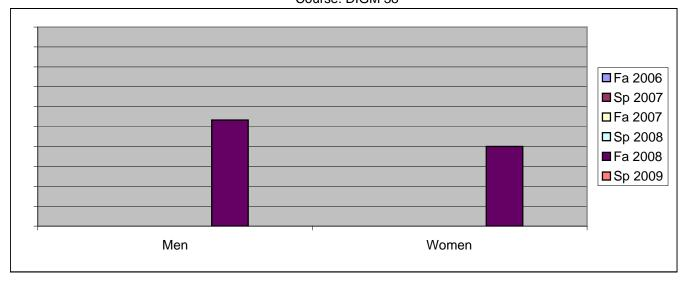
Chabot Success, Non-Success, and Withdrawal Rates By Semester Course: DIGM 38



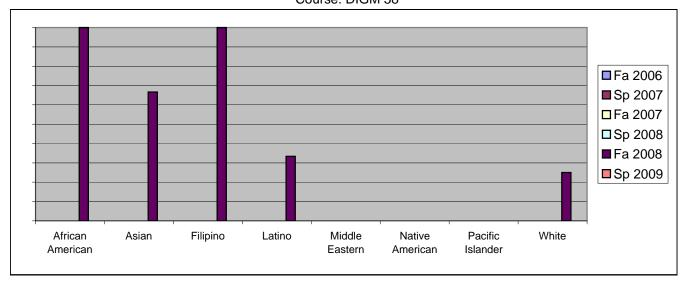
	Fa 2006	Sp 2007	Fa 2007	Sp 2008	Fa 2008	Sp 2009
Success	0%	0%	0%	0%	50%	0%
Non-Success	0%	0%	0%	0%	15%	0%
Withdrawal	0%	0%	0%	0%	35%	0%
Total Percent	0%	0%	0%	0%	100%	0%
Total Enrolled	0	0	0	0	20	0

Chabot Success Rates By Gender and Semester Course: DIGM 38



	Fa 2006	Sp 2007	Fa 2007	Sp 2008	Fa 2008	Sp 2009
Men		•		•		•
Success	0%	0%	0%	0%	53%	0%
Non-Success	0%	0%	0%	0%	7%	0%
Withdrawal	0%	0%	0%	0%	40%	0%
Total Percent	0%	0%	0%	0%	100%	0%
Total Enrolled	0	0	0	0	15	0
Women						
Success	0%	0%	0%	0%	40%	0%
Non-Success	0%	0%	0%	0%	40%	0%
Withdrawal	0%	0%	0%	0%	20%	0%
Total Percent	0%	0%	0%	0%	100%	0%
Total Enrolled	0	0	0	0	5	0

Chabot Success Rates By Ethnicity and Semester Course: DIGM 38



		Fa 2006	Sp 2007	Fa 2007	Sp 2008	Fa 2008	Sp 2009	
African American								
	Success	0%			0%			
	Non-Success	0%			0%			
	Withdrawal	0%	0%	0%	0%			
	Total Percent	0%					0%	
	Total Enrolled	0	0	0	0	1	0	
Asian								
	Success	0%						
	Non-Success	0%	0%		0%	33%		
	Withdrawal	0%	0%	0%	0%	0%	0%	
	Total Percent	0%	0%	0%	0%	100%	0%	
	Total Enrolled	0	0	0	0	3	0	
Filipino								
	Success	0%	0%	0%	0%	100%	0%	
	Non-Success	0%	0%	0%	0%	0%	0%	
	Withdrawal	0%	0%	0%	0%	0%	0%	
	Total Percent	0%	0%	0%	0%	100%	0%	
	Total Enrolled	0	0	0	0	3	0	
Latino								
	Success	0%	0%	0%	0%	33%	0%	
	Non-Success	0%	0%	0%	0%	11%	0%	
	Withdrawal	0%	0%	0%	0%	56%	0%	
	Total Percent	0%	0%	0%	0%	100%	0%	
	Total Enrolled	0	0	0	0	9	0	
Middle Eastern								
	Success	0%	0%	0%	0%	0%	0%	
	Non-Success	0%	0%	0%	0%	0%	0%	
	Withdrawal	0%	0%	0%	0%	0%	0%	
	Total Percent	0%	0%	0%	0%	0%	0%	
	Total Enrolled	0	0	0	0	0	0	
Native American								
	Success	0%	0%	0%	0%	0%	0%	
	Non-Success	0%	0%	0%	0%	0%	0%	
	Withdrawal	0%	0%	0%	0%	0%	0%	

	Total Percent	0%	0%	0%	0%	0%	0%
	Total Enrolled	0	0	0	0	0	0
<b>Pacific</b>	Islander						
	Success	0%	0%	0%	0%	0%	0%
	Non-Success	0%	0%	0%	0%	0%	0%
	Withdrawal	0%	0%	0%	0%	0%	0%
	Total Percent	0%	0%	0%	0%	0%	0%
	Total Enrolled	0	0	0	0	0	0
White							
	Success	0%	0%	0%	0%	25%	0%
	Non-Success	0%	0%	0%	0%	25%	0%
	Withdrawal	0%	0%	0%	0%	50%	0%
	Total Percent	0%	0%	0%	0%	100%	0%
	Total Enrolled	0	0	0	0	4	0