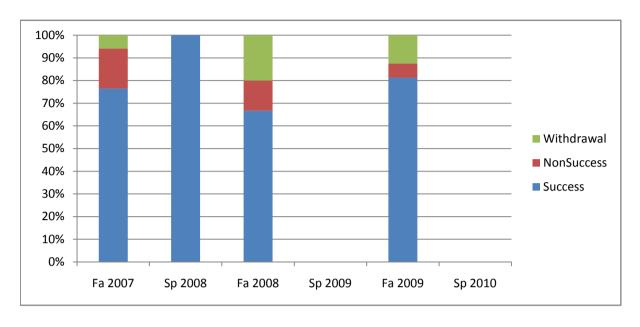
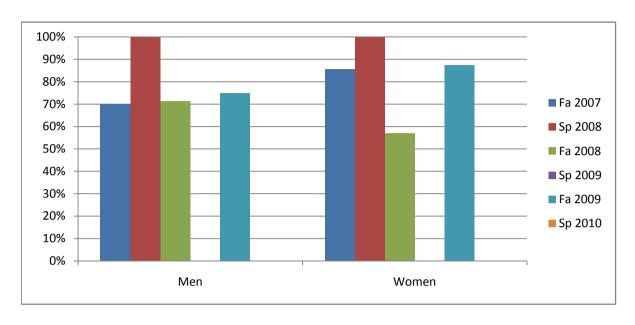
Chabot Success, Non-Success, and Withdrawal Rates By Semester Course: DIGM 31B



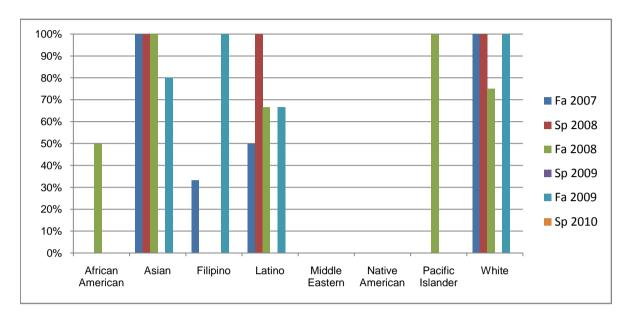
	Fa 2007	Sp 2008	Fa 2008	Sp 2009	Fa 2009	Sp 2010
Success	76%	100%	67%	0%	81%	0%
Non-Success	18%	0%	13%	0%	6%	0%
Withdrawal	6%	0%	20%	0%	13%	0%
Total Percent	100%	100%	100%	0%	100%	0%
Total Enrolled	17	11	15	0	16	0

Chabot Success Rates By Gender and Semester Course: DIGM 31B



	Fa 2007	Sp 2008	Fa 2008	Sp 2009	Fa 2009	Sp 2010
Men		•		•		•
Success	70%	100%	71%	0%	75%	0%
Non-Success	20%	0%	14%	0%	0%	0%
Withdrawal	10%	0%	14%	0%	25%	0%
Total Percent	100%	100%	100%	0%	100%	0%
Total Enrolled	10	5	7	0	8	0
Women						
Success	86%	100%	57%	0%	88%	0%
Non-Success	14%	0%	14%	0%	13%	0%
Withdrawal	0%	0%	29%	0%	0%	0%
Total Percent	100%	100%	100%	0%	100%	0%
Total Enrolled	7	6	7	0	8	0

Chabot Success Rates By Ethnicity and Semester Course: DIGM 31B



		Fa 2007	Sp 2008	Fa 2008	Sp 2009	Fa 2009	Sp 2010
African Ar	merican						
	Success	0%	0%	50%	0%	0%	0%
	Non-Success	0%	0%	0%	0%	0%	0%
	Withdrawal	0%	0%	50%	0%	0%	0%
	Total Percent	0%	0%	100%	0%	0%	0%
	Total Enrolled	0	0	2	0	0	0
Asian							
	Success	100%	100%	100%	0%	80%	0%
	Non-Success	0%	0%	0%	0%	0%	0%
	Withdrawal	0%	0%	0%	0%	20%	0%
	Total Percent	100%	100%	100%	0%	100%	0%
	Total Enrolled	9	2	3	0	5	0
Filipino							
	Success	33%	0%	0%	0%	100%	0%
	Non-Success	67%	0%	0%	0%	0%	0%
	Withdrawal	0%	0%	100%	0%	0%	0%
	Total Percent	100%	0%		0%	100%	0%
	Total Enrolled	3	0	2	0	1	0
Latino							
	Success	50%	100%	67%			0%
	Non-Success	0%	0%				0%
	Withdrawal	50%	0%				0%
	Total Percent	100%	100%	100%			0%
	Total Enrolled	2	2	3	0	3	0
Middle Ea	stern						
	Success	0%	0%				0%
	Non-Success	0%	0%	0%	0%	0%	0%
	Withdrawal	0%	0%	0%	0%	0%	0%

	Total Percent	0%	0%	0%	0%	0%	0%		
	Total Enrolled	0	0	0	0	0	0		
Native American									
	Success	0%	0%	0%	0%	0%	0%		
	Non-Success	0%	0%	0%	0%	0%	0%		
	Withdrawal	0%	0%	0%	0%	0%	0%		
	Total Percent	0%	0%	0%	0%	0%	0%		
	Total Enrolled	0	0	0	0	0	0		
Pacific Isla	Pacific Islander								
	Success	0%	0%	100%	0%	0%	0%		
	Non-Success	0%	0%	0%	0%	0%	0%		
	Withdrawal	0%	0%	0%	0%	0%	0%		
	Total Percent	0%	0%	100%	0%	0%	0%		
	Total Enrolled	0	0	1	0	0	0		
White									
	Success	100%	100%	75%	0%	100%	0%		
	Non-Success	0%	0%	25%	0%	0%	0%		
	Withdrawal	0%	0%	0%	0%	0%	0%		
	Total Percent	100%	100%	100%	0%	100%	0%		
	Total Enrolled	1	6	4	0	5	0		