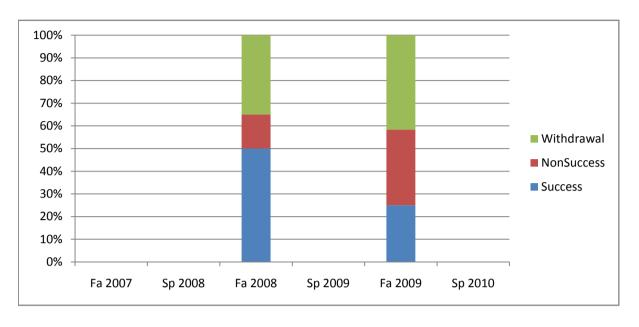
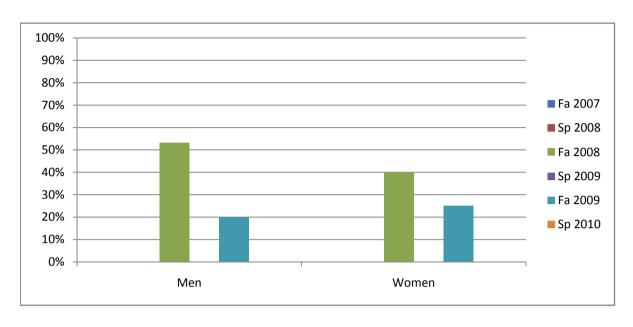
Chabot Success, Non-Success, and Withdrawal Rates By Semester Course: DIGM 38



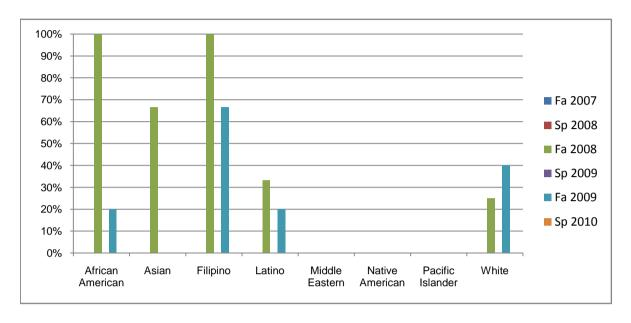
	Fa 2007	Sp 2008	Fa 2008	Sp 2009	Fa 2009	Sp 2010
Success	0%	0%	50%	0%	25%	0%
Non-Success	0%	0%	15%	0%	33%	0%
Withdrawal	0%	0%	35%	0%	42%	0%
Total Percent	0%	0%	100%	0%	100%	0%
Total Enrolled	0	0	20	0	24	0

Chabot Success Rates By Gender and Semester Course: DIGM 38



	Fa 2007	Sp 2008	Fa 2008	Sp 2009	Fa 2009	Sp 2010
Men		•		•		
Success	0%	0%	53%	0%	20%	0%
Non-Success	0%	0%	7%	0%	33%	0%
Withdrawal	0%	0%	40%	0%	47%	0%
Total Percent	0%	0%	100%	0%	100%	0%
Total Enrolled	0	0	15	0	15	0
Women						
Success	0%	0%	40%	0%	25%	0%
Non-Success	0%	0%	40%	0%	38%	0%
Withdrawal	0%	0%	20%	0%	38%	0%
Total Percent	0%	0%	100%	0%	100%	0%
Total Enrolled	0	0	5	0	8	0

Chabot Success Rates By Ethnicity and Semester Course: DIGM 38



	Fa 2007	Sp 2008	Fa 2008	Sp 2009	Fa 2009	Sp 2010
African American		•		•		
Success	0%	0%	100%	0%	20%	0%
Non-Success	0%	0%	0%	0%	20%	0%
Withdrawal	0%	0%	0%	0%	60%	0%
Total Percent	0%	0%	100%	0%	100%	0%
Total Enrolled	0	0	1	0	5	0
Asian						
Success	0%	0%	67%	0%	0%	0%
Non-Success	0%	0%	33%	0%	100%	0%
Withdrawal	0%	0%	0%	0%	0%	0%
Total Percent	0%	0%	100%	0%	100%	0%
Total Enrolled	0	0	3	0	1	0
Filipino						
Success	0%	0%	100%	0%	67%	0%
Non-Success	0%	0%	0%	0%	0%	0%
Withdrawal	0%	0%	0%	0%	33%	0%
Total Percent	0%	0%	100%	0%	100%	0%
Total Enrolled	0	0	3	0	3	0
Latino						
Success	0%	0%	33%	0%	20%	0%
Non-Success	0%		11%	0%	40%	0%
Withdrawal	0%	0%	56%	0%	40%	0%
Total Percent	0%	0%	100%	0%	100%	0%
Total Enrolled	0	0	9	0	5	0
Middle Eastern						
Success	0%		0%		0%	
Non-Success	0%	0%	0%	0%	0%	0%
Withdrawal	0%	0%	0%	0%	0%	0%

	Total Percent	0%	0%	0%	0%	0%	0%
	Total Enrolled	0	0	0	0	0	0
Native A	merican						
	Success	0%	0%	0%	0%	0%	0%
	Non-Success	0%	0%	0%	0%	0%	0%
	Withdrawal	0%	0%	0%	0%	0%	0%
	Total Percent	0%	0%	0%	0%	0%	0%
	Total Enrolled	0	0	0	0	0	0
Pacific Is	lander						
	Success	0%	0%	0%	0%	0%	0%
	Non-Success	0%	0%	0%	0%	0%	0%
	Withdrawal	0%	0%	0%	0%	100%	0%
	Total Percent	0%	0%	0%	0%	100%	0%
	Total Enrolled	0	0	0	0	1	0
White							
	Success	0%	0%	25%	0%	40%	0%
	Non-Success	0%	0%	25%	0%	20%	0%
	Withdrawal	0%	0%	50%	0%	40%	0%
	Total Percent	0%	0%	100%	0%	100%	0%
	Total Enrolled	0	0	4	0	5	0