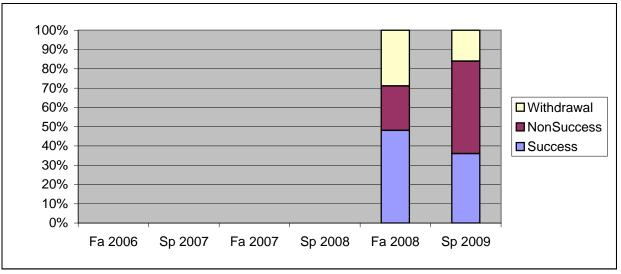
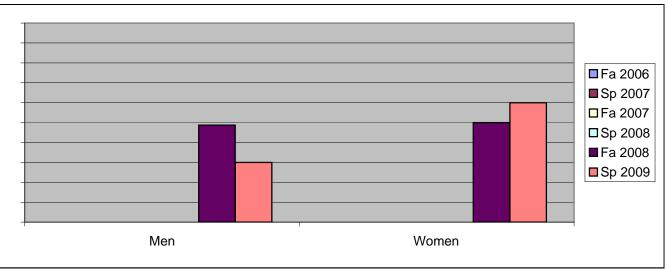
Chabot Success, Non-Success, and Withdrawal Rates By Semester Course: FILM 50



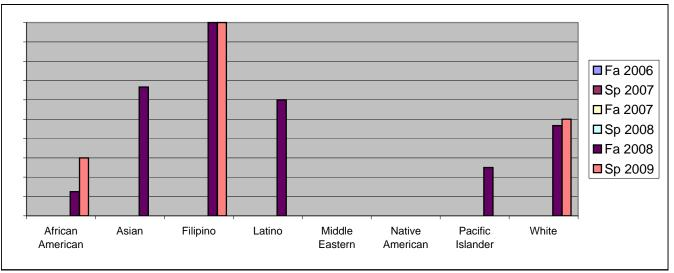
	Fa 2006	Sp 2007	Fa 2007	Sp 2008	Fa 2008	Sp 2009
Success	0%	0%	0%	0%	48%	36%
Non-Success	0%	0%	0%	0%	23%	48%
Withdrawal	0%	0%	0%	0%	29%	16%
Total Percent	0%	0%	0%	0%	100%	100%
Total Enrolled	0	0	0	0	52	25

Chabot Success Rates By Gender and Semester Course: FILM 50



	Fa 2006	Sp 2007	Fa 2007	Sp 2008	Fa 2008	Sp 2009
Men						
Success	0%	0%	0%	0%	49%	30%
Non-Success	0%	0%	0%	0%	18%	50%
Withdrawal	0%	0%	0%	0%	33%	20%
Total Percent	0%	0%	0%	0%	100%	100%
Total Enrolled	0	0	0	0	39	20
Women						
Success	0%	0%	0%	0%	50%	60%
Non-Success	0%	0%	0%	0%	42%	40%
Withdrawal	0%	0%	0%	0%	8%	0%
Total Percent	0%	0%	0%	0%	100%	100%
Total Enrolled	0	0	0	0	12	5

Chabot Success Rates By Ethnicity and Semester Course: FILM 50



		Fa 2006	Sp 2007	Fa 2007	Sp 2008	Fa 2008	Sp 2009
African A	American						
	Success	0%	0%	0%	0%	13%	30%
	Non-Success	0%	0%	0%	0%	50%	40%
	Withdrawal	0%	0%	0%	0%	38%	30%
	Total Percent	0%	0%	0%	0%	100%	100%
	Total Enrolled	0	0	0	0	8	10
Asian							
	Success	0%	0%	0%	0%	67%	0%
	Non-Success	0%	0%	0%	0%	17%	100%
	Withdrawal	0%	0%	0%	0%	17%	0%
	Total Percent	0%	0%	0%	0%	100%	100%
	Total Enrolled	0	0	0	0	6	2
Filipino							
	Success	0%	0%	0%	0%	100%	100%
	Non-Success	0%	0%	0%	0%	0%	0%
	Withdrawal	0%	0%	0%	0%	0%	0%
	Total Percent	0%	0%	0%	0%	100%	100%
	Total Enrolled	0	0	0	0	1	2
Latino							
	Success	0%	0%	0%	0%	60%	0%
	Non-Success	0%	0%	0%	0%	7%	100%
	Withdrawal	0%	0%	0%	0%	33%	0%
	Total Percent	0%	0%	0%	0%	100%	100%
	Total Enrolled	0	0	0	0	15	1
Middle E	astern						
	Success	0%	0%	0%	0%	0%	0%
	Non-Success	0%	0%	0%	0%	0%	0%
	Withdrawal	0%	0%	0%	0%	0%	0%
	Total Percent	0%	0%	0%	0%	0%	0%
	Total Enrolled	0	0	0	0	0	0
Native American							
	Success	0%	0%				0%
	Non-Success	0%	0%		0%	0%	0%
	Withdrawal	0%	0%	0%	0%	0%	0%

	Total Percent	0%	0%	0%	0%	0%	0%
	Total Enrolled	0	0	0	0	0	0
Pacific Is	slander						
	Success	0%	0%	0%	0%	25%	0%
	Non-Success	0%	0%	0%	0%	50%	0%
	Withdrawal	0%	0%	0%	0%	25%	0%
	Total Percent	0%	0%	0%	0%	100%	0%
	Total Enrolled	0	0	0	0	4	0
White							
	Success	0%	0%	0%	0%	47%	50%
	Non-Success	0%	0%	0%	0%	20%	50%
	Withdrawal	0%	0%	0%	0%	33%	0%
	Total Percent	0%	0%	0%	0%	100%	100%
	Total Enrolled	0	0	0	0	15	4