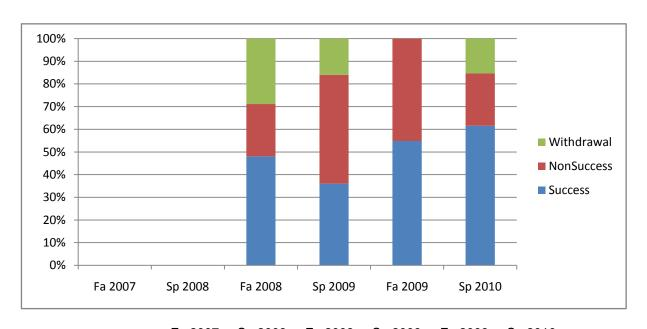
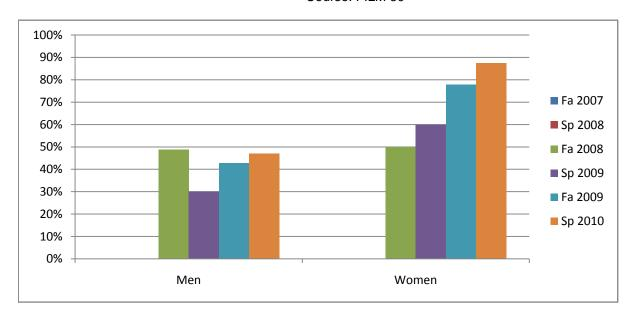
Chabot Success, Non-Success, and Withdrawal Rates By Semester Course: FILM 50



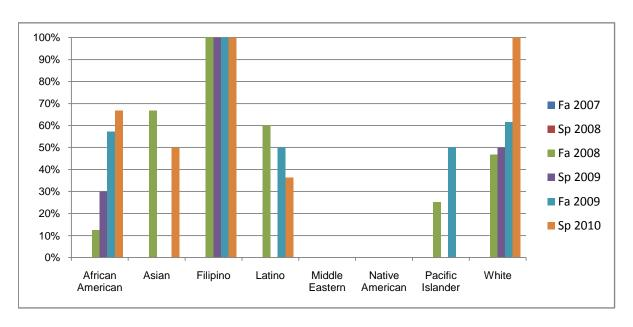
Fa 2007	Sp 2008	Fa 2008	Sp 2009	Fa 2009	Sp 2010
0%	0%	48%	36%	55%	62%
0%	0%	23%	48%	45%	23%
0%	0%	29%	16%	0%	15%
0%	0%	100%	100%	100%	100%
0	0	52	25	31	26
	0% 0% 0%	0% 0% 0% 0% 0% 0% 0% 0%	0% 0% 48% 0% 0% 23% 0% 0% 29% 0% 0% 100%	0% 0% 48% 36% 0% 0% 23% 48% 0% 0% 29% 16% 0% 0% 100% 100%	0% 0% 48% 36% 55% 0% 0% 23% 48% 45% 0% 0% 29% 16% 0% 0% 0% 100% 100% 100%

Chabot Success Rates By Gender and Semester Course: FILM 50



	Fa 2007	Sp 2008	Fa 2008	Sp 2009	Fa 2009	Sp 2010
Men		-		-		-
Success	0%	0%	49%	30%	43%	47%
Non-Success	0%	0%	18%	50%	57%	35%
Withdrawal	0%	0%	33%	20%	0%	18%
Total Percent	0%	0%	100%	100%	100%	100%
Total Enrolled	0	0	39	20	21	17
Women						
Success	0%	0%	50%	60%	78%	88%
Non-Success	0%	0%	42%	40%	22%	0%
Withdrawal	0%	0%	8%	0%	0%	13%
Total Percent	0%	0%	100%	100%	100%	100%
Total Enrolled	0	0	12	5	9	8

Chabot Success Rates By Ethnicity and Semester Course: FILM 50



		Fa 2007	Sp 2008	Fa 2008	Sp 2009	Fa 2009	Sp 2010
African A	merican						
	Success	0%	0%	13%	30%	57%	67%
	Non-Success	0%	0%	50%	40%	43%	33%
	Withdrawal	0%	0%	38%	30%	0%	0%
	Total Percent	0%	0%	100%	100%	100%	100%
	Total Enrolled	0	0	8	10	7	6
Asian							
	Success	0%	0%	67%	0%	0%	50%
	Non-Success	0%	0%	17%	100%	100%	0%
	Withdrawal	0%	0%	17%	0%	0%	50%
	Total Percent	0%	0%	100%	100%	100%	100%
	Total Enrolled	0	0	6	2	2	2
Filipino							
	Success	0%	0%	100%	100%	100%	100%
	Non-Success	0%	0%	0%	0%	0%	0%
	Withdrawal	0%	0%	0%	0%	0%	0%
	Total Percent	0%	0%	100%	100%	100%	100%
	Total Enrolled	0	0	1	2	1	2
Latino							
	Success	0%	0%	60%	0%	50%	36%
	Non-Success	0%	0%	7%	100%	50%	36%
	Withdrawal	0%	0%	33%	0%	0%	27%
	Total Percent	0%	0%	100%	100%	100%	100%
	Total Enrolled	0	0	15	1	6	11
Middle Ea	astern						
	Success	0%	0%	0%	0%	0%	0%
	Non-Success	0%	0%	0%	0%	0%	0%
	Withdrawal	0%	0%	0%	0%	0%	0%

	Total Percent	0%	0%	0%	0%	0%	0%
	Total Enrolled	0	0	0	0	0	0
Native A	merican						
	Success	0%	0%	0%	0%	0%	0%
	Non-Success	0%	0%	0%	0%	0%	0%
	Withdrawal	0%	0%	0%	0%	0%	0%
	Total Percent	0%	0%	0%	0%	0%	0%
	Total Enrolled	0	0	0	0	0	0
Pacific Is	slander						
	Success	0%	0%	25%	0%	50%	0%
	Non-Success	0%	0%	50%	0%	50%	0%
	Withdrawal	0%	0%	25%	0%	0%	0%
	Total Percent	0%	0%	100%	0%	100%	0%
	Total Enrolled	0	0	4	0	2	0
White							
	Success	0%	0%	47%	50%	62%	100%
	Non-Success	0%	0%	20%	50%	38%	0%
	Withdrawal	0%	0%	33%	0%	0%	0%
	Total Percent	0%	0%	100%	100%	100%	100%
	Total Enrolled	0	0	15	4	13	2