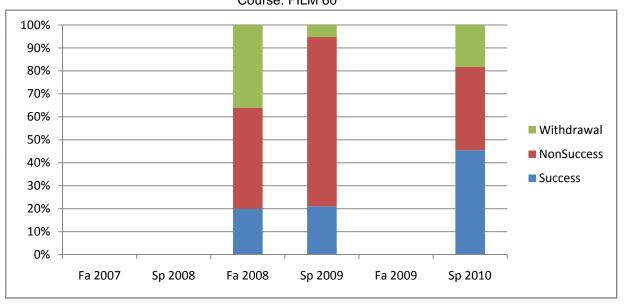
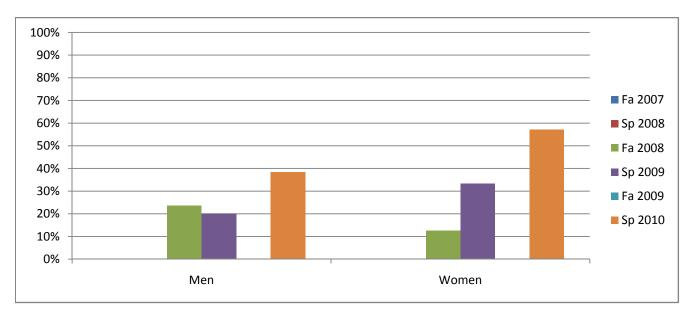
Chabot Success, Non-Success, and Withdrawal Rates By Semester Course: FILM 60



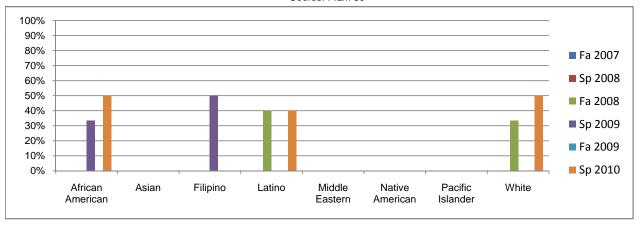
Total Enrolled	0	0	25	19	0	22
Total Percent	0%	0%	100%	100%	0%	100%
Withdrawal	0%	0%	36%	5%	0%	18%
Non-Success	0%	0%	44%	74%	0%	36%
Success	0%	0%	20%	21%	0%	45%
	Fa 2007	Sp 2008	Fa 2008	Sp 2009	Fa 2009	Sp 2010

Chabot Success Rates By Gender and Semester Course: FILM 60



	Fa 2007	Sp 2008	Fa 2008	Sp 2009	Fa 2009	Sp 2010
Men						
Success	0%	0%	24%	20%	0%	38%
Non-Success	0%	0%	35%	73%	0%	46%
Withdrawal	0%	0%	41%	7%	0%	15%
Total Percent	0%	0%	100%	100%	0%	100%
Total Enrolled	0	0	17	15	0	13
Women						
Success	0%	0%	13%	33%	0%	57%
Non-Success	0%	0%	63%	67%	0%	14%
Withdrawal	0%	0%	25%	0%	0%	29%
Total Percent	0%	0%	100%	100%	0%	100%
Total Enrolled	0	0	8	3	0	7

## Chabot Success Rates By Ethnicity and Semester Course: FILM 60



		Fa 2007	Sp 2008	Fa 2008	Sp 2009	Fa 2009	Sp 2010
African A	merican						
	Success	0%	0%	0%	33%	0%	50%
	Non-Success	0%	0%	67%	67%	0%	38%
	Withdrawal	0%	0%	33%	0%	0%	13%
	Total Percent	0%	0%	100%	100%	0%	100%
	Total Enrolled	0	0	9	6	0	8
Asian							
	Success	0%	0%	0%	0%	0%	0%
	Non-Success	0%	0%	67%	100%	0%	100%
	Withdrawal	0%	0%	33%	0%	0%	0%
	Total Percent	0%	0%	100%	100%	0%	100%
	Total Enrolled	0	0	3	3	0	1
Filipino							
•	Success	0%	0%	0%	50%	0%	0%
	Non-Success	0%	0%	0%	50%	0%	0%
	Withdrawal	0%	0%	0%	0%	0%	0%
	Total Percent	0%	0%	0%	100%	0%	0%
	Total Enrolled	0	0	0	2	0	0
Latino	. ota:o.iou	•	•	•	_	•	•
	Success	0%	0%	40%	0%	0%	40%
	Non-Success	0%	0%	20%	0%	0%	20%
	Withdrawal	0%	0%	40%	0%	0%	40%
	Total Percent	0%	0%	100%	0%	0%	100%
	Total Enrolled	0	0	5	0	0	5
Middle Ea		U	U	3	U	U	3
Wildule La	Success	0%	0%	0%	0%	0%	0%
	Non-Success	0%	0%	0%	0%	0%	0%
	Withdrawal	0%	0%	0%			
	Total Percent			0% 0%	0%	0%	0%
		0%	0%		0%	0%	0%
Matha Am	Total Enrolled	0	0	0	0	0	0
Native Am		201	201	201	201	201	001
	Success	0%	0%	0%	0%	0%	0%
	Non-Success	0%	0%	0%	0%	0%	0%
	Withdrawal	0%	0%	0%	0%	0%	0%
	Total Percent	0%	0%	0%	0%	0%	0%
	Total Enrolled	0	0	0	0	0	0
Pacific Isl							
	Success	0%	0%	0%	0%	0%	0%
	Non-Success	0%	0%	0%	100%	0%	0%
	Withdrawal	0%	0%	0%	0%	0%	0%
	Total Percent	0%	0%	0%	100%	0%	0%
	Total Enrolled	0	0	0	3	0	0
White							
	Success	0%	0%	33%	0%	0%	50%
	Non-Success	0%	0%	33%	100%	0%	38%
	Withdrawal	0%	0%	33%	0%	0%	13%
		221	00/	40001	4000/	00/	4000/
	Total Percent	0%	0%	100%	100%	0%	100%