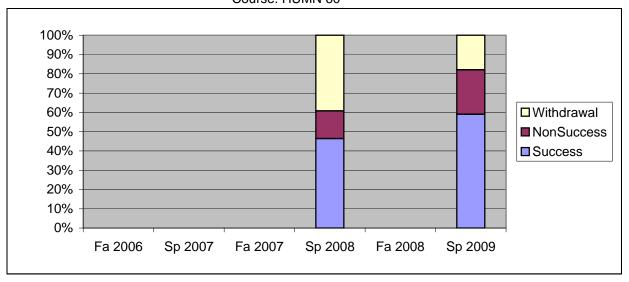
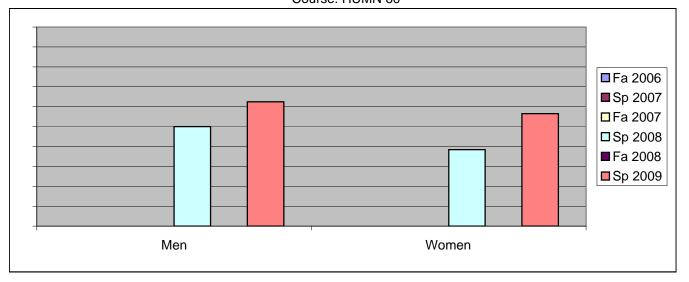
Chabot Success, Non-Success, and Withdrawal Rates By Semester Course: HUMN 60



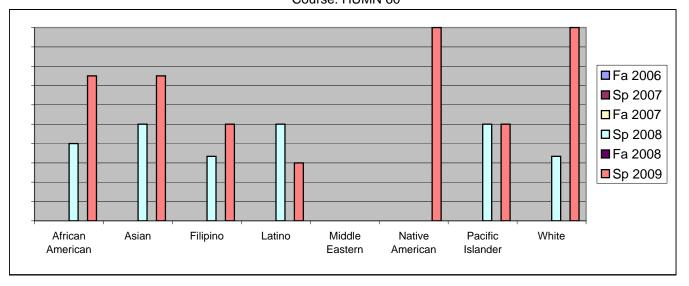
	Fa 2006	Sp 2007	Fa 2007	Sp 2008	Fa 2008	Sp 2009
Success	0%	0%	0%	46%	0%	59%
Non-Success	0%	0%	0%	14%	0%	23%
Withdrawal	0%	0%	0%	39%	0%	18%
Total Percent	0%	0%	0%	100%	0%	100%
Total Enrolled	0	0	0	28	0	39

Chabot Success Rates By Gender and Semester Course: HUMN 60



	Fa 2006	Sp 2007	Fa 2007	Sp 2008	Fa 2008	Sp 2009
Men		•		•		
Success	0%	0%	0%	50%	0%	63%
Non-Success	0%	0%	0%	21%	0%	38%
Withdrawal	0%	0%	0%	29%	0%	0%
Total Percent	0%	0%	0%	100%	0%	100%
Total Enrolled	0	0	0	14	0	16
Women						
Success	0%	0%	0%	38%	0%	57%
Non-Success	0%	0%	0%	8%	0%	13%
Withdrawal	0%	0%	0%	54%	0%	30%
Total Percent	0%	0%	0%	100%	0%	100%
Total Enrolled	0	0	0	13	0	23

Chabot Success Rates By Ethnicity and Semester Course: HUMN 60



		Fa 2006	Sp 2007	Fa 2007	Sp 2008	Fa 2008	Sp 2009		
African American									
	Success	0%	0%	0%	40%	0%	75%		
	Non-Success	0%	0%	0%	0%	0%	13%		
	Withdrawal	0%	0%	0%	60%	0%	13%		
	Total Percent	0%	0%	0%	100%	0%	100%		
	Total Enrolled	0	0	0	5	0	8		
Asian									
	Success	0%	0%	0%	50%	0%	75%		
	Non-Success	0%	0%	0%	0%	0%	25%		
	Withdrawal	0%	0%	0%	50%	0%	0%		
	Total Percent	0%	0%	0%	100%	0%	100%		
	Total Enrolled	0	0	0	2	0	4		
Filipino									
	Success	0%	0%	0%	33%	0%	50%		
	Non-Success	0%	0%	0%	0%	0%	17%		
	Withdrawal	0%	0%	0%	67%	0%	33%		
	Total Percent	0%	0%	0%	100%	0%	100%		
	Total Enrolled	0	0	0	3	0	6		
Latino									
	Success	0%	0%	0%	50%	0%	30%		
	Non-Success	0%	0%	0%	17%	0%	40%		
	Withdrawal	0%	0%	0%	33%	0%	30%		
	Total Percent	0%	0%	0%	100%	0%	100%		
	Total Enrolled	0	0	0	6	0	10		
Middle E	astern								
	Success	0%	0%	0%	0%	0%	0%		
	Non-Success	0%	0%	0%	0%	0%	0%		
	Withdrawal	0%	0%	0%	0%	0%	0%		
	Total Percent	0%	0%	0%	0%	0%	0%		
	Total Enrolled	0	0	0	0	0	0		
Native Ar	merican								
	Success	0%	0%		0%				
	Non-Success	0%	0%	0%	0%	0%	0%		
	Withdrawal	0%	0%	0%	0%	0%	0%		

	Total Percent	0%	0%	0%	0%	0%	100%
	Total Enrolled	0	0	0	0	0	1
Pacific Is	lander						
	Success	0%	0%	0%	50%	0%	50%
	Non-Success	0%	0%	0%	0%	0%	0%
	Withdrawal	0%	0%	0%	50%	0%	50%
	Total Percent	0%	0%	0%	100%	0%	100%
	Total Enrolled	0	0	0	2	0	2
White							
	Success	0%	0%	0%	33%	0%	100%
	Non-Success	0%	0%	0%	33%	0%	0%
	Withdrawal	0%	0%	0%	33%	0%	0%
	Total Percent	0%	0%	0%	100%	0%	100%
	Total Enrolled	0	0	0	6	0	4