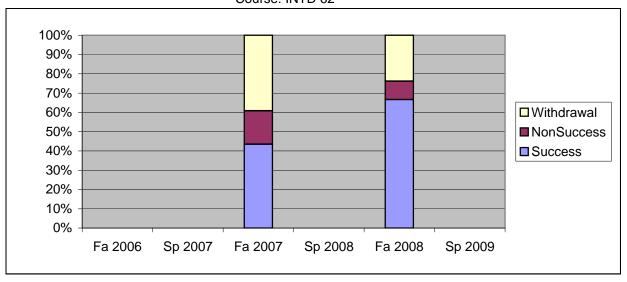
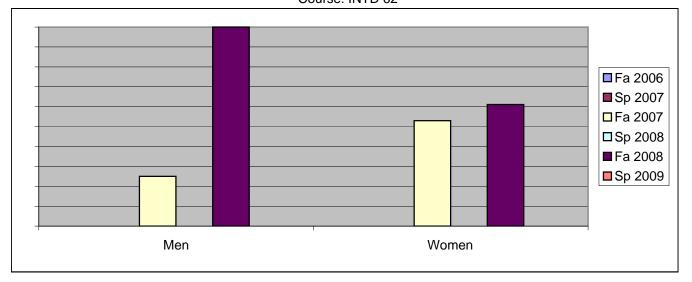
Chabot Success, Non-Success, and Withdrawal Rates By Semester Course: INTD 62



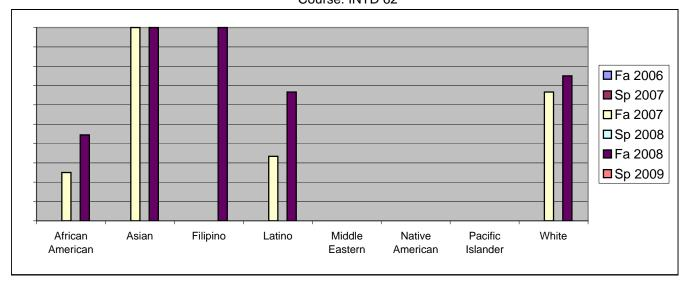
	Fa 2006	Sp 2007	Fa 2007	Sp 2008	Fa 2008	Sp 2009
Success	0%	0%	43%	0%	67%	0%
Non-Success	0%	0%	17%	0%	10%	0%
Withdrawal	0%	0%	39%	0%	24%	0%
Total Percent	0%	0%	100%	0%	100%	0%
Total Enrolled	0	0	23	0	21	0

Chabot Success Rates By Gender and Semester Course: INTD 62



	Fa 2006	Sp 2007	Fa 2007	Sp 2008	Fa 2008	Sp 2009
Men		•		·		•
Success	0%	0%	25%	0%	100%	0%
Non-Success	0%	0%	25%	0%	0%	0%
Withdrawal	0%	0%	50%	0%	0%	0%
Total Percent	0%	0%	100%	0%	100%	0%
Total Enrolled	0	0	4	0	3	0
Women						
Success	0%	0%	53%	0%	61%	0%
Non-Success	0%	0%	12%	0%	11%	0%
Withdrawal	0%	0%	35%	0%	28%	0%
Total Percent	0%	0%	100%	0%	100%	0%
Total Enrolled	0	0	17	0	18	0

Chabot Success Rates By Ethnicity and Semester Course: INTD 62



		Fa 2006	Sp 2007	Fa 2007	Sp 2008	Fa 2008	Sp 2009
African A	American						
	Success	0%					
	Non-Success	0%					
	Withdrawal	0%					
	Total Percent	0%					
	Total Enrolled	0	0	8	0	9	0
Asian							
	Success	0%					
	Non-Success	0%					
	Withdrawal	0%					
	Total Percent	0%	0%	100%	0%	100%	0%
	Total Enrolled	0	0	4	0	3	0
Filipino							
	Success	0%	0%	0%	0%	100%	0%
	Non-Success	0%	0%	0%	0%	0%	0%
	Withdrawal	0%	0%	100%	0%	0%	0%
	Total Percent	0%	0%	100%	0%	100%	0%
	Total Enrolled	0	0	1	0	1	0
Latino							
	Success	0%	0%	33%	0%	67%	0%
	Non-Success	0%	0%	17%	0%	33%	0%
	Withdrawal	0%	0%	50%	0%	0%	0%
	Total Percent	0%	0%	100%	0%	100%	0%
	Total Enrolled	0	0	6	0	3	0
Middle E	astern						
	Success	0%	0%	0%	0%	0%	0%
	Non-Success	0%	0%	0%	0%	0%	0%
	Withdrawal	0%	0%	0%	0%	0%	0%
	Total Percent	0%	0%	0%	0%	0%	0%
	Total Enrolled	0	0	0	0	0	0
Native A	merican						
	Success	0%					
	Non-Success	0%	0%				
	Withdrawal	0%	0%	0%	0%	0%	0%

	Total Percent	0%	0%	0%	0%	0%	0%
	Total Enrolled	0	0	0	0	0	0
Pacific Is	slander						
	Success	0%	0%	0%	0%	0%	0%
	Non-Success	0%	0%	0%	0%	0%	0%
	Withdrawal	0%	0%	0%	0%	0%	0%
	Total Percent	0%	0%	0%	0%	0%	0%
	Total Enrolled	0	0	0	0	0	0
White	Total Enrolled	0	0	0	0	0	0
White	Total Enrolled Success	0 0%	0 0%	0 67%	0 0%	0 75%	0
White	_		-	-	-	-	-
White	Success	0%	0%	67%	0%	75%	0%
White	Success Non-Success	0% 0%	0% 0%	67% 0%	0% 0%	75% 0%	0% 0%