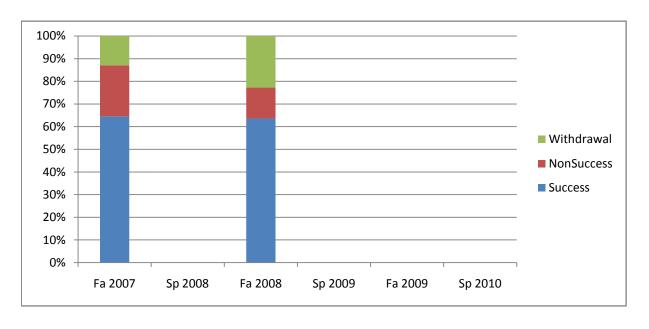
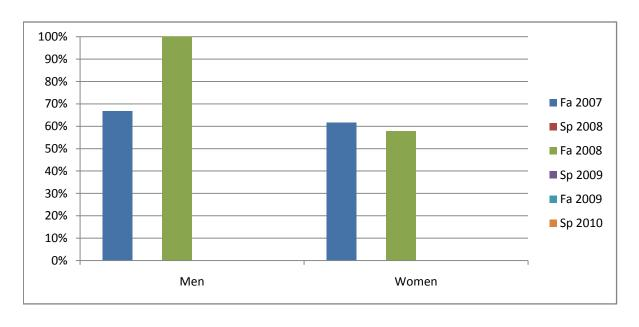
Chabot Success, Non-Success, and Withdrawal Rates By Semester Course: INTD 58



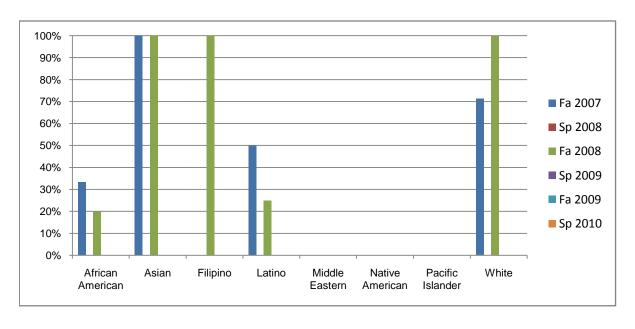
	Fa 2007	Sp 2008	Fa 2008	Sp 2009	Fa 2009	Sp 2010
Success	65%	0%	64%	0%	0%	0%
Non-Success	23%	0%	14%	0%	0%	0%
Withdrawal	13%	0%	23%	0%	0%	0%
Total Percent	100%	0%	100%	0%	0%	0%
Total Enrolled	31	0	22	0	0	0

Chabot Success Rates By Gender and Semester Course: INTD 58



	Fa 2007	Sp 2008	Fa 2008	Sp 2009	Fa 2009	Sp 2010
Men				-		-
Success	67%	0%	100%	0%	0%	0%
Non-Success	33%	0%	0%	0%	0%	0%
Withdrawal	0%	0%	0%	0%	0%	0%
Total Percent	100%	0%	100%	0%	0%	0%
Total Enrolled	3	0	3	0	0	0
Women						
Success	62%	0%	58%	0%	0%	0%
Non-Success	23%	0%	16%	0%	0%	0%
Withdrawal	15%	0%	26%	0%	0%	0%
Total Percent	100%	0%	100%	0%	0%	0%
Total Enrolled	26	0	19	0	0	0

Chabot Success Rates By Ethnicity and Semester Course: INTD 58



		Fa 2007	Sp 2008	Fa 2008	Sp 2009	Fa 2009	Sp 2010
African A	merican						
	Success	33%	0%	20%	0%	0%	0%
	Non-Success	33%	0%	20%	0%	0%	0%
	Withdrawal	33%	0%	60%	0%	0%	0%
	Total Percent	100%	0%	100%	0%	0%	0%
	Total Enrolled	6	0	5	0	0	0
Asian							
	Success	100%	0%	100%	0%	0%	0%
	Non-Success	0%	0%	0%	0%	0%	0%
	Withdrawal	0%	0%	0%	0%	0%	0%
	Total Percent	100%	0%	100%	0%	0%	0%
	Total Enrolled	6	0	4	0	0	0
Filipino							
	Success	0%	0%	100%	0%	0%	0%
	Non-Success	0%	0%	0%	0%	0%	0%
	Withdrawal	0%	0%	0%	0%	0%	0%
	Total Percent	0%	0%	100%	0%	0%	0%
	Total Enrolled	0	0	1	0	0	0
Latino							
	Success	50%	0%	25%	0%	0%	0%
	Non-Success	38%	0%	25%	0%	0%	0%
	Withdrawal	13%	0%	50%	0%	0%	0%
	Total Percent	100%	0%	100%	0%	0%	0%
	Total Enrolled	8	0	4	0	0	0
Middle Ea	astern						
	Success	0%			0%	0%	
	Non-Success	0%			0%		0%
	Withdrawal	0%	0%	0%	0%	0%	0%

	Total Percent	0%	0%	0%	0%	0%	0%
	Total Enrolled	0	0	0	0	0	0
Native A	merican						
	Success	0%	0%	0%	0%	0%	0%
	Non-Success	0%	0%	0%	0%	0%	0%
	Withdrawal	0%	0%	0%	0%	0%	0%
	Total Percent	0%	0%	0%	0%	0%	0%
	Total Enrolled	0	0	0	0	0	0
Pacific Is	slander						
	Success	0%	0%	0%	0%	0%	0%
	Non-Success	0%	0%	0%	0%	0%	0%
	Withdrawal	0%	0%	0%	0%	0%	0%
	Total Percent	0%	0%	0%	0%	0%	0%
	Total Enrolled	0	0	0	0	0	0
White							
	Success	71%	0%	100%	0%	0%	0%
	Non-Success	14%	0%	0%	0%	0%	0%
	Withdrawal	14%	0%	0%	0%	0%	0%
	Total Percent	100%	0%	100%	0%	0%	0%
	Total Enrolled	7	0	7	0	0	0