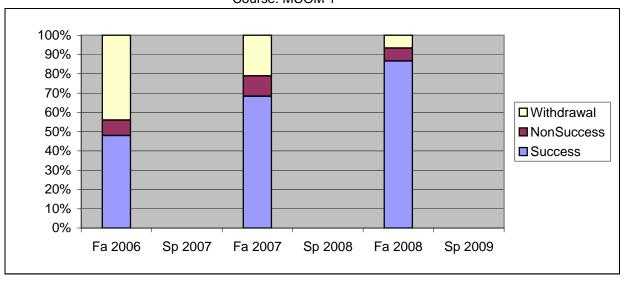
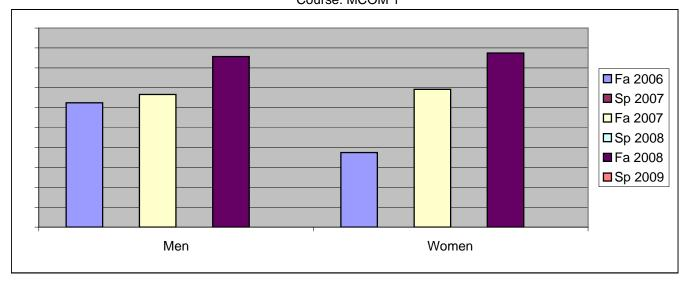
Chabot Success, Non-Success, and Withdrawal Rates By Semester Course: MCOM 1



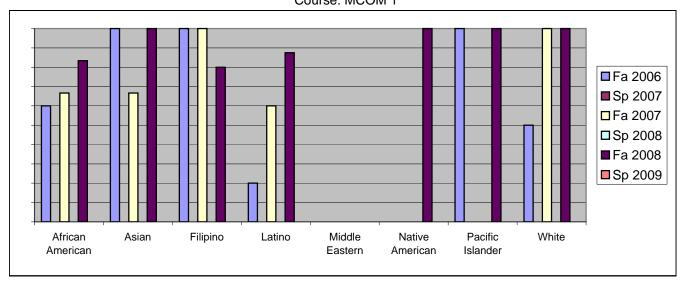
	Fa 2006	Sp 2007	Fa 2007	Sp 2008	Fa 2008	Sp 2009
Success	48%	0%	68%	0%	87%	0%
Non-Success	8%	0%	11%	0%	7%	0%
Withdrawal	44%	0%	21%	0%	7%	0%
Total Percent	100%	0%	100%	0%	100%	0%
Total Enrolled	25	0	19	0	30	0

Chabot Success Rates By Gender and Semester Course: MCOM 1



	Fa 2006	Sp 2007	Fa 2007	Sp 2008	Fa 2008	Sp 2009
Men		•		·		•
Success	63%	0%	67%	0%	86%	0%
Non-Success	13%	0%	0%	0%	7%	0%
Withdrawal	25%	0%	33%	0%	7%	0%
Total Percent	100%	0%	100%	0%	100%	0%
Total Enrolled	8	0	6	0	14	0
Women						
Success	38%	0%	69%	0%	88%	0%
Non-Success	6%	0%	15%	0%	6%	0%
Withdrawal	56%	0%	15%	0%	6%	0%
Total Percent	100%	0%	100%	0%	100%	0%
Total Enrolled	16	0	13	0	16	0

Chabot Success Rates By Ethnicity and Semester Course: MCOM 1



		Fa 2006	Sp 2007	Fa 2007	Sp 2008	Fa 2008	Sp 2009
African A	American						
	Success	60%	0%	67%	0%	83%	0%
	Non-Success	0%	0%	33%	0%	17%	0%
	Withdrawal	40%	0%	0%	0%	0%	0%
	Total Percent	100%	0%	100%	0%	100%	0%
	Total Enrolled	5	0	3	0	6	0
Asian							
	Success	100%	0%	67%	0%	100%	0%
	Non-Success	0%	0%	0%	0%	0%	0%
	Withdrawal	0%	0%	33%	0%	0%	0%
	Total Percent	100%	0%	100%	0%	100%	0%
	Total Enrolled	1	0	3	0	1	0
Filipino							
	Success	100%	0%	100%	0%	80%	0%
	Non-Success	0%	0%	0%	0%	0%	0%
	Withdrawal	0%	0%	0%	0%	20%	0%
	Total Percent	100%	0%	100%	0%	100%	0%
	Total Enrolled	1	0	1	0	5	0
Latino							
	Success	20%	0%	60%	0%	88%	0%
	Non-Success	20%	0%	20%	0%	13%	0%
	Withdrawal	60%	0%	20%	0%	0%	0%
	Total Percent	100%	0%	100%	0%	100%	0%
	Total Enrolled	5	0	5	0	8	0
Middle E	astern						
	Success	0%	0%	0%	0%	0%	0%
	Non-Success	0%	0%	0%	0%	0%	0%
	Withdrawal	0%	0%	0%	0%	0%	0%
	Total Percent	0%	0%	0%	0%	0%	0%
	Total Enrolled	0	0	0	0	0	0
Native A	merican						

	Success	0%	0%	0%	0%	100%	0%	
	Non-Success	0%	0%	0%	0%	0%	0%	
	Withdrawal	0%	0%	0%	0%	0%	0%	
	Total Percent	0%	0%	0%	0%	100%	0%	
	Total Enrolled	0	0	0	0	1	0	
Pacific Islander								
	Success	100%	0%	0%	0%	100%	0%	
	Non-Success	0%	0%	0%	0%	0%	0%	
	Withdrawal	0%	0%	0%	0%	0%	0%	
	Total Percent	100%	0%	0%	0%	100%	0%	
	Total Enrolled	1	0	0	0	2	0	
White								
	Success	50%	0%	100%	0%	100%	0%	
	Non-Success	0%	0%	0%	0%	0%	0%	
	Withdrawal	50%	0%	0%	0%	0%	0%	
	Total Percent	100%	0%	100%	0%	100%	0%	
	Total Enrolled	6	0	3	0	5	0	