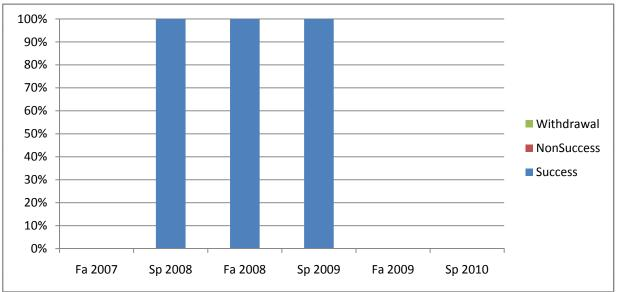
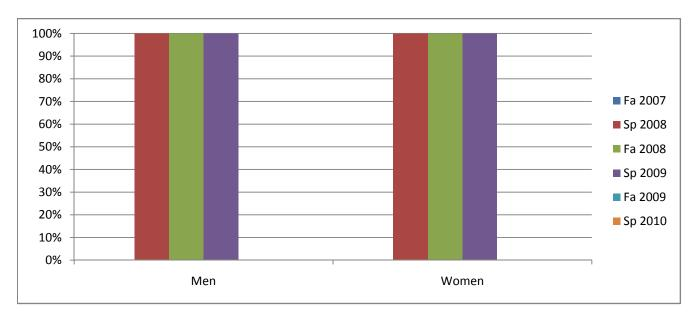
Chabot Success, Non-Success, and Withdrawal Rates By Semester Course: MCOM 29



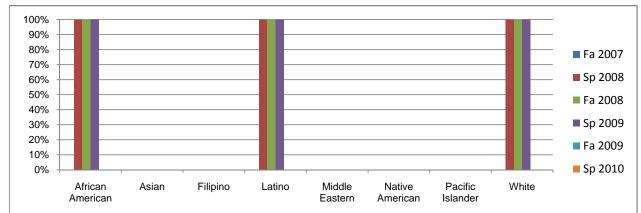
	Fa 2007	Sp 2008	Fa 2008	Sp 2009	Fa 2009	Sp 2010
Success	0%	100%	100%	100%	0%	0%
Non-Success	0%	0%	0%	0%	0%	0%
Withdrawal	0%	0%	0%	0%	0%	0%
Total Percent	0%	100%	100%	100%	0%	0%
Total Enrolled	0	12	9	8	0	0

Chabot Success Rates By Gender and Semester Course: MCOM 29



	Fa 2007	Sp 2008	Fa 2008	Sp 2009	Fa 2009	Sp 2010
Men						
Success	0%	100%	100%	100%	0%	0%
Non-Success	0%	0%	0%	0%	0%	0%
Withdrawal	0%	0%	0%	0%	0%	0%
Total Percent	0%	100%	100%	100%	0%	0%
Total Enrolled	0	8	7	7	0	0
Women						
Success	0%	100%	100%	100%	0%	0%
Non-Success	0%	0%	0%	0%	0%	0%
Withdrawal	0%	0%	0%	0%	0%	0%
Total Percent	0%	100%	100%	100%	0%	0%
Total Enrolled	0	4	1	1	0	0

Chabot Success Rates By Ethnicity and Semester Course: MCOM 29



African American Success 0% 100% 0%<			Fa 2007	Sp 2008	Fa 2008	Sp 2009	Fa 2009	Sp 2010
Non-Success 0%	African A	merican						
Withdrawal 0%		Success	0%	100%	100%	100%	0%	0%
Total Enrolled 0% 100% 100% 100% 0% 0% Asian Success 0% <t< td=""><td></td><td>Non-Success</td><td>0%</td><td>0%</td><td>0%</td><td>0%</td><td>0%</td><td>0%</td></t<>		Non-Success	0%	0%	0%	0%	0%	0%
Total Enrolled 0 3 3 3 0 0 Asian Success 0%		Withdrawal	0%	0%	0%	0%	0%	0%
Asian Success 0% 0% 0% 0% 0% Success 0%		Total Percent	0%	100%	100%	100%	0%	0%
Success 0% <t< td=""><td></td><td>Total Enrolled</td><td>0</td><td>3</td><td>3</td><td>3</td><td>0</td><td>0</td></t<>		Total Enrolled	0	3	3	3	0	0
Non-Success 0%	Asian							
Withdrawal 0%		Success	0%	0%	0%	0%	0%	0%
Total Percent Total Enrolled 0% <		Non-Success	0%	0%	0%	0%	0%	0%
Total Enrolled 0 0 0 0 0 Filipino Success 0% <td></td> <td>Withdrawal</td> <td>0%</td> <td>0%</td> <td>0%</td> <td>0%</td> <td>0%</td> <td>0%</td>		Withdrawal	0%	0%	0%	0%	0%	0%
Total Enrolled 0 0 0 0 0 Filipino Success 0% <td></td> <td>Total Percent</td> <td>0%</td> <td>0%</td> <td>0%</td> <td>0%</td> <td>0%</td> <td>0%</td>		Total Percent	0%	0%	0%	0%	0%	0%
Filipino Success 0%		Total Enrolled	0	0	0	0	0	0
Success 0% <t< td=""><td>Filipino</td><td></td><td>-</td><td>-</td><td></td><td></td><td>-</td><td>-</td></t<>	Filipino		-	-			-	-
Non-Success 0% 0% 0% 0% 0% 0% 0% Total Percent 0% </td <td>•</td> <td>Success</td> <td>0%</td> <td>0%</td> <td>0%</td> <td>0%</td> <td>0%</td> <td>0%</td>	•	Success	0%	0%	0%	0%	0%	0%
Withdrawal Total Percent 0% 0								
Total Percent Total Enrolled 0% 0% 0% 0% 0% 0% Latino Success 0% 100% 100% 00% 0% 0% Success 0% 00% 0% <th< td=""><td></td><td></td><td></td><td></td><td></td><td></td><td></td><td></td></th<>								
Total Enrolled 0 0 0 0 0 Latino Success 0% 100% 100% 0% </td <td></td> <td></td> <td></td> <td></td> <td></td> <td></td> <td></td> <td></td>								
Latino Success 0% 100% 100% 100% 0%								
Success 0% 100% 100% 100% 0% 0% Non-Success 0% </td <td>Latino</td> <td></td> <td>· ·</td> <td>· ·</td> <td>U U</td> <td>· ·</td> <td>•</td> <td>v</td>	Latino		· ·	· ·	U U	· ·	•	v
Non-Success 0%	Latino	Success	0%	100%	100%	100%	0%	0%
Withdrawal 0% 0% 0% 0% 0% 0% 0% Total Enrolled 0% 100% 100% 100% 0% 0% Middle Eastern Success 0%								
Total Percent Total Enrolled 0% 100% 100% 100% 0% 0% Middle Eastern								
Total Enrolled 0 6 3 3 0 0 Middle Eastern								
Middle Eastern Success 0% <td></td> <td></td> <td></td> <td></td> <td></td> <td></td> <td></td> <td></td>								
Success 0% <t< td=""><td>Middle Fa</td><td></td><td>Ŭ</td><td>U</td><td>5</td><td>5</td><td>U</td><td>Ū</td></t<>	Middle Fa		Ŭ	U	5	5	U	Ū
Non-Success 0%			0%	0%	0%	0%	0%	0%
Withdrawal 0%								
Total Percent 0%					• / •			- / -
Total Enrolled 0 0 0 0 0 0 Native American Success 0%								
Native American Success 0% <td></td> <td></td> <td></td> <td></td> <td></td> <td></td> <td></td> <td></td>								
Success 0% <t< td=""><td></td><td></td><td>U</td><td>U</td><td>U</td><td>U</td><td>U</td><td>U</td></t<>			U	U	U	U	U	U
Non-Success 0%	Native An		00/	00/	00/	00/	00/	00/
Withdrawal 0%								
Total Percent Total Enrolled 0% 0% 0% 0% 0% 0% 0% 0% 0% 0% 0% 0% 0% 0% 0								
Total Enrolled 0 0 0 0 0 0 Pacific Islander Success 0% <td< td=""><td></td><td></td><td></td><td></td><td></td><td></td><td></td><td></td></td<>								
Success 0% <t< td=""><td></td><td></td><td></td><td></td><td></td><td></td><td></td><td></td></t<>								
Success 0% <t< td=""><td>D</td><td></td><td>0</td><td>0</td><td>0</td><td>0</td><td>0</td><td>0</td></t<>	D		0	0	0	0	0	0
Non-Success 0%	Pacific Isl		00/	00/	00/	00/	00/	00/
Withdrawal 0%								
Total Percent Total Enrolled 0% <								
Total Enrolled 0 0 0 0 0 0 White Success 0% 100% 100% 0% <td></td> <td></td> <td></td> <td></td> <td></td> <td></td> <td></td> <td></td>								
White Success 0% 100% 100% 0% 0% Non-Success 0%<								
Success 0% 100% 100% 0% 0% Non-Success 0% <td></td> <td>Total Enrolled</td> <td>0</td> <td>0</td> <td>0</td> <td>0</td> <td>0</td> <td>0</td>		Total Enrolled	0	0	0	0	0	0
Non-Success 0%	White							
Withdrawal 0%								
Total Percent 0% 100% 100% 0% 0%								
Total Enrolled 0 2 2 1 0 0								
		Total Enrolled	0	2	2	1	0	0