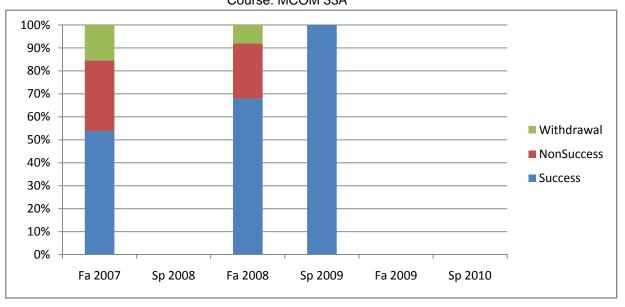
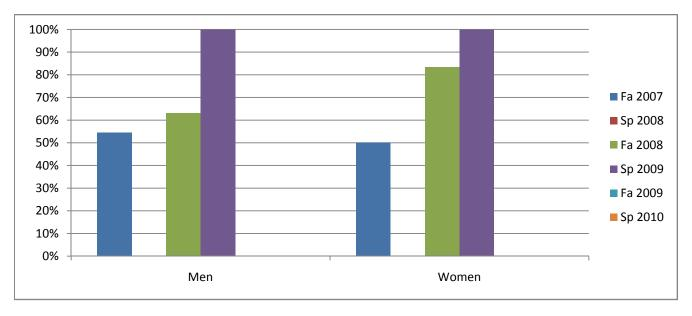
Chabot Success, Non-Success, and Withdrawal Rates By Semester Course: MCOM 33A



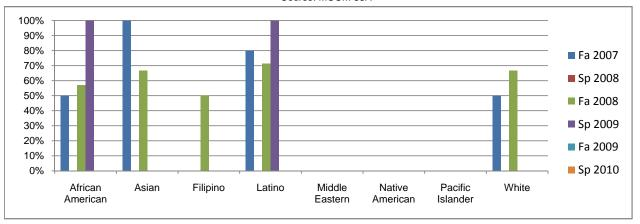
	Fa 2007	Sp 2008	Fa 2008	Sp 2009	Fa 2009	Sp 2010
Success	54%	0%	68%	100%	0%	0%
Non-Success	31%	0%	24%	0%	0%	0%
Withdrawal	15%	0%	8%	0%	0%	0%
Total Percent	100%	0%	100%	100%	0%	0%
Total Enrolled	26	0	25	2	0	0

Chabot Success Rates By Gender and Semester Course: MCOM 33A



	Fa 2007	Sp 2008	Fa 2008	Sp 2009	Fa 2009	Sp 2010
Men						
Success	55%	0%	63%	100%	0%	0%
Non-Success	32%	0%	26%	0%	0%	0%
Withdrawal	14%	0%	11%	0%	0%	0%
Total Percent	100%	0%	100%	100%	0%	0%
Total Enrolled	22	0	19	1	0	0
Women						
Success	50%	0%	83%	100%	0%	0%
Non-Success	25%	0%	17%	0%	0%	0%
Withdrawal	25%	0%	0%	0%	0%	0%
Total Percent	100%	0%	100%	100%	0%	0%
Total Enrolled	4	0	6	1	0	0

## Chabot Success Rates By Ethnicity and Semester Course: MCOM 33A



African American   Success   Succe			Fa 2007	Sp 2008	Fa 2008	Sp 2009	Fa 2009	Sp 2010
Non-Success   25%   0%   29%   0%   0%   0%   0%   0%   17dal Percent   100%   0%   100%   100%   0%   0%   0	African A	merican						
Withdrawal   25%   0%   14%   0%   0%   0%   0%   100%   0%   0%		Success	50%	0%	57%	100%	0%	0%
Total Percent   100%   0%   100%   100%   0%   0%   0		Non-Success	25%	0%	29%	0%	0%	0%
Total Enrolled		Withdrawal	25%	0%	14%	0%	0%	0%
Success   100%   0%   67%   0%   0%   0%   0%   0%   0%   0%		Total Percent	100%	0%	100%	100%	0%	0%
Success		Total Enrolled	8	0	7	1	0	0
Non-Success	Asian							
Withdrawal   10%   0%   100%   0%   0%   0%   0%		Success	100%	0%	67%	0%	0%	0%
Total Percent   100%   10%   100%   0%   0%   0%   0%		Non-Success	0%	0%	0%	0%	0%	0%
Total Percent   100%   10%   100%   0%   0%   0%   0%		Withdrawal	0%	0%	33%	0%	0%	0%
Total Enrolled								
Success   0%   0%   50%   0%   0%   0%   0%   0								
Success   10%   0%   50%   0%   0%   0%   0%   0%	Filipino		•	-	_			-
Non-Success   100%   0%   50%   0%   0%   0%   0%   0%		Success	0%	0%	50%	0%	0%	0%
Withdrawal Total Percent Total Percent Total Percent Total Percent Total Percent Total Percent Total Enrolled 0% 0% 0% 0% 0% 0% 0% 0% 0% 0% 0% 0% 0% 0								
Total Percent   100%   0%   100%   0%   0%   0%   0%								
Total Enrolled   2								
Succes								
Success   Succ	Latino	Total Efficied	_	Ū	_	Ū	Ū	· ·
Non-Success   20%   0%   29%   0%   0%   0%   0%   0%   0%   0%	Latino	Success	80%	0%	71%	100%	0%	0%
Withdrawal 0% 0% 0% 0% 0%   Total Percent 100% 0% 100% 0% 0%   Total Enrolled 5 0 7 1 0 0   Middle Eastern   Success 0% 0% 0% 0% 0% 0%   Non-Success 0% 0% 0% 0% 0% 0% 0%   Withdrawal 0%								
Total Percent   100%   0%   100%   100%   0%   0%   100%   100%   0%								
Total Enrolled   S								
Success   0%   0%   0%   0%   0%   0%   0%								
Success   0%   0%   0%   0%   0%   0%   0%	Middle Ce		5	U	,	1	U	U
Non-Success   0%   0%   0%   0%   0%   0%   0%	Middle Ea		00/	00/	00/	00/	00/	00/
Withdrawal Total Percent Total Enrolled 0% 0% 0% 0% 0% 0% 0% 0% 0% 0% 0% 0% 0% 0 0% 0% 0 0% 0 0% 0 0% 0 0% 0 0% 0								
Total Percent 0%								
Total Enrolled   0   0   0   0   0   0   0   0   0								
Native American   Success   0%   0%   0%   0%   0%   0%   0%								
Success   0%   0%   0%   0%   0%   0%   0%			0	0	0	0	0	0
Non-Success   0%   0%   0%   0%   0%   0%   0%	Native An							
Withdrawal 0%								
Total Percent   Total Enrolled   Total								
Total Enrolled   0   0   0   0   0   0   0   0   0								
Pacific Islander   Success   0%   0%   0%   0%   0%   0%   0%		Total Percent	0%	0%	0%	0%	0%	0%
Success 0% <t< td=""><td></td><td></td><td>0</td><td>0</td><td>0</td><td>0</td><td>0</td><td>0</td></t<>			0	0	0	0	0	0
Non-Success   0%   0%   0%   0%   0%   0%   0%	Pacific Is							
Withdrawal 0%		Success	0%	0%	0%	0%	0%	0%
Total Percent   10%   0%   0%   0%   0%   0%   0%   0		Non-Success	0%	0%	0%	0%	0%	0%
Total Enrolled   0   0   0   0   0   0   0   0   0		Withdrawal	0%	0%	0%	0%	0%	0%
White   Success 50% 0% 67% 0% 0% 0%   Non-Success 25% 0% 33% 0% 0% 0%   Withdrawal 25% 0% 0% 0% 0% 0%   Total Percent 100% 0% 100% 0% 0% 0%		Total Percent	0%	0%	0%	0%	0%	0%
Success 50% 0% 67% 0% 0% 0%   Non-Success 25% 0% 33% 0% 0% 0%   Withdrawal 25% 0% 0% 0% 0% 0%   Total Percent 100% 0% 100% 0% 0% 0%		Total Enrolled	0	0	0	0	0	0
Non-Success 25% 0% 33% 0% 0% 0%   Withdrawal 25% 0% 0% 0% 0% 0%   Total Percent 100% 0% 100% 0% 0% 0%	White							
Withdrawal 25% 0% 0% 0% 0% 0%   Total Percent 100% 0% 100% 0% 0% 0%		Success	50%	0%	67%	0%	0%	0%
Withdrawal 25% 0% 0% 0% 0% 0%   Total Percent 100% 0% 100% 0% 0% 0%		Non-Success	25%	0%	33%	0%	0%	0%
Total Percent 100% 0% 100% 0% 0% 0%								
		Total Percent			100%		0%	