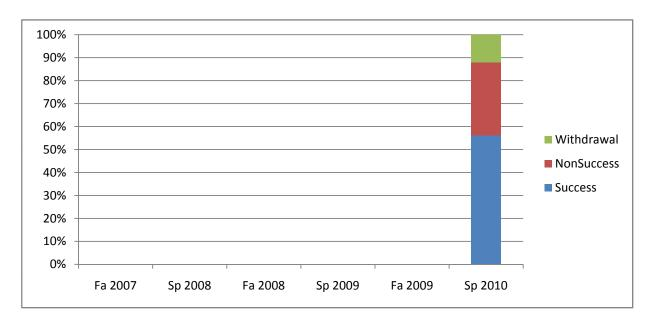
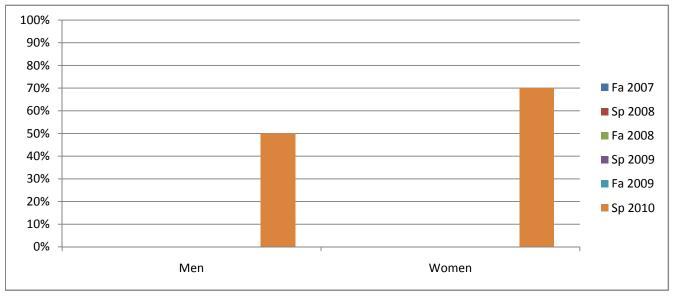
Chabot Success, Non-Success, and Withdrawal Rates By Semester Course: MCOM 43



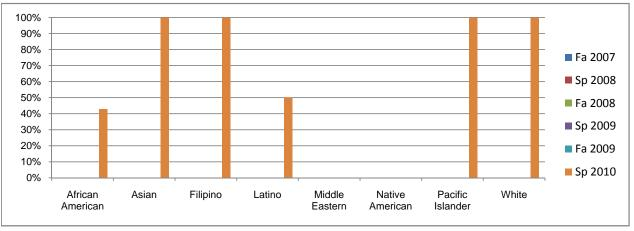
	Fa 2007	Sp 2008	Fa 2008	Sp 2009	Fa 2009	Sp 2010
Success	0%	0%	0%	0%	0%	56%
Non-Success	0%	0%	0%	0%	0%	32%
Withdrawal	0%	0%	0%	0%	0%	12%
Total Percent	0%	0%	0%	0%	0%	100%
Total Enrolled	0	0	0	0	0	25

Chabot Success Rates By Gender and Semester Course: MCOM 43



	Fa 2007	Sp 2008	Fa 2008	Sp 2009	Fa 2009	Sp 2010
Men						
Success	0%	0%	0%	0%	0%	50%
Non-Success	0%	0%	0%	0%	0%	43%
Withdrawal	0%	0%	0%	0%	0%	7%
Total Percent	0%	0%	0%	0%	0%	100%
Total Enrolled	0	0	0	0	0	14
Women						
Success	0%	0%	0%	0%	0%	70%
Non-Success	0%	0%	0%	0%	0%	10%
Withdrawal	0%	0%	0%	0%	0%	20%
Total Percent	0%	0%	0%	0%	0%	100%
Total Enrolled	0	0	0	0	0	10

Chabot Success Rates By Ethnicity and Semester Course: MCOM 43



		Fa 2007	Sp 2008	Fa 2008	Sp 2009	Fa 2009	Sp 2010
African Ame							
	Success	0%	0%	0%	0%	0%	43%
	Non-Success	0%	0%	0%	0%	0%	50%
	Withdrawal	0%	0%	0%	0%	0%	7%
	Total Percent	0%	0%	0%	0%	0%	100%
	Total Enrolled	0	0	0	0	0	14
Asian							
	Success	0%	0%	0%	0%	0%	100%
	Non-Success	0%	0%	0%	0%	0%	0%
	Withdrawal	0%	0%	0%	0%	0%	0%
	Total Percent	0%	0%	0%	0%	0%	100%
	Total Enrolled	0	0	0	0	0	1
Filipino							
	Success	0%	0%	0%	0%	0%	100%
	Non-Success	0%	0%	0%	0%	0%	0%
	Withdrawal	0%	0%	0%	0%	0%	0%
	Total Percent	0%	0%	0%	0%	0%	100%
	Total Enrolled	0	0	0	0	0	2
Latino							
	Success	0%	0%	0%	0%	0%	50%
	Non-Success	0%	0%	0%	0%	0%	17%
	Withdrawal	0%	0%	0%	0%	0%	33%
	Total Percent	0%	0%	0%	0%	0%	100%
	Total Enrolled	0	0	0	0	0	6
Middle Easte	ern						
	Success	0%	0%	0%	0%	0%	0%
	Non-Success	0%	0%	0%	0%	0%	0%
	Withdrawal	0%	0%	0%	0%	0%	0%
	Total Percent	0%	0%	0%	0%	0%	0%
	Total Enrolled	0	0	0	0	0	0
Native Amer	ican	•	-			-	-
	Success	0%	0%	0%	0%	0%	0%
	Non-Success	0%	0%	0%	0%	0%	0%
	Withdrawal	0%	0%	0%	0%	0%	0%
	Total Percent	0%	0%	0%	0%	0%	0%
	Total Enrolled	0	0	0	0	0	0
Pacific Islan		•	•	·	·	·	Ū
i donio isian	Success	0%	0%	0%	0%	0%	100%
	Non-Success	0%	0%	0%	0%	0%	0%
	Withdrawal	0%	0%	0%	0%	0%	0%
	Total Percent	0%	0%	0%	0%	0%	100%
	Total Enrolled	0% 0	0%	0% 0	0% 0	0%	100%
White	TOTAL ETHOREU	U	U	U	U	U	ı
MAIIIG	Cuasasa	00/	00/	00/	00/	00/	1000/
	Success	0%	0%	0%	0%	0%	100%
	Non-Success	0%	0%	0%	0%	0%	0%
	Withdrawal	0%	0%	0%	0%	0%	0%
	Total Percent	0%	0%	0%	0%	0%	100%
	Total Enrolled	0	0	0	0	0	1