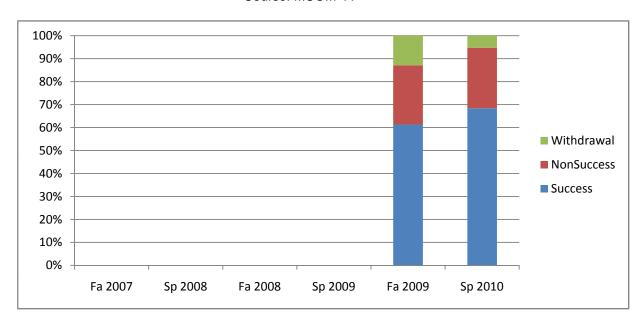
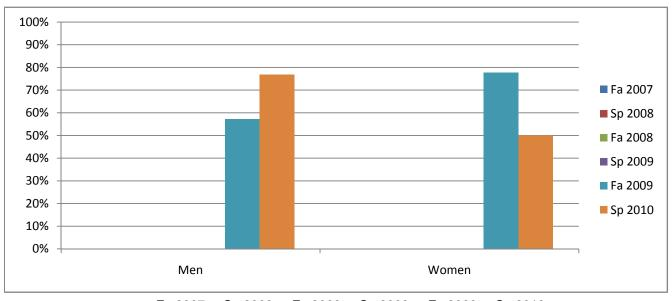
Chabot Success, Non-Success, and Withdrawal Rates By Semester Course: MCOM 44



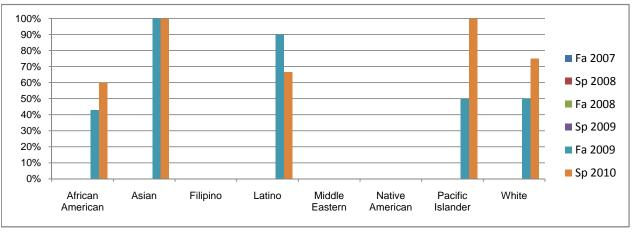
	Fa 2007	Sp 2008	Fa 2008	Sp 2009	Fa 2009	Sp 2010
Success	0%	0%	0%	0%	61%	68%
Non-Success	0%	0%	0%	0%	26%	26%
Withdrawal	0%	0%	0%	0%	13%	5%
Total Percent	0%	0%	0%	0%	100%	100%
Total Enrolled	0	0	0	0	31	38

Chabot Success Rates By Gender and Semester Course: MCOM 44



	Fa 2007	Sp 2008	Fa 2008	Sp 2009	Fa 2009	Sp 2010
Men						
Success	0%	0%	0%	0%	57%	77%
Non-Success	0%	0%	0%	0%	24%	19%
Withdrawal	0%	0%	0%	0%	19%	4%
Total Percent	0%	0%	0%	0%	100%	100%
Total Enrolled	0	0	0	0	21	26
Women						
Success	0%	0%	0%	0%	78%	50%
Non-Success	0%	0%	0%	0%	22%	42%
Withdrawal	0%	0%	0%	0%	0%	8%
Total Percent	0%	0%	0%	0%	100%	100%
Total Enrolled	0	0	0	0	9	12

Chabot Success Rates By Ethnicity and Semester Course: MCOM 44



		Fa 2007	Sp 2008	Fa 2008	Sp 2009	Fa 2009	Sp 2010
African Ame	rican						
	Success	0%	0%	0%	0%	43%	60%
	Non-Success	0%	0%	0%	0%	36%	35%
	Withdrawal	0%	0%	0%	0%	21%	5%
	Total Percent	0%	0%	0%	0%	100%	100%
	Total Enrolled	0	0	0	0	14	20
Asian							
	Success	0%	0%	0%	0%	100%	100%
	Non-Success	0%	0%	0%	0%	0%	0%
	Withdrawal	0%	0%	0%	0%	0%	0%
	Total Percent	0%	0%	0%	0%	100%	100%
	Total Enrolled	0	0	0	0	2	3
ilipino	rotal Emolioa	· ·	ŭ	Ū	ŭ	-	Ū
•	Success	0%	0%	0%	0%	0%	0%
	Non-Success	0%	0%	0%	0%	100%	0%
	Withdrawal	0%	0%	0%	0%	0%	0%
	Total Percent	0%	0%	0%	0%	100%	0%
	Total Enrolled	0	0	0	0	1	0
_atino		•	-	-	-	_	
	Success	0%	0%	0%	0%	90%	67%
	Non-Success	0%	0%	0%	0%	0%	33%
	Withdrawal	0%	0%	0%	0%	10%	0%
	Total Percent	0%	0%	0%	0%	100%	100%
	Total Enrolled	0	0	0	0	10	9
/liddle Easte		•	•	Ū	·		J
	Success	0%	0%	0%	0%	0%	0%
	Non-Success	0%	0%	0%	0%	0%	0%
	Withdrawal	0%	0%	0%	0%	0%	0%
	Total Percent	0%	0%	0%	0%	0%	0%
	Total Enrolled	0	0	0	0	0	0 / 0
lative Amer		U	U	U	U	U	U
ative Aillei	Success	0%	0%	0%	0%	0%	0%
	Non-Success	0%	0%	0%	0%	0%	0%
	Withdrawal	0%	0%	0% 0%	0%	0%	0%
				0% 0%	0%		
	Total Percent	0%	0%			0%	0%
:¢:	Total Enrolled	0	0	0	0	0	0
Pacific Islan	aer Success	0%	0%	0%	0%	50%	100%
	Non-Success	0%	0%	0%	0%	50%	0%
	Withdrawal	0%	0%	0%	0%	0%	0%
	Total Percent	0%	0%	0%	0%	100%	100%
	Total Enrolled	0	0	0	0	2	1
Vhite			•••	•••	•••	=00:	
	Success	0%	0%	0%	0%	50%	75%
	Non-Success	0%	0%	0%	0%	50%	0%
	Withdrawal	0%	0%	0%	0%	0%	25%
	Total Percent	0%	0%	0%	0%	100%	100%
	Total Enrolled	0	0	0	0	2	4