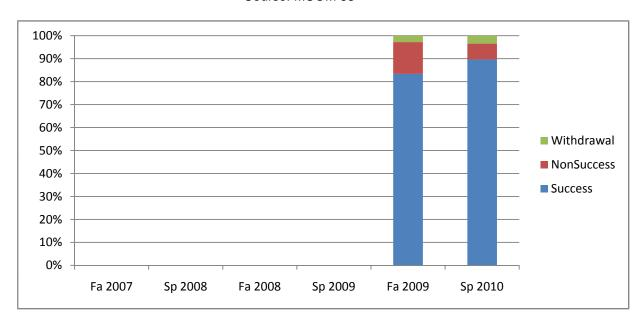
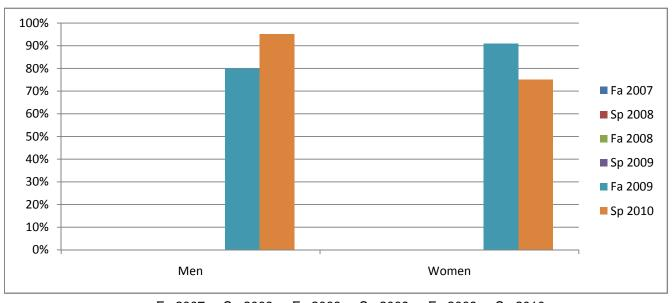
Chabot Success, Non-Success, and Withdrawal Rates By Semester Course: MCOM 58



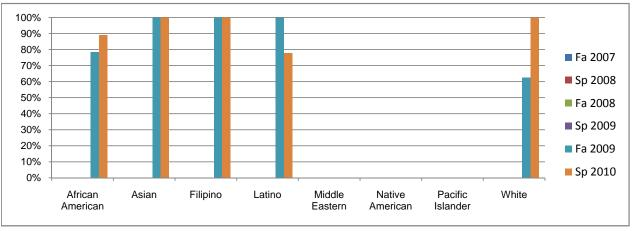
	Fa 2007	Sp 2008	Fa 2008	Sp 2009	Fa 2009	Sp 2010
Success	0%	0%	0%	0%	83%	90%
Non-Success	0%	0%	0%	0%	14%	7%
Withdrawal	0%	0%	0%	0%	3%	3%
Total Percent	0%	0%	0%	0%	100%	100%
Total Enrolled	0	0	0	0	36	29

Chabot Success Rates By Gender and Semester Course: MCOM 58



	Fa 2007	Sp 2008	Fa 2008	Sp 2009	Fa 2009	Sp 2010
Men						
Success	0%	0%	0%	0%	80%	95%
Non-Success	0%	0%	0%	0%	16%	0%
Withdrawal	0%	0%	0%	0%	4%	5%
Total Percent	0%	0%	0%	0%	100%	100%
Total Enrolled	0	0	0	0	25	21
Women						
Success	0%	0%	0%	0%	91%	75%
Non-Success	0%	0%	0%	0%	9%	25%
Withdrawal	0%	0%	0%	0%	0%	0%
Total Percent	0%	0%	0%	0%	100%	100%
Total Enrolled	0	0	0	0	11	8

Chabot Success Rates By Ethnicity and Semester Course: MCOM 58



		Fa 2007	Sp 2008	Fa 2008	Sp 2009	Fa 2009	Sp 2010
African Am							
	Success	0%	0%	0%	0%	79%	89%
	Non-Success	0%	0%	0%	0%	21%	11%
	Withdrawal	0%	0%	0%	0%	0%	0%
	Total Percent	0%	0%	0%	0%	100%	100%
	Total Enrolled	0	0	0	0	14	9
Asian							
	Success	0%	0%	0%	0%	100%	100%
	Non-Success	0%	0%	0%	0%	0%	0%
	Withdrawal	0%	0%	0%	0%	0%	0%
	Total Percent	0%	0%	0%	0%	100%	100%
	Total Enrolled	0	0	0	0	1	1
ilipino							
•	Success	0%	0%	0%	0%	100%	100%
	Non-Success	0%	0%	0%	0%	0%	0%
	Withdrawal	0%	0%	0%	0%	0%	0%
	Total Percent	0%	0%	0%	0%	100%	100%
	Total Enrolled	0	0	0	0	3	3
_atino		•	•	J	J	ū	·
	Success	0%	0%	0%	0%	100%	78%
	Non-Success	0%	0%	0%	0%	0%	11%
	Withdrawal	0%	0%	0%	0%	0%	11%
	Total Percent	0%	0%	0%	0%	100%	100%
	Total Enrolled	0	0	0	0	6	9
/liddle Eas		· ·	Ū	Ū	Ū	J	3
madic Eus	Success	0%	0%	0%	0%	0%	0%
	Non-Success	0%	0%	0%	0%	0%	0%
	Withdrawal	0%	0%	0%	0%	0%	0%
	Total Percent	0%	0%	0%	0%	0%	0%
	Total Enrolled	0 %	0	0%	0 %	0 %	0 /0
lative Ame		U	U	U	U	U	U
lative Ame		0%	0%	0%	0%	0%	0%
	Success						
	Non-Success	0%	0%	0%	0%	0%	0%
	Withdrawal	0%	0%	0%	0%	0%	0%
	Total Percent	0%	0%	0%	0%	0%	0%
	Total Enrolled	0	0	0	0	0	0
Pacific Isla		001	00/	00/	00/	00/	001
	Success	0%	0%	0%	0%	0%	0%
	Non-Success	0%	0%	0%	0%	0%	0%
	Withdrawal	0%	0%	0%	0%	0%	0%
	Total Percent	0%	0%	0%	0%	0%	0%
	Total Enrolled	0	0	0	0	0	0
Vhite							
	Success	0%	0%	0%	0%	63%	100%
	Non-Success	0%	0%	0%	0%	25%	0%
	Withdrawal	0%	0%	0%	0%	13%	0%
	Total Percent	0%	0%	0%	0%	100%	100%
	Total Enrolled	0	0	0	0	8	4