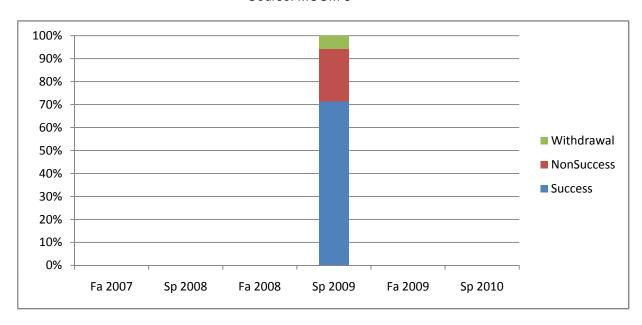
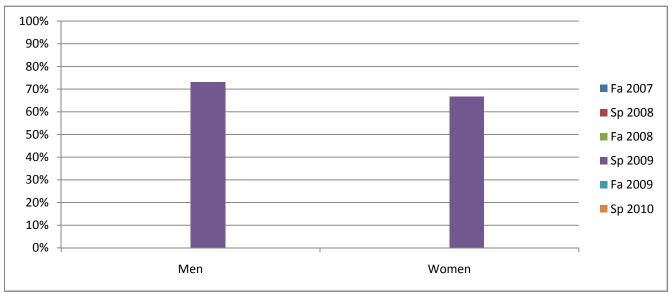
Chabot Success, Non-Success, and Withdrawal Rates By Semester Course: MCOM 8



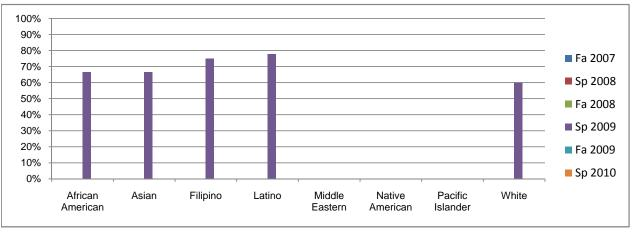
Non-Success	0%	0%	0%	23%	0%	0%
Withdrawal	0%	0%	0%	6%	0%	0%
Total Percent Total Enrolled	0% 0	0% 0	0% 0	100% 35	0% 0	0% 0
Total Efficied	U	U	U	J J	U	U

Chabot Success Rates By Gender and Semester Course: MCOM 8



	Fa 2007	Sp 2008	Fa 2008	Sp 2009	Fa 2009	Sp 2010
Men						
Success	0%	0%	0%	73%	0%	0%
Non-Success	0%	0%	0%	19%	0%	0%
Withdrawal	0%	0%	0%	8%	0%	0%
Total Percent	0%	0%	0%	100%	0%	0%
Total Enrolled	0	0	0	26	0	0
Women						
Success	0%	0%	0%	67%	0%	0%
Non-Success	0%	0%	0%	33%	0%	0%
Withdrawal	0%	0%	0%	0%	0%	0%
Total Percent	0%	0%	0%	100%	0%	0%
Total Enrolled	0	0	0	9	0	0

Chabot Success Rates By Ethnicity and Semester Course: MCOM 8



		Fa 2007	Sp 2008	Fa 2008	Sp 2009	Fa 2009	Sp 2010
African An							
	Success	0%	0%	0%	67%	0%	0%
	Non-Success	0%	0%	0%	25%	0%	0%
	Withdrawal	0%	0%	0%	8%	0%	0%
	Total Percent	0%	0%	0%	100%	0%	0%
	Total Enrolled	0	0	0	12	0	0
Asian							
	Success	0%	0%	0%	67%	0%	0%
	Non-Success	0%	0%	0%	33%	0%	0%
	Withdrawal	0%	0%	0%	0%	0%	0%
	Total Percent	0%	0%	0%	100%	0%	0%
	Total Enrolled	0	0	0	3	0	0
Filipino							
•	Success	0%	0%	0%	75%	0%	0%
	Non-Success	0%	0%	0%	25%	0%	0%
	Withdrawal	0%	0%	0%	0%	0%	0%
	Total Percent	0%	0%	0%	100%	0%	0%
	Total Enrolled	0	0	0	4	0	0
Latino	. 514. 2554	•	•		•	•	•
	Success	0%	0%	0%	78%	0%	0%
	Non-Success	0%	0%	0%	22%	0%	0%
	Withdrawal	0%	0%	0%	0%	0%	0%
	Total Percent	0%	0%	0%	100%	0%	0%
	Total Fercent Total Enrolled	0	0	0	9	0	0
Middle Eas		U	U	U	9	U	U
Wilduic Las	Success	0%	0%	0%	0%	0%	0%
	Non-Success	0%	0%	0%	0%	0%	0%
	Withdrawal	0%	0%	0%	0%	0%	0%
	Total Percent	0%	0%	0%	0%	0%	0%
	Total Percent Total Enrolled	0% 0	0% 0	0% 0	0%	0%	0% 0
Native Am		U	U	U	U	U	U
native Am		00/	00/	00/	00/	00/	00/
	Success	0%	0%	0%	0%	0%	0%
	Non-Success	0%	0%	0%	0%	0%	0%
	Withdrawal	0%	0%	0%	0%	0%	0%
	Total Percent	0%	0%	0%	0%	0%	0%
	Total Enrolled	0	0	0	0	0	0
Pacific Isla		201	201	201	201	201	00/
	Success	0%	0%	0%	0%	0%	0%
	Non-Success	0%	0%	0%	0%	0%	0%
	Withdrawal	0%	0%	0%	0%	0%	0%
	Total Percent	0%	0%	0%	0%	0%	0%
	Total Enrolled	0	0	0	0	0	0
White							
	Success	0%	0%	0%	60%	0%	0%
	Non-Success	0%	0%	0%	20%	0%	0%
	Withdrawal	0%	0%	0%	20%	0%	0%
	Total Percent	0%	0%	0%	100%	0%	0%
	Total Enrolled	0	0	0	5	0	0