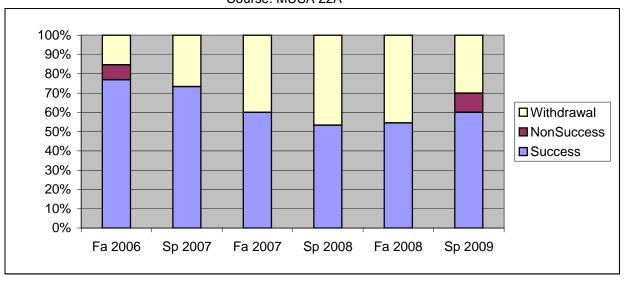
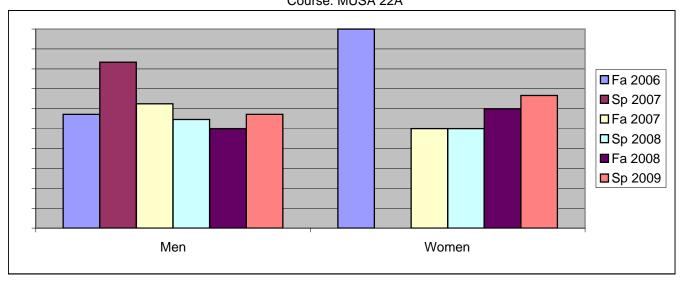
Chabot Success, Non-Success, and Withdrawal Rates By Semester Course: MUSA 22A



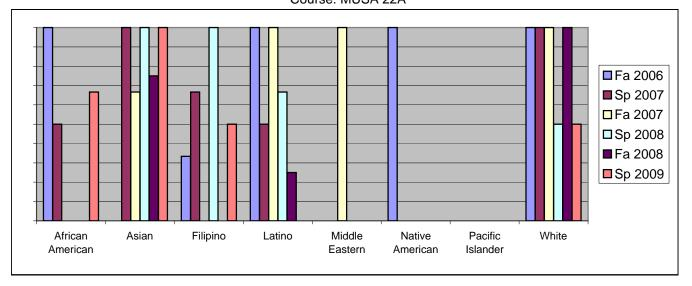
	Fa 2006	Sp 2007	Fa 2007	Sp 2008	Fa 2008	Sp 2009
Success	77%	73%	60%	53%	55%	60%
Non-Success	8%	0%	0%	0%	0%	10%
Withdrawal	15%	27%	40%	47%	45%	30%
Total Percent	100%	100%	100%	100%	100%	100%
Total Enrolled	13	15	15	15	11	10

Chabot Success Rates By Gender and Semester Course: MUSA 22A



	Fa 2006	Sp 2007	Fa 2007	Sp 2008	Fa 2008	Sp 2009
Men		•		·		
Success	57%	83%	63%	55%	50%	57%
Non-Success	14%	0%	0%	0%	0%	0%
Withdrawal	29%	17%	38%	45%	50%	43%
Total Percent	100%	100%	100%	100%	100%	100%
Total Enrolled	7	12	8	11	6	7
Women						
Success	100%	0%	50%	50%	60%	67%
Non-Success	0%	0%	0%	0%	0%	33%
Withdrawal	0%	100%	50%	50%	40%	0%
Total Percent	100%	100%	100%	100%	100%	100%
Total Enrolled	4	2	6	4	5	3

Chabot Success Rates By Ethnicity and Semester Course: MUSA 22A



		Fa 2006	Sp 2007	Fa 2007	Sp 2008	Fa 2008	Sp 2009	
African A								
	Success	100%	50%		0%			
	Non-Success	0%	0%		0%			
	Withdrawal	0%	50%		100%		33%	
	Total Percent	100%						
	Total Enrolled	4	2	4	2	1	3	
Asian								
	Success	0%	100%					
	Non-Success	0%	0%		0%			
	Withdrawal	0%	0%		0%		0%	
	Total Percent	0%	100%				100%	
	Total Enrolled	0	1	6	2	4	1	
Filipino								
	Success	33%	67%	0%	100%	0%	50%	
	Non-Success	33%	0%	0%	0%	0%	0%	
	Withdrawal	33%	33%	0%	0%	0%	50%	
	Total Percent	100%	100%	0%	100%	0%	100%	
	Total Enrolled	3	3	0	2	0	2	
Latino								
	Success	100%	50%	100%	67%	25%	0%	
	Non-Success	0%	0%	0%	0%	0%	100%	
	Withdrawal	0%	50%	0%	33%	75%	0%	
	Total Percent	100%	100%	100%	100%	100%	100%	
	Total Enrolled	2	2	2	3	4	1	
Middle Eastern								
	Success	0%	0%	100%	0%	0%	0%	
	Non-Success	0%	0%	0%	0%	0%	0%	
	Withdrawal	0%	0%	0%	100%	0%	0%	
	Total Percent	0%	0%	100%	100%	0%	0%	
	Total Enrolled	0	0	1	1	0	0	
Native American								
	Success	100%	0%	0%	0%	0%	0%	
	Non-Success	0%	0%	0%	0%	0%	0%	
	Withdrawal	0%	0%	0%	0%	0%	0%	

	Total Percent	100%	0%	0%	0%	0%	0%	
	Total Enrolled	1	0	0	0	0	0	
Pacific Is	slander							
	Success	0%	0%	0%	0%	0%	0%	
	Non-Success	0%	0%	0%	0%	0%	0%	
	Withdrawal	0%	0%	0%	0%	0%	0%	
	Total Percent	0%	0%	0%	0%	0%	0%	
	Total Enrolled	0	0	0	0	0	0	
White								
	Success	100%	100%	100%	50%	100%	50%	
	Non-Success	0%	0%	0%	0%	0%	0%	
	Withdrawal	0%	0%	0%	50%	0%	50%	
	Total Percent	100%	100%	100%	100%	100%	100%	
	Total Enrolled	1	2	1	2	2	2	