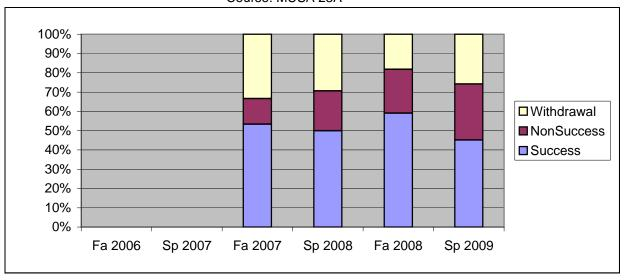
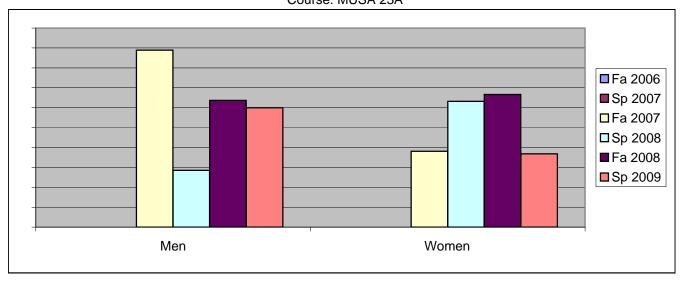
Chabot Success, Non-Success, and Withdrawal Rates By Semester Course: MUSA 23A



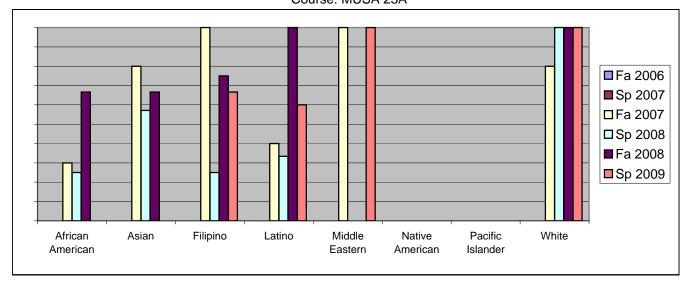
	Fa 2006	Sp 2007	Fa 2007	Sp 2008	Fa 2008	Sp 2009
Success	0%	0%	53%	50%	59%	45%
Non-Success	0%	0%	13%	21%	23%	29%
Withdrawal	0%	0%	33%	29%	18%	26%
Total Percent	0%	0%	100%	100%	100%	100%
Total Enrolled	0	0	30	34	22	31

Chabot Success Rates By Gender and Semester Course: MUSA 23A



	Fa 2006	Sp 2007	Fa 2007	Sp 2008	Fa 2008	Sp 2009
Men		•		·		•
Success	0%	0%	89%	29%	64%	60%
Non-Success	0%	0%	0%	14%	27%	20%
Withdrawal	0%	0%	11%	57%	9%	20%
Total Percent	0%	0%	100%	100%	100%	100%
Total Enrolled	0	0	9	14	11	10
Women						
Success	0%	0%	38%	63%	67%	37%
Non-Success	0%	0%	19%	26%	11%	32%
Withdrawal	0%	0%	43%	11%	22%	32%
Total Percent	0%	0%	100%	100%	100%	100%
Total Enrolled	0	0	21	19	9	19

Chabot Success Rates By Ethnicity and Semester Course: MUSA 23A



		Fa 2006	Sp 2007	Fa 2007	Sp 2008	Fa 2008	Sp 2009	
African American								
	Success	0%			25%			
	Non-Success	0%			13%			
	Withdrawal	0%			63%			
	Total Percent	0%				100%		
	Total Enrolled	0	0	10	8	6	10	
Asian								
	Success	0%						
	Non-Success	0%	0%	0%	14%	17%	67%	
	Withdrawal	0%	0%	20%	29%	17%	33%	
	Total Percent	0%	0%	100%	100%	100%	100%	
	Total Enrolled	0	0	5	7	6	3	
Filipino								
	Success	0%	0%	100%	25%	75%	67%	
	Non-Success	0%	0%	0%	38%	25%	0%	
	Withdrawal	0%	0%	0%	38%	0%	33%	
	Total Percent	0%	0%	100%	100%	100%	100%	
	Total Enrolled	0	0	1	8	4	3	
Latino								
	Success	0%	0%	40%	33%	100%	60%	
	Non-Success	0%	0%	40%	67%	0%	20%	
	Withdrawal	0%	0%	20%	0%	0%	20%	
	Total Percent	0%	0%	100%	100%	100%	100%	
	Total Enrolled	0	0	5	3	1	5	
Middle Eastern								
	Success	0%	0%	100%	0%	0%	100%	
	Non-Success	0%	0%	0%	0%	0%	0%	
	Withdrawal	0%	0%	0%	0%	0%	0%	
	Total Percent	0%	0%	100%	0%	0%	100%	
	Total Enrolled	0	0	1	0	0	1	
Native American								
	Success	0%	0%	0%	0%	0%	0%	
	Non-Success	0%	0%	0%	0%	0%	0%	
	Withdrawal	0%	0%	0%	0%	0%	0%	

	Total Percent	0%	0%	0%	0%	0%	0%
	Total Enrolled	0	0	0	0	0	0
Pacific Is	slander						
	Success	0%	0%	0%	0%	0%	0%
	Non-Success	0%	0%	0%	0%	0%	0%
	Withdrawal	0%	0%	0%	0%	0%	0%
	Total Percent	0%	0%	0%	0%	0%	0%
	Total Enrolled	0	0	0	0	0	0
White							
	Success	0%	0%	80%	100%	100%	100%
	Non-Success	0%	0%	0%	0%	0%	0%
	Withdrawal	0%	0%	20%	0%	0%	0%
	Total Percent	0%	0%	100%	100%	100%	100%
	Total Enrolled	0	0	5	5	1	5