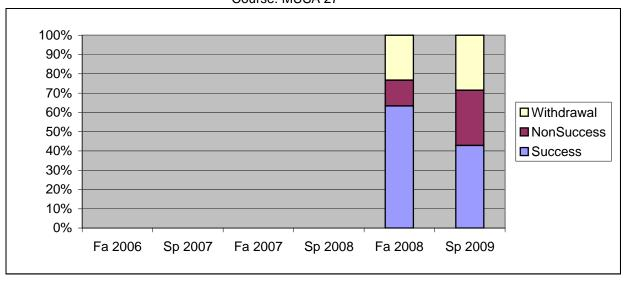
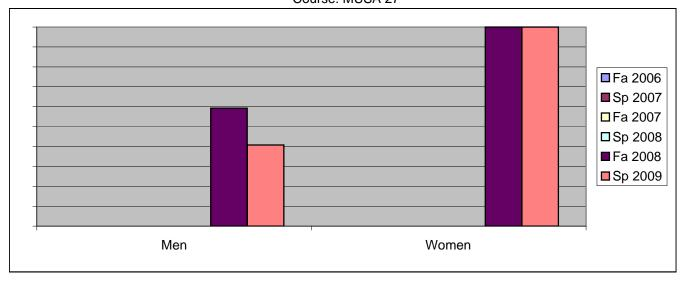
Chabot Success, Non-Success, and Withdrawal Rates By Semester Course: MUSA 27



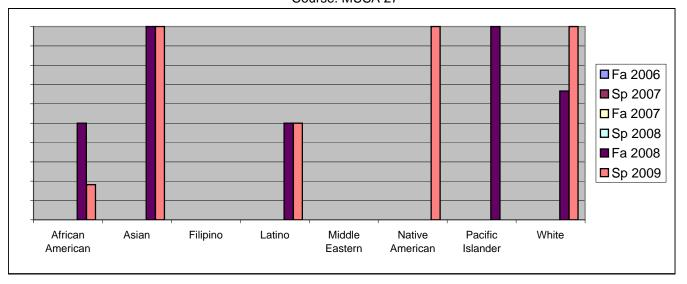
	Fa 2006	Sp 2007	Fa 2007	Sp 2008	Fa 2008	Sp 2009
Success	0%	0%	0%	0%	63%	43%
Non-Success	0%	0%	0%	0%	13%	29%
Withdrawal	0%	0%	0%	0%	23%	29%
Total Percent	0%	0%	0%	0%	100%	100%
Total Enrolled	0	0	0	0	30	28

Chabot Success Rates By Gender and Semester Course: MUSA 27



	Fa 2006	Sp 2007	Fa 2007	Sp 2008	Fa 2008	Sp 2009
Men		•		•		•
Success	0%	0%	0%	0%	59%	41%
Non-Success	0%	0%	0%	0%	15%	30%
Withdrawal	0%	0%	0%	0%	26%	30%
Total Percent	0%	0%	0%	0%	100%	100%
Total Enrolled	0	0	0	0	27	27
Women						
Success	0%	0%	0%	0%	100%	100%
Non-Success	0%	0%	0%	0%	0%	0%
Withdrawal	0%	0%	0%	0%	0%	0%
Total Percent	0%	0%	0%	0%	100%	100%
Total Enrolled	0	0	0	0	2	1

Chabot Success Rates By Ethnicity and Semester Course: MUSA 27



		Fa 2006	Sp 2007	Fa 2007	Sp 2008	Fa 2008	Sp 2009		
African American									
	Success	0%	0%	0%	0%	50%	18%		
	Non-Success	0%	0%	0%	0%	8%	36%		
	Withdrawal	0%	0%	0%	0%	42%	45%		
	Total Percent	0%	0%	0%	0%	100%	100%		
	Total Enrolled	0	0	0	0	12	11		
Asian									
	Success	0%	0%	0%	0%	100%	100%		
	Non-Success	0%	0%	0%	0%	0%	0%		
	Withdrawal	0%	0%	0%	0%	0%	0%		
	Total Percent	0%	0%	0%	0%	100%	100%		
	Total Enrolled	0	0	0	0	3	1		
Filipino									
	Success	0%	0%	0%	0%	0%	0%		
	Non-Success	0%	0%	0%	0%	0%	100%		
	Withdrawal	0%	0%	0%	0%	0%	0%		
	Total Percent	0%	0%	0%	0%	0%	100%		
	Total Enrolled	0	0	0	0	0	2		
Latino									
	Success	0%	0%	0%	0%	50%	50%		
	Non-Success	0%	0%	0%	0%	17%	17%		
	Withdrawal	0%	0%	0%	0%	33%	33%		
	Total Percent	0%	0%	0%	0%	100%	100%		
	Total Enrolled	0	0	0	0	6	6		
Middle E	astern								
	Success	0%	0%	0%	0%	0%	0%		
	Non-Success	0%	0%	0%	0%	0%	0%		
	Withdrawal	0%	0%	0%	0%	0%	0%		
	Total Percent	0%	0%	0%	0%	0%	0%		
	Total Enrolled	0	0	0	0	0	0		
Native American									
	Success	0%	0%		0%				
	Non-Success	0%	0%	0%	0%	0%	0%		
	Withdrawal	0%	0%	0%	0%	0%	0%		

	Total Percent	0%	0%	0%	0%	0%	100%
	Total Enrolled	0	0	0	0	0	1
Pacific Is	lander						
	Success	0%	0%	0%	0%	100%	0%
	Non-Success	0%	0%	0%	0%	0%	0%
	Withdrawal	0%	0%	0%	0%	0%	0%
	Total Percent	0%	0%	0%	0%	100%	0%
	Total Enrolled	0	0	0	0	1	0
White							
	Success	0%	0%	0%	0%	67%	100%
	Non-Success	0%	0%	0%	0%	33%	0%
	Withdrawal	0%	0%	0%	0%	0%	0%
	Total Percent	0%	0%	0%	0%	100%	100%
	Total Enrolled	0	0	0	0	3	4