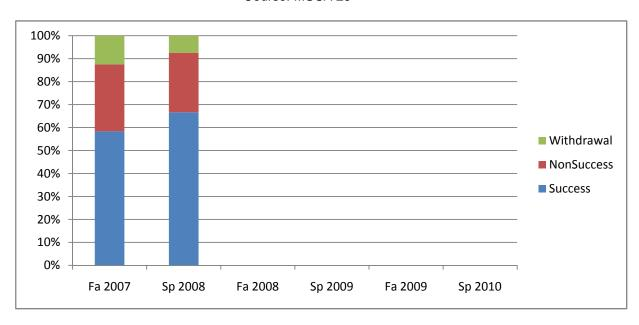
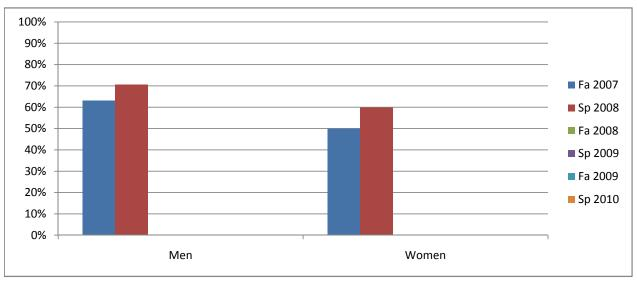
Chabot Success, Non-Success, and Withdrawal Rates By Semester Course: MUSA 20



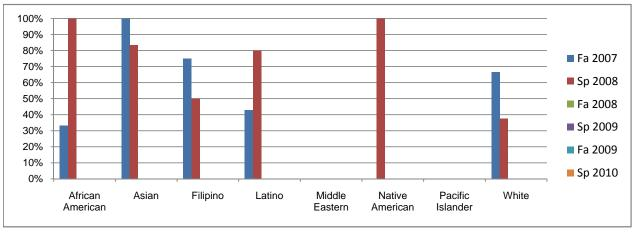
	Fa 2007	Sp 2008	Fa 2008	Sp 2009	Fa 2009	Sp 2010
Success	58%	67%	0%	0%	0%	0%
Non-Success	29%	26%	0%	0%	0%	0%
Withdrawal	13%	7%	0%	0%	0%	0%
Total Percent	100%	100%	0%	0%	0%	0%
Total Enrolled	24	27	0	0	0	0

Chabot Success Rates By Gender and Semester Course: MUSA 20



	Fa 2007	Sp 2008 Fa 2008		Sp 2009	Fa 2009	Sp 2010	
Men							
Success	63%	71%	0%	0%	0%	0%	
Non-Success	26%	18%	0%	0%	0%	0%	
Withdrawal	11%	12%	0%	0%	0%	0%	
Total Percent	100%	100%	0%	0%	0%	0%	
Total Enrolled	19	17	0	0	0	0	
Women							
Success	50%	60%	0%	0%	0%	0%	
Non-Success	25%	40%	0%	0%	0%	0%	
Withdrawal	25%	0%	0%	0%	0%	0%	
Total Percent	100%	100%	0%	0%	0%	0%	
Total Enrolled	4	10	0	0	0	0	

Chabot Success Rates By Ethnicity and Semester Course: MUSA 20



		Fa 2007	Sp 2008	Fa 2008	Sp 2009	Fa 2009	Sp 2010
African Americ							
-	Success	33%	100%	0%	0%	0%	0%
	lon-Success	33%	0%	0%	0%	0%	0%
	Vithdrawal	33%	0%	0%	0%	0%	0%
	otal Percent	100%	100%	0%	0%	0%	0%
Т	otal Enrolled	3	2	0	0	0	0
Asian							
5	Success	100%	83%	0%	0%	0%	0%
N	lon-Success	0%	0%	0%	0%	0%	0%
V	Vithdrawal	0%	17%	0%	0%	0%	0%
Т	otal Percent	100%	100%	0%	0%	0%	0%
Т	otal Enrolled	2	6	0	0	0	0
ilipino							
5	Success	75%	50%	0%	0%	0%	0%
١	lon-Success	25%	50%	0%	0%	0%	0%
V	Vithdrawal	0%	0%	0%	0%	0%	0%
Т	otal Percent	100%	100%	0%	0%	0%	0%
Т	otal Enrolled	4	2	0	0	0	0
_atino							
5	Success	43%	80%	0%	0%	0%	0%
١	lon-Success	43%	20%	0%	0%	0%	0%
V	Vithdrawal	14%	0%	0%	0%	0%	0%
Т	otal Percent	100%	100%	0%	0%	0%	0%
Т	otal Enrolled	7	5	0	0	0	0
Middle Easteri	1						
5	Success	0%	0%	0%	0%	0%	0%
١	lon-Success	0%	0%	0%	0%	0%	0%
V	Vithdrawal	0%	0%	0%	0%	0%	0%
Т	otal Percent	0%	0%	0%	0%	0%	0%
Т	otal Enrolled	0	0	0	0	0	0
Native Americ	an						
9	Success	0%	100%	0%	0%	0%	0%
N	lon-Success	0%	0%	0%	0%	0%	0%
	Vithdrawal	0%	0%	0%	0%	0%	0%
	otal Percent	0%	100%	0%	0%	0%	0%
	otal Enrolled	0	1	0	0	0	0
Pacific Islande		•	•	•	•	•	·
	Success	0%	0%	0%	0%	0%	0%
	lon-Success	0%	100%	0%	0%	0%	0%
	Vithdrawal	0%	0%	0%	0%	0%	0%
	otal Percent	0%	100%	0%	0%	0%	0%
	otal Enrolled	0 %	100 %	0	0	0	0 /8
Vhite '	otal Ellionou	J	•	Ü	Ü	0	U
	Success	67%	38%	0%	0%	0%	0%
	lon-Success	17%	50%	0%	0%	0%	0%
	Vithdrawal	17%	13%	0%	0%	0%	0%
	otal Percent	100%	100%	0%	0%	0%	0%
I	otal Enrolled	6	8	0	0	0	0