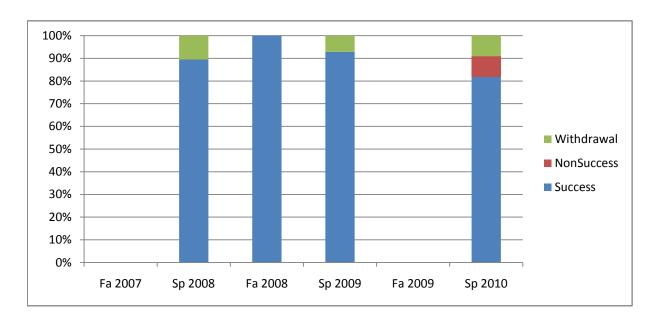
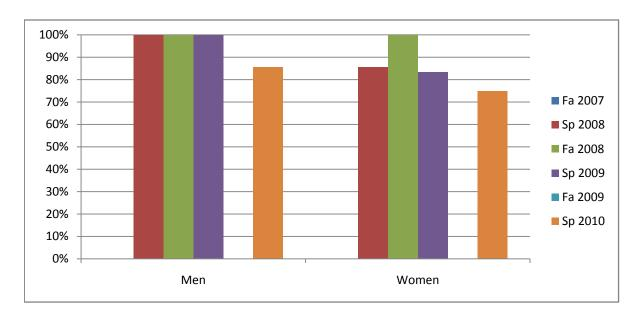
Chabot Success, Non-Success, and Withdrawal Rates By Semester Course: MUSA 21B



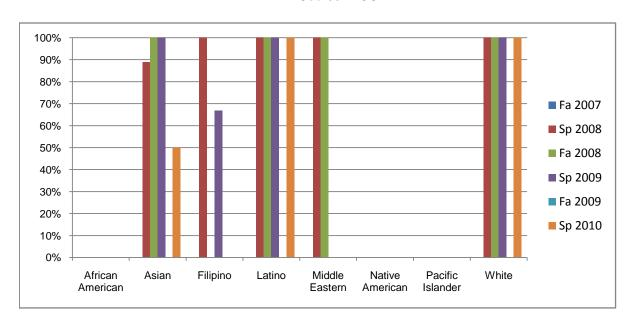
	Fa 2007	Sp 2008	Fa 2008	Sp 2009	Fa 2009	Sp 2010
Success	0%	89%	100%	93%	0%	82%
Non-Success	0%	0%	0%	0%	0%	9%
Withdrawal	0%	11%	0%	7%	0%	9%
Total Percent	0%	100%	100%	100%	0%	100%
Total Enrolled	0	19	11	14	0	11

Chabot Success Rates By Gender and Semester Course: MUSA 21B



	Fa 2007	Sp 2008	Fa 2008	Sp 2009	Fa 2009	Sp 2010
Men		•		•		•
Success	0%	100%	100%	100%	0%	86%
Non-Success	0%	0%	0%	0%	0%	0%
Withdrawal	0%	0%	0%	0%	0%	14%
Total Percent	0%	100%	100%	100%	0%	100%
Total Enrolled	0	5	3	8	0	7
Women						
Success	0%	86%	100%	83%	0%	75%
Non-Success	0%	0%	0%	0%	0%	25%
Withdrawal	0%	14%	0%	17%	0%	0%
Total Percent	0%	100%	100%	100%	0%	100%
Total Enrolled	0	14	8	6	0	4

Chabot Success Rates By Ethnicity and Semester Course: MUSA 21B



		Fa 2007	Sp 2008	Fa 2008	Sp 2009	Fa 2009	Sp 2010
African A	merican						
	Success	0%	0%	0%	0%	0%	0%
	Non-Success	0%	0%	0%	0%	0%	0%
	Withdrawal	0%	100%	0%	0%	0%	0%
	Total Percent	0%	100%	0%	0%	0%	0%
	Total Enrolled	0	1	0	0	0	0
Asian							
	Success	0%	89%	100%	100%	0%	50%
	Non-Success	0%	0%	0%	0%	0%	50%
	Withdrawal	0%	11%	0%	0%	0%	0%
	Total Percent	0%	100%	100%	100%	0%	100%
	Total Enrolled	0	9	4	2	0	2
Filipino							
	Success	0%	100%	0%	67%	0%	0%
	Non-Success	0%	0%	0%	0%	0%	0%
	Withdrawal	0%	0%	0%	33%	0%	0%
	Total Percent	0%	100%	0%	100%	0%	0%
	Total Enrolled	0	2	0	3	0	0
Latino							
	Success	0%	100%	100%	100%	0%	100%
	Non-Success	0%	0%	0%	0%	0%	0%
	Withdrawal	0%	0%	0%	0%	0%	0%
	Total Percent	0%	100%	100%	100%	0%	100%
	Total Enrolled	0	4	2	5	0	2
Middle E	astern						
	Success	0%	100%	100%	0%	0%	0%
	Non-Success	0%	0%	0%	0%	0%	0%
	Withdrawal	0%	0%	0%	0%	0%	0%

	Total Percent	0%	100%	100%	0%	0%	0%
	Total Enrolled	0	1	1	0	0	0
Native A	merican						
	Success	0%	0%	0%	0%	0%	0%
	Non-Success	0%	0%	0%	0%	0%	0%
	Withdrawal	0%	0%	0%	0%	0%	0%
	Total Percent	0%	0%	0%	0%	0%	0%
	Total Enrolled	0	0	0	0	0	0
Pacific Is	slander						
	Success	0%	0%	0%	0%	0%	0%
	Non-Success	0%	0%	0%	0%	0%	0%
	Withdrawal	0%	0%	0%	0%	0%	0%
	Total Percent	0%	0%	0%	0%	0%	0%
	Total Enrolled	0	0	0	0	0	0
White							
	Success	0%	100%	100%	100%	0%	100%
	Non-Success	0%	0%	0%	0%	0%	0%
	Withdrawal	0%	0%	0%	0%	0%	0%
	Total Percent	0%	100%	100%	100%	0%	100%
	Total Enrolled	0	2	4	4	0	4