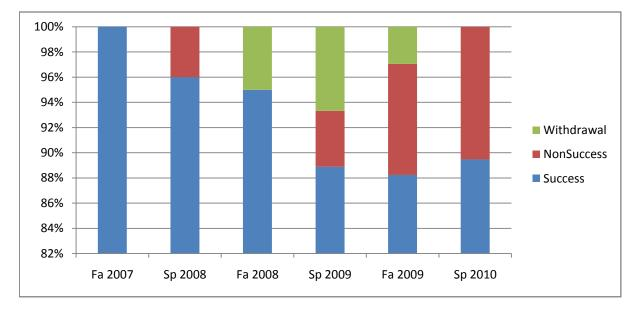
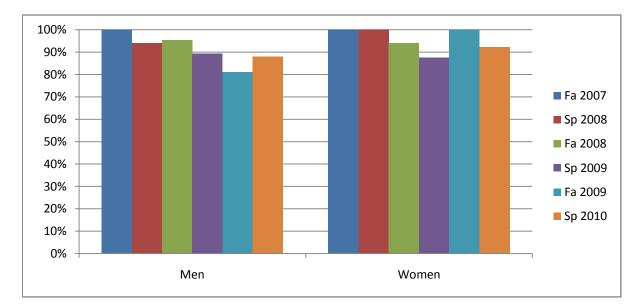
Chabot Success, Non-Success, and Withdrawal Rates By Semester Course: MUSA 24A



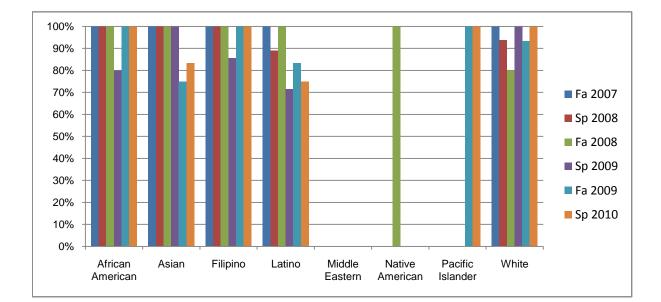
	Fa 2007	Sp 2008	Fa 2008	Sp 2009	Fa 2009	Sp 2010
Success	100%	96%	95%	89%	88%	89%
Non-Success	0%	4%	0%	4%	9%	11%
Withdrawal	0%	0%	5%	7%	3%	0%
Total Percent	100%	100%	100%	100%	100%	100%
Total Enrolled	54	50	40	45	34	38



Chabot Success Rates By Gender and Semester Course: MUSA 24A

	Fa 2007	Sp 2008	Fa 2008	Sp 2009	Fa 2009	Sp 2010
Men						
Success	100%	94%	95%	89%	81%	88%
Non-Success	0%	6%	0%	0%	14%	12%
Withdrawal	0%	0%	5%	11%	5%	0%
Total Percent	100%	100%	100%	100%	100%	100%
Total Enrolled	34	33	22	28	21	25
Women						
Success	100%	100%	94%	88%	100%	92%
Non-Success	0%	0%	0%	13%	0%	8%
Withdrawal	0%	0%	6%	0%	0%	0%
Total Percent	100%	100%	100%	100%	100%	100%
Total Enrolled	16	15	17	16	12	13

## Ethnicity\_Totals\_Course



Chabot Success Rates By Ethnicity and Semester Course: MUSA 24A

	Fa 2007	Sp 2008	Fa 2008	Sp 2009	Fa 2009	Sp 2010
African American						
Success	100%	100%	100%	80%	100%	100%
Non-Success	0%	0%	0%	0%	0%	0%
Withdrawal	0%	0%	0%	20%	0%	0%
Total Percent	100%	100%	100%	100%	100%	100%
Total Enrolled	2	3	6	5	2	5
Asian						
Success	100%	100%	100%	100%	75%	83%
Non-Success	0%	0%	0%	0%	25%	17%
Withdrawal	0%	0%	0%	0%	0%	0%
Total Percent	100%	100%	100%	100%	100%	100%
Total Enrolled	6	7	7	6	4	6
Filipino						
Success	100%	100%	100%	86%	100%	100%
Non-Success	0%	0%	0%	0%	0%	0%
Withdrawal	0%	0%	0%	14%	0%	0%
Total Percent	100%	100%	100%	100%	100%	100%
Total Enrolled	9	6	4	7	1	1
Latino						
Success	100%	89%	100%	71%	83%	75%
Non-Success	0%	11%	0%	14%	17%	25%
Withdrawal	0%	0%	0%	14%	0%	0%
Total Percent	100%	100%	100%	100%	100%	100%
Total Enrolled	10	9	7	7	6	8
Middle Eastern						
Success	0%	0%	0%	0%	0%	0%
Non-Success	0%	0%	0%	0%	0%	0%
Withdrawal	0%	0%	0%	0%	0%	0%

	Total Percent	0%	0%	0%	0%	0%	0%
	Total Enrolled	0	0	0	0	0	0
Native A	merican						
	Success	0%	0%	100%	0%	0%	0%
	Non-Success	0%	0%	0%	0%	0%	0%
	Withdrawal	0%	0%	0%	0%	0%	0%
	Total Percent	0%	0%	100%	0%	0%	0%
	Total Enrolled	0	0	1	0	0	0
Pacific Is	slander						
	Success	0%	0%	0%	0%	100%	100%
	Non-Success	0%	0%	0%	0%	0%	0%
	Withdrawal	0%	0%	0%	0%	0%	0%
	Total Percent	0%	0%	0%	0%	100%	100%
	Total Enrolled	0	0	0	0	2	1
White							
	Success	100%	94%	80%	100%	93%	100%
	Non-Success	0%	6%	0%	0%	0%	0%
	Withdrawal	0%	0%	20%	0%	7%	0%
	Total Percent	100%	100%	100%	100%	100%	100%
	Total Enrolled	15	16	10	11	15	13