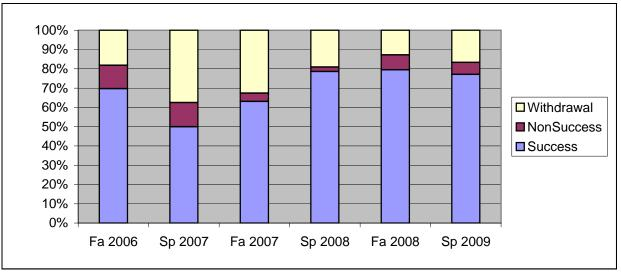
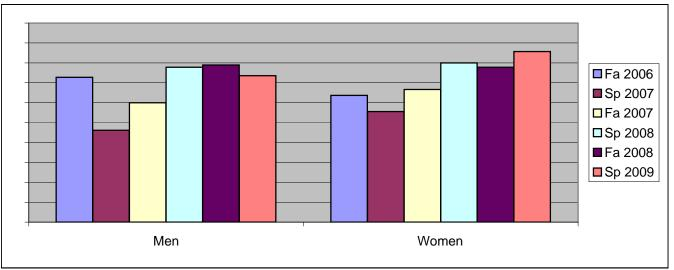
Chabot Success, Non-Success, and Withdrawal Rates By Semester Course: MUSL 4



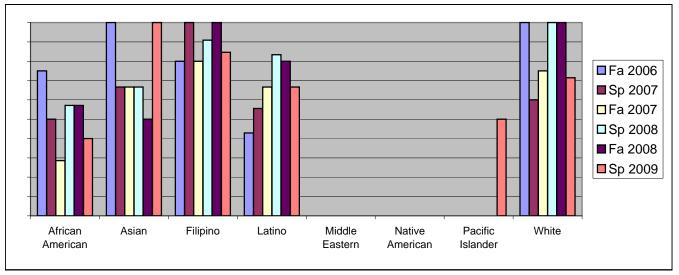
	Fa 2006	Sp 2007	Fa 2007	Sp 2008	Fa 2008	Sp 2009
Success	70%	50%	63%	79%	79%	77%
Non-Success	12%	13%	4%	2%	8%	6%
Withdrawal	18%	38%	33%	19%	13%	17%
Total Percent	100%	100%	100%	100%	100%	100%
Total Enrolled	33	32	46	42	39	48

Chabot Success Rates By Gender and Semester Course: MUSL 4



	Fa 2006	Sp 2007	Fa 2007	Sp 2008	Fa 2008	Sp 2009
Men						
Success	73%	46%	60%	78%	79%	74%
Non-Success	18%	8%	4%	4%	0%	9%
Withdrawal	9%	46%	36%	19%	21%	18%
Total Percent	100%	100%	100%	100%	100%	100%
Total Enrolled	22	13	25	27	19	34
Women						
Success	64%	56%	67%	80%	78%	86%
Non-Success	0%	17%	5%	0%	17%	0%
Withdrawal	36%	28%	29%	20%	6%	14%
Total Percent	100%	100%	100%	100%	100%	100%
Total Enrolled	11	18	21	15	18	14

Chabot Success Rates By Ethnicity and Semester Course: MUSL 4



		Fa 2006	Sp 2007	Fa 2007	Sp 2008	Fa 2008	Sp 2009
African A							
	Success	75%	50%				
	Non-Success	13%	0%	0%			
	Withdrawal	13%	50%	71%		43%	
	Total Percent	100%	100%				
	Total Enrolled	8	8	7	7	7	5
Asian							
	Success	100%	67%				
	Non-Success	0%	0%	0%		25%	
	Withdrawal	0%	33%	33%		25%	
	Total Percent	100%	100%				
	Total Enrolled	3	3	12	9	4	9
Filipino							
	Success	80%	100%				
	Non-Success	0%	0%	0%			8%
	Withdrawal	20%	0%	20%	9%	0%	8%
	Total Percent	100%	100%	100%	100%	100%	100%
	Total Enrolled	5	1	5	11	5	13
Latino							
	Success	43%	56%	67%	83%	80%	67%
	Non-Success	14%	11%	0%	0%	13%	0%
	Withdrawal	43%	33%	33%	17%	7%	33%
	Total Percent	100%	100%	100%	100%	100%	100%
	Total Enrolled	7	9	9	6	15	6
Middle Ea	astern						
	Success	0%	0%	0%	0%	0%	0%
	Non-Success	0%	0%	100%	0%	0%	0%
	Withdrawal	0%	0%	0%	0%	0%	0%
	Total Percent	0%	0%	100%	0%	0%	0%
	Total Enrolled	0	0	1	0	0	0
Native Ar	merican						
	Success	0%	0%	0%	0%	0%	0%
	Non-Success	0%	0%	0%	0%	0%	0%
	Withdrawal	0%	0%	0%	0%	0%	0%

	Total Percent	0%	0%	0%	0%	0%	0%
	Total Enrolled	0	0	0	0	0	0
Pacific Is	slander						
	Success	0%	0%	0%	0%	0%	50%
	Non-Success	0%	0%	0%	0%	0%	0%
	Withdrawal	0%	100%	100%	0%	0%	50%
	Total Percent	0%	100%	100%	0%	0%	100%
	Total Enrolled	0	1	1	0	0	2
White							
	Success	1000/	000/		10001		
	Success	100%	60%	75%	100%	100%	71%
	Non-Success	0%	60% 40%	75% 13%	100% 0%	100% 0%	71% 0%
	Non-Success	0%	40%	13%	0%	0%	0%