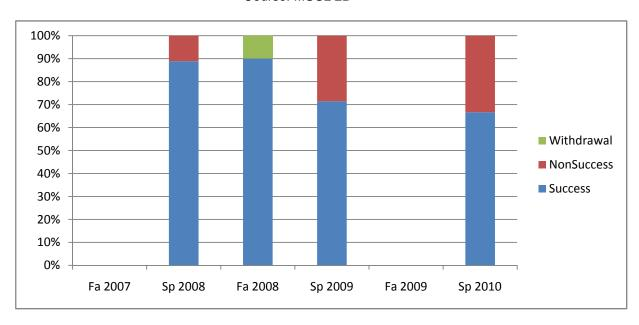
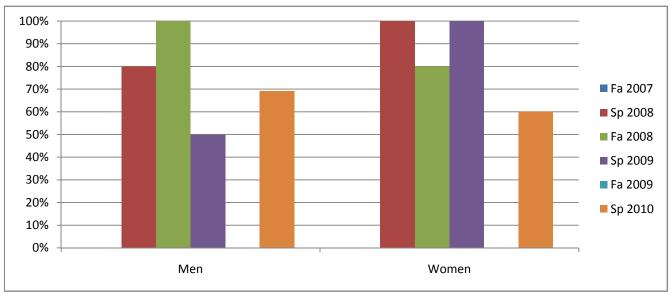
Chabot Success, Non-Success, and Withdrawal Rates By Semester Course: MUSL 2B



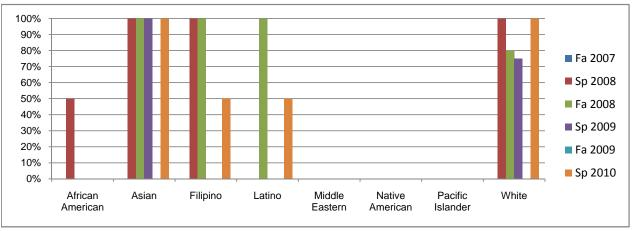
Total Enrolled	0	9	10	7	0	18
Total Percent	0%	100%	100%	100%	0%	100%
Withdrawal	0%	0%	10%	0%	0%	0%
Non-Success	0%	11%	0%	29%	0%	33%
Success	0%	89%	90%	71%	0%	67%
	Fa 2007	Sp 2008	Fa 2008	Sp 2009	Fa 2009	Sp 2010

Chabot Success Rates By Gender and Semester Course: MUSL 2B



	Fa 2007	Sp 2008	Fa 2008	Sp 2009	Fa 2009	Sp 2010
Men						
Success	0%	80%	100%	50%	0%	69%
Non-Success	0%	20%	0%	50%	0%	31%
Withdrawal	0%	0%	0%	0%	0%	0%
Total Percent	0%	100%	100%	100%	0%	100%
Total Enrolled	0	5	3	4	0	13
Women						
Success	0%	100%	80%	100%	0%	60%
Non-Success	0%	0%	0%	0%	0%	40%
Withdrawal	0%	0%	20%	0%	0%	0%
Total Percent	0%	100%	100%	100%	0%	100%
Total Enrolled	0	3	5	3	0	5

Chabot Success Rates By Ethnicity and Semester Course: MUSL 2B



		Fa 2007	Sp 2008	Fa 2008	Sp 2009	Fa 2009	Sp 2010
African Ar							
	Success	0%	50%	0%	0%	0%	0%
	Non-Success	0%	50%	0%	0%	0%	100%
	Withdrawal	0%	0%	0%	0%	0%	0%
	Total Percent	0%	100%	0%	0%	0%	100%
	Total Enrolled	0	2	0	0	0	1
Asian							
	Success	0%	100%	100%	100%	0%	100%
	Non-Success	0%	0%	0%	0%	0%	0%
	Withdrawal	0%	0%	0%	0%	0%	0%
	Total Percent	0%	100%	100%	100%	0%	100%
	Total Enrolled	0	1	1	2	0	2
ilipino		Ţ	•	•	_	•	_
•	Success	0%	100%	100%	0%	0%	50%
	Non-Success	0%	0%	0%	0%	0%	50%
	Withdrawal	0%	0%	0%	0%	0%	0%
	Total Percent	0%	100%	100%	0%	0%	100%
	Total Enrolled	0	2	1	0	0	2
atino	. J.di Elilolod	·	-	•	•	•	_
uille	Success	0%	0%	100%	0%	0%	50%
	Non-Success	0%	0%	0%	100%	0%	50%
	Withdrawal	0%	0%	0%	0%	0%	0%
	Total Percent	0%	0%	100%	100%	0%	100%
	Total Enrolled	0	0	100%	100%	0	8
liddle Ea		U	U	1	1	U	0
iluule La	Success	0%	0%	0%	0%	0%	0%
	Non-Success	0%	0%	0%	0%	0%	0%
	Withdrawal	0%	0%	0%	0%	0%	0%
	Total Percent	0%	0%	0%	0%	0%	0%
	Total Enrolled	0	0	0	0	0	0
lative Am							
	Success	0%	0%	0%	0%	0%	0%
	Non-Success	0%	0%	0%	0%	0%	0%
	Withdrawal	0%	0%	0%	0%	0%	0%
	Total Percent	0%	0%	0%	0%	0%	0%
	Total Enrolled	0	0	0	0	0	0
acific Isla	ander						
	Success	0%	0%	0%	0%	0%	0%
	Non-Success	0%	0%	0%	0%	0%	0%
	Withdrawal	0%	0%	0%	0%	0%	0%
	Total Percent	0%	0%	0%	0%	0%	0%
	Total Enrolled	0	0	0	0	0	0
/hite		•	-	-	-	-	·
	Success	0%	100%	80%	75%	0%	100%
	Non-Success	0%	0%	0%	25%	0%	0%
	Withdrawal	0%	0%	20%	0%	0%	0%
	Total Percent	0%	100%	100%	100%	0%	100%